# ONVIF<sup>™</sup> Security Configuration Service Specification

Version 18.12 December 2018



© 2008-2018 by ONVIF: Open Network Video Interface ForumInc.. All rights reserved.

Recipients of this document may copy, distribute, publish, or display this document so long as this copyright notice, license and disclaimer are retained with all copies of the document. No license is granted to modify this document.

THIS DOCUMENT IS PROVIDED "AS IS," AND THE CORPORATION AND ITS MEMBERS AND THEIR AFFILIATES, MAKE NO REPRESENTATIONS OR WARRANTIES, EXPRESS OR IMPLIED, INCLUDING BUT NOT LIMITED TO, WARRANTIES OF MERCHANTABILITY, FITNESS FOR A PARTICULAR PURPOSE, NON-INFRINGEMENT, OR TITLE; THAT THE CONTENTS OF THIS DOCUMENT ARE SUITABLE FOR ANY PURPOSE; OR THAT THE IMPLEMENTATION OF SUCH CONTENTS WILL NOT INFRINGE ANY PATENTS, COPYRIGHTS, TRADEMARKS OR OTHER RIGHTS.

IN NO EVENT WILL THE CORPORATION OR ITS MEMBERS OR THEIR AFFILIATES BE LIABLE FOR ANY DIRECT, INDIRECT, SPECIAL, INCIDENTAL, PUNITIVE OR CONSEQUENTIAL DAMAGES, ARISING OUT OF OR RELATING TO ANY USE OR DISTRIBUTION OF THIS DOCUMENT, WHETHER OR NOT (1) THE CORPORATION, MEMBERS OR THEIR AFFILIATES HAVE BEEN ADVISED OF THE POSSIBILITY OF SUCH DAMAGES, OR (2) SUCH DAMAGES WERE REASONABLY FORESEEABLE, AND ARISING OUT OF OR RELATING TO ANY USE OR DISTRIBUTION OF THIS DOCUMENT. THE FOREGOING DISCLAIMER AND LIMITATION ON LIABILITY DO NOT APPLY TO, INVALIDATE, OR LIMIT REPRESENTATIONS AND WARRANTIES MADE BY THE MEMBERS AND THEIR RESPECTIVE AFFILIATES TO THE CORPORATION AND OTHER MEMBERS IN CERTAIN WRITTEN POLICIES OF THE CORPORATION.

## CONTENTS

1	Scope		5
2	Norma	ative References	5
3	Terms	s and Definitions	7
	3.1	Definitions	.7
	3.2	Abbreviations	.7
	3.3	Namespace	.8
4	Overv	iew	8
4.1 General Structure			.8
	4.2	Certificate-based Client Authentication	
	4.2.1		
	4.2.2		
	4.2.3	I	
	4.2.4 4.2.5		
	4.2.5		
	4.2.7		
	4.0		
	4.3	IEEE 802.1X1	3
5	Secur	ity Configuration Service	4
	5.1	General Structure	4
	5.2	Keystore1	4
	5.2.1		4
	5.2.2		
	5.2.3		
	5.2.4 5.2.5	0,	
	5.2.5		
	5.3	TLS Server	
	5.3.1		
	5.3.2		
		IEEE 802.1X	
	5.4		
	-	GetAllDot1XConfigurations	
	5.4.3		
	5.4.4		
	5.4.5		
	5.4.6	0	
	5.4.7		
	5.5	Capabilities	
	5.5.1		
	5.5.2 5.5.3		
	5.5.4		
	5.5.5	•	
	5.6	Events	
	5.6.1		
	5.7	Service specific data types	
	5.8	Service specific fault codes	
6			59
_			
7	Desig	n Rationale 7	70

## 1 Scope

This document defines the web service interface for ONVIF security configuration features such as a keystore and a TLS server on an ONVIF device.

Web service usage is outside of the scope of this document. Please refer to the ONVIF core specification.

## 2 Normative References

IEEE 802.1X, Port-Based Network Access Control

<http://standards.ieee.org/getieee802/download/802.1X-2004.pdf>

**ONVIF Core Specification** 

<http://www.onvif.org/specs/core/ONVIF-Core-Specification.pdf>

RFC 2246 The TLS Protocol Version 1.0

<http://www.ietf.org/rfc/rfc2246.txt>

RFC 2898 PKCS#5 Password-based Cryptography Specification v2.0

<http://www.ietf.org/rfc/rfc2898.txt>

RFC 2986 PKCS #10: Certification RequestSyntaxSpecification Version 1.7

<http://www.ietf.org/rfc/rfc2986.txt>

RFC 3279 Algorithms and Identifiers for the Internet X.509 Public Key Infrastructure Certificate and Certificate Revocation List (CRL) Profile

<http://www.ietf.org/rfc/rfc3279.txt>

RFC 3447 Public Key Cryptography Standards #1: RSA Cryptogaphy Specifications Version 2.1

<http://www.ietf.org/rfc/rfc3447.txt>

RFC 4055 Additional Algorithms and Identifiers for RSA Cryptography for use in the Internet X.509 Public Key Infrastructure Certificate and Certificate Revocation List (CRL) Profile

<http://www.ietf.org/rfc/rfc4055.txt>

RFC 4346 The Transport Layer Security (TLS) Protocol Version 1.1

<http://www.ietf.org/rfc/rfc4346.txt>

RFC 5208 Public-Key Cryptography Standards (PKCS) #8: Private-Key Information Syntax Specification v1.2

<http://www.ietf.org/rfc/rfc5208.txt>

RFC 5246 The Transport Layer Security (TLS) Protocol Version 1.2

<http://www.ietf.org/rfc/rfc5246.txt>

RFC 5280 Internet X.509 Public Key Infrastructure Certificate and Certificate Revocation List (CRL) Profile

<http://www.ietf.org/rfc/rfc5280.txt>

RFC 5958 Asymmetric Key Packages

<http://www.ietf.org/rfc/rfc5958.txt>

RFC 5959 Algorithms for Asymmetric Key Package Content Type

<http://www.ietf.org/rfc/rfc5959.txt>

Unified Modeling Language (UML)

<http://www.omg.org/spec/UML>

PKCS#5 Password-based Encryption Standard v1.5, RSA Laboratories, 1993

PKCS#12: Personal Information Exchange Syntax v1.0, RSA Laboratories, 1999

## 3 Terms and Definitions

## 3.1 Definitions

- Alias An alias is a name for an object on the device that is chosen by the client and treated transparently by the device.
- Certificate A certificate as used in this specification binds a public key to a subject entity. The certificate is digitally signed by the certificate issuer (the certification authority) to allow for verifying its authenticity.
- Certification A certification authority is an entity that issues certificates to subject entities.
- Certification A certification path is a sequence of certificates in which the signature of each certificate except for the last certificate can be verified with the subject public key in the next certificate in the sequence.
- Certificate A certificate revocation list is a digitally signed list of IDs of certificates Revocation List A certificate revoked by the issuing CA.
- Digital A digital signature for an object allows to verify the object's authenticity, Signature i.e., to check whether the object has in fact been created by the signer and has not been modified afterwards. A digital signature is based on a key pair, where the private key is used to create the signature and the public key is used for verification of the signature.
- Inner The authentication protocol used after having established a secure connection using the outer authentication protocol. Also called Stage 2.
- Key A key is an input to a cryptographic algorithm. Sufficient randomness of the key is usually a necessary condition for the security of the algorithm. This specification supports RSA key pairs as keys.
- Key Pair A key that consists of a public key and (optionally) a private key.
- Outer The initial authentication protocol used to establish a secure connection between the device and the IEEE 802.1X authentication server. Also called Stage 1.
- Passphrase A secret string that is shared between two or more parties. A passphrase may be used to derive keys.
- RSA key pair A key pair that is accepted as input by the RSA algorithm.
- TLS Server TLS-enabled HTTP Server (HTTPS)

## 3.2 Abbreviations

CA	Certification Authority
CRL	Certificate Revocation List
CSR	Certificate Signing Request (also called Certification Request)
EAP	Extensible Authentication Protocol

IEEE	Institute of Electrical and Electronics Engineers
MAC	Message Authentication Code
MD5	Message Digest Algorithm 5
MSCHAPv2	Microsoft's Challenge Handshake Authentication Protocol version 2
ONVIF	Open Network Video Interface Forum
PEAP	Protected EAP
SHA	Secure Hashing Algorithm
SSL	Secure Socket Layer
TLS	Transport Layer Security
TTLS	Tunneled TLS

## 3.3 Namespace

This document references the following namespaces:

Prefix	Namespace URI
env	http://www.w3.org/2003/05/soap-envelope
tas	http://www.onvif.org/ver10/advancedsecurity/wsdl
ter	http://www.onvif.org/ver10/error
tt	http://www.onvif.org/ver10/schema
xs	http://www.w3.org/2001/XMLSchema

## 4 Overview

## 4.1 General Structure

This specification covers the following security configuration features:

- Keys and certificates management interface (keystore)
- TLS server configuration interface
- IEEE 802.1X

Basic security features such as user authentication based on WS UsernameToken and HTTP Authentication as well as a default access policy are specified in the [ONVIF Core Specification] as part of the device management service.

WSDL for the Security Configuration Service is specified in <a href="http://www.onvif.org/ver10/advancedsecurity/wsdl/security.wsdl">http://www.onvif.org/ver10/advancedsecurity/wsdl/security.wsdl</a>.

All sections in this specification are normative unless explicitly marked as informative.

## 4.2 Certificate-based Client Authentication

## 4.2.1 Overview

A client may be authenticated based on a certification path that it presents to the server, e.g., a TLS client is authenticated by a TLS server.

The certificate-based authentication is performed according to a certification path validation algorithm that enforces a certification path validation policy. A certification path validation policy contains at least one trust anchor (in the form of a certificate) that the device shall assume to be correct. Furthermore, a certification path validation policy contains sources of revocation information to be considered when determining whether a certificate in question has been revoked. This specification uses CRLs as sources of revocation information, while future versions may include additional sources.

A certificate revocation list (CRL) contains certificates that have been revoked by the issuing CA. Therefore, the private key corresponding to the public key in a revoked certificate shall be considered compromised.

## 4.2.2 Certification path validation

This section defines an algorithm to validate a certification path that is, e.g., supplied by an ONVIF client to an ONVIF device.

Algorithm input:

- 1. Certification path c<sub>1</sub>,...,c<sub>m</sub>
- 2. Current date and time
- 3. Certification path validation policy

Algorithm output:

• *valid* if the certification path is considered valid, *invalid* otherwise.

Algorithm steps:

- 1. Construct all prospective certification paths c<sub>1</sub>,...,c<sub>n</sub> from the input certification path c<sub>1</sub>,...,c<sub>m</sub> as specified in Sect. 4.2.3. If no prospective certification path can be constructed from the input certification path, return *invalid*.
- 2. For all prospective certification paths c1,...,cn
  - a. Determine whether c<sub>1</sub>,...,c<sub>n</sub> is valid by applying the algorithm defined in Sect. 4.2.4 with inputs
    - Prospective certification path c1,...,cn
    - Current date and time
    - Certification path validation policy
  - b. If  $c_1,...,c_n$  is valid, output valid.
- 3. Output invalid.

A device that supports certification path validation as defined in this specification shall implement this algorithm.

## 4.2.3 Construct Prospective Certification Paths

This section defines an algorithm to construct prospective certification paths from an input certification path as indicated by the certification path validation policy.

Algorithm input:

- 1. Certification path c<sub>1</sub>,...,c<sub>m</sub>
- 2. Certification path validation policy

Algorithm output:

- 1. Prospective certification paths c1,...,cn if at least one prospective certification path exists.
- 2. NULL if no prospective certification path exists.

Algorithm steps:

- For all i in {1,...,m} such that c<sub>i</sub> is considered a trust anchor according to the certification path validation policy, add c<sub>1</sub>,...,c<sub>i</sub> to the set of prospective certification paths.
- 2. Determine all certification path extensions cm+1,...,cn such that
  - for all  $c_i$  with i in {m+1,...n-1}, the issuer of  $c_i$  is the subject of  $c_{i+1}$
  - cn is considered a trust anchor according to the certification path validation policy
- 3. Add all extended certification paths c1,..., cm, cm+1,..., cn to the set of prospective certification paths.
- 4. Return the set of prospective certification paths.

## 4.2.4 Validate Prospective Certification Path

This section defines an algorithm to validate a prospective certification path.

Algorithm input:

- 1. Prospective certification path c1,...,cn
- 2. Current date and time t
- 3. Certification path validation policy

Algorithm output:

• *True* if certification path is considered valid under the certification path validation policy, *false* otherwise.

Algorithm steps:

- 1. Execute the algorithm specified in [RFC 5280], Sect. 6.1, with inputs
  - a. Prospective certification path cn,...,c1
  - b. Current date and time t
  - c. User-initial-policy-set as defined in the certification path validation policy
  - d. Initial-policy-mapping-inhibit as defined in the certification path validation policy
  - e. Initial-explicit-policy as defined in the certification path validation policy
  - f. Initial-any-policy-inhibit as defined in the certification path validation policy
  - g. Initial-permitted-subtrees as defined in the certification path validation policy
  - h. Initial-excluded-subtrees as defined in the certification path validation policy
- 2. If the output of step (1) contains a success indication, return *true*. Otherwise, return *false*.

For determining the revocation status of a given certificate *cert* (Step (3) in [RFC 5280, Sect. 6.1.3]) in Step (1), the device shall use the algorithm defined in Sect. 4.2.5 with inputs

- a. Certificate := *cert*
- b. Certification path validation policy

In order to determine whether an X.509 version 1 or version 2 certificate is a CA certificate as required in [RFC 5280], Sect. 6.1.4, step (k), the device shall use the source specified in the cA-information-source-for-v1-and-v2 information of the certification path validation policy.

## 4.2.5 Determine Certificate Revocation Status

Algorithm input:

- 1. Certificate cert
- 2. Certification path validation policy

Algorithm output:

- REVOKED if certificate is considered revoked.
- UNREVOKED if certificate is considered to have been released from hold.
- UNDERTERMINED if the certificate is considered neither revoked nor released from hold.

Algorithm steps:

- 1. For all CRLs / that shall be considered according to the certification path validation policy, execute the CRL validation algorithm defined in [RFC 5280], Sect. 6.3 with inputs
  - a. Certificate := the certificate cert
  - b. *use-deltas* as defined in the certification path validation policy
- 2. For all other sources of revocation information to be considered according to the certification path validation policy, determine the revocation status of the certificate *cert* based on the certification path validation policy.
- 3. Combine the outputs of steps (1) and (2) as specified by the certification path validation policy and output the result.

## 4.2.6 Certification Path Validation Policy

## 4.2.6.1 Certification Path Validation Algorithm Parameters

By default, a device shall use the values defined in Table 1 for the algorithm parameters defined in [RFC 5280, Sect. 6.1.1] for the certification path validation algorithm defined in Sect. 4.2.4.

Parameter	Default Value	Default Value Semantics	
User-initial-policy-set	Any-policy	The device is not concerned about certificate policy.	
Initial-policy- mapping-inhibit	0	Policy mapping is not inhibited.	
Initial-explicit-policy	0	The prospective certification path does not have to be valid for at least one certificate policy in the user-initial-	

Table 1: Default parameter values for the certification path validation algorithm

		policy-set	
Initial-any-policy- inhibit	0	The any-policy identifier, if asserted in a certificate, does not have to be ignored	
Initial-permitted- subtrees	(not specified)	No restrictions on the subtree within which all subject names in every certificate in the prospective certification path must fall.	
Initial-excluded- subtrees	(not specified)	No restrictions on the subtree within which no subject names in any certificate in the prospective certification path may fall.	
cA-information- source-for-v1-and-v2	None	The device shall consider X.509 version 1 and version 2 certificates as non-CA certificates.	

## 4.2.6.2 Revocation Status Checking

By default, a device shall use the parameter values defined in Table 2 for the parameters defined in [RFC 5280, Sect. 6.1.1] for the CRL-based certificate revocation status checking algorithm defined in Sect. 4.2.5.

Parameter	Default Value	Default Value Semantics
Use-deltas	False	Delta CRLs, if available, are applied to CRLs.
Relevant-reason-codes	All- reasons	The device considers a certificate revoked if it has been revoked for any reason defined in [RFC 5280].

Table 2: Default parameter values for the revocation status checking algorithm

By default, a device shall consider all trusted sources of revocation information that it has access to when determining the revocation status of a certificate. The device shall consider the certificate in question revoked if and only if at least one such source indicates that the certificate in question is revoked. If one such source is unavailable, the device shall behave as if this source had provided the reply UNDETERMINED.

A device shall consider at least the CRLs that are present in the keystore of the device.

By default, certificates that are considered revoked shall not be included in prospective certification paths.

## 4.2.6.3 Trust Anchors

The trust anchors assigned to the certification path validation policy shall be used as trust anchor input to the certification path validation algorithm specified in Sect. 4.2.4.

## 4.2.6.4 Certificate Repository for constructing Certification Paths

By default, the certification path validation algorithm specified in Sect. 4.2.2 shall consider all certificates in the keystore on the device when constructing prospective certification paths.

## 4.2.6.5 Specific certification path validation parameters

Table 3 defines additional certification path validation parameters.

Parameter	Default Value	Default Value Semantics
RequireTLSWWWClientAuthExtendedKeyUsage	False	If true, a TLS server shall only allow TLS clients to connect that present a client certificate containing the Require WWW client auth extended key usage extension as specified in RFC 5280, Sect. 4.2.1.12.

## Table 3: Specific certification path validation parameters

## 4.2.7 Validate CRLs

By default, the device shall use the following algorithm to obtain and validate the certification path for a CRL issuer in Step (f) of the CRL processing algorithm defined in [RFC 5280, Sect. 6.3.3].

Algorithm input:

- 1. CRL /
- 2. Certification path validation policy

Algorithm output: valid if the CRL is considered valid, invalid otherwise

Algorithm steps:

- 1. Let c<sub>1</sub>,...,c<sub>m</sub> denote the certificates in the certificate repository for constructing certification paths as defined by the certification path validation policy that contain the issuer of *I* as subject.
- 2. For each certificate ci
  - a. Execute the certification path validation algorithm defined in Sect. 4.2.2 with input
    - The certification path with c<sub>i</sub> as the only certificate in the path
    - Current time and date
    - Certification path validation policy
  - b. If c<sub>i</sub> is valid, verify the signature of the CRL with the subject public key in c<sub>i</sub>.
  - c. If the signature verification was successful, return *valid*.
- 3. Return invalid.

## 4.3 IEEE 802.1X

IEEE 802.1X is an IEEE standard for port based network access control for the purpose of providing authentication and authorization of the devices attached to LAN ports. It allows access to the LAN port to devices that are configured for access, and prevents access to the LAN port to devices that are not correctly configured.

This specification recommends the adoption of IEEE 802.1X for port based authentication for wireless networks.

This specification defines a set of commands to configure and manage a device's IEEE 802.1X configurations, both for wireless and hardwired network interfaces. It assumes that

IEEE 802.1X configuration and reconfiguration is performed outside of the IEEE 802.1X-secured network.

Many schema elements in this specification include Dot1X as shorthand for IEEE 802.1X. This convention increases the readability of source code generated from the WSDL.

## 5 Security Configuration Service

#### 5.1 General Structure

This section covers the security features

- Keystore
- TLS server
- IEEE 802.1X

The design and data model of the ONVIF Security Configuration Service is reflected in Figure 1.

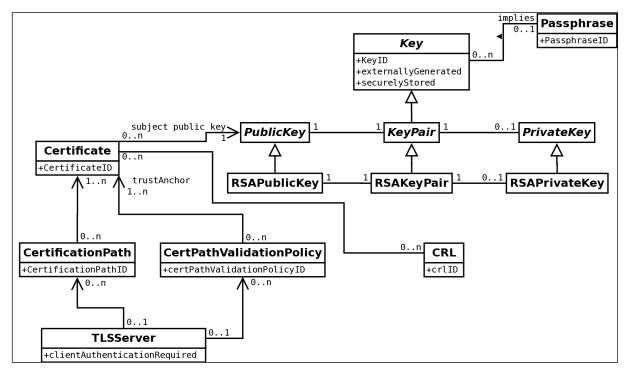


Figure 1 ONVIF Security Configuration Service [UML] Class Diagram

## 5.2 Keystore

#### 5.2.1 Elements of the Keystore

The keystore security feature handles the storage and management of passphrases, keys, and certificates on an ONVIF device.

The keystore specified in this document supports passphrases, keys, key pairs, which are a particular type of key, RSA key pairs, which are a particular type of key pairs, certificates, certification paths, certificate revocation lists, and certification path validation policies.

The boolean attribute *externallyGenerated* of a key shall be true if and only if the key was generated outside the device.

The boolean attribute *securelyStored* of a key shall be true if and only if the key is stored in a specially protected hardware component (e.g., a trusted platform module) inside the device.

## 5.2.2 Unique Identifiers

An ID is used to uniquely identify objects of a particular type in the keystore on a device, i.e., no two objects of the same type shall have the same ID at any time.

Passphrases in the keystore shall be uniquely identified by passphrase IDs, keys shall be uniquely identified by key IDs, certificates shall be uniquely identified by certificate IDs, certification paths in the keystore shall be uniquely identified by certification path IDs, certificate revocation lists shall be uniquely identified by certificate revocation list IDs, certification path validation policies shall be uniquely identified by certification path validation policy IDs, and IEEE 802.1X configurations shall be uniquely identified by IEEE 802.1X configuration IDs.

It shall be noted that while IDs within a specific type shall be unique, no requirement exists for the uniqueness of IDs across different types. For example, there may be a key and a certificate in the keystore that share the same ID.

Devices may assign the ID of a deleted identified object to another, subsequently generated object. However, devices should avoid re-using IDs as long as possible to avoid race conditions on the client side.

A client may supply an alias for passphrases, keys, certificates, certification paths, certificate revocation lists, certification path validation policies and IEEE 802.1X configurations upon creation, e.g., to facilitate recognizing the created object at a later time. The device shall treat such aliases as unstructured data.

## 5.2.3 Uniqueness of Objects in the Keystore

A device shall allow multiple copies of the same passphrase to be present in the keystore under different IDs simultaneously.

A device shall allow multiple copies of the same certificate and multiple copies of the same certification path to be present in the keystore under different IDs, respectively.

A device shall allow multiple copies of the same certificate revocation list to be present in the keystore under different IDs, respectively.

A device shall allow multiple copies of the same certification path validation policy to be present in the keystore under different IDs, respectively.

A device shall allow multiple copies of the same IEEE 802.1X configuration to be present in the keystore under different IDs simultaneously.

A device shall not allow multiple copies of the same key to be present in the keystore simultaneously.

## 5.2.4 Referential Integrity

The keystore design relies on associations between

- Keys, especially key pairs, and certificates
- Public keys and private keys in key pairs
- Certificates and certification paths
- Keys and security features
- Certification paths and IEEE 802.1X configurations
- Passphrases and IEEE 802.1X configurations
- IEEE 802.1X configurations and security features
- Certificates and security features

- Certification path validation policies and certificates
- Certificate revocation lists and certificates
- Certification path validation policies and security features

A device shall enforce the following referential integrity rules for delete operations:

- A key shall not be deleted if it is referenced by a certificate or a security feature.
- A certificate shall not be deleted if it is referenced by a certification path, a certificate revocation list, a certification path validation policy, or a security feature.
- A certification path shall not be deleted if it is referenced by an IEEE 802.1X configuration or a security feature.
- A passphrase shall not be deleted if it is referenced by an IEEE 802.1X configuration.
- A certification path validation policy shall not be deleted if it is referenced by a security feature.
- An IEEE 802.1X configuration shall not be deleted if it is referenced by a security feature.

This integrity rule may be enforced by the following mechanism. Reference counters are maintained for keys, certificates, certification paths, passphrases, and IEEE 802.1X configurations. Each time a reference to an object of these types is added, e.g., by associating a certificate to a key pair or assigning a key pair or certificate to a security feature, the reference counter of the object is incremented. Conversely, if a reference to an object is deleted, the reference counter of the referenced object is decremented. Deleting a key, certificate, or certification path is only permitted if the corresponding reference counter is equal to zero.

A device shall enforce the following referential integrity rules for update operations:

- A key shall not be updated if it is referenced by a certificate or a security feature. However, a private key may be added to an existing key pair if the private key matches the public key in the key pair. If a private key is about to be added to a key pair that already contains the private key to be added, the adding operation shall have no effect.
- A certificate shall not be updated if it is referenced by a certification path, a certificate revocation list, a certification path validation policy, or a security feature.
- A certification path validation policy shall not be updated if it is referenced by a security feature.

This specification omits APIs for modifying keys or certificates. If a key or certificate is to be updated, it has to be deleted and newly generated with the updated information. If other API exists that allows for modification of keys or certificates, special care shall be taken in order not to break the referential integrity rule.

A device shall enforce the following invariants:

- The private key and the public key in an asymmetric key pair in the keystore shall always match, i.e., the asymmetric operation under the public key is the inverse of the corresponding operation under the private key.
- The public key in a certificate in the keystore and the public key in an associated key pair in the keystore shall always be equal for all associated key pairs.

## 5.2.5 Key Status

A key in the keystore is always in exactly one of the following states:

- *ok* (The key is ready to be used)
- generating (The key is being generated and not yet ready for use)
- *corrupt* (The key is corrupt and shall not be used, e.g., because it was not properly generated or a hardware fault corrupted a key that was ready to be used)

## **5.2.6 Keystore Operations**

## 5.2.6.1 Passphrase Management

## 5.2.6.1.1 UploadPassphrase

This operation uploads a passphrase to the keystore of the device.

Passphrases are uniquely identified using passphrase IDs. The device shall generate a new passphrase ID for the uploaded passphrase.

If the command was successful, the device shall return the ID of the uploaded passphrase.

If the device does not have enough storage capacity for storing the passphrase to be uploaded, the device shall produce a maximum number of passphrases reached fault and shall not upload the supplied passphrase.

If the device cannot process the passphrase to be uploaded, the device shall produce a BadPassphrase fault and shall not upload a passphrase.

REQUEST:

- **Passphrase [xs:string]** The passphrase to upload.
- **PassphraseAlias optional [xs:string]** The alias for the passphrase to upload.

**RESPONSE:** 

• **PassphraseID** - [tas:PassphraseID] The PassphraseID of the uploaded passphrase.

#### FAULTS:

- **env:Receiver ter:Action ter:MaximumNumberOfPassphrasesReached** The device does not have enough storage space to store the passphrase to be uploaded.
- **env:Sender ter:InvalidArgVal ter:BadPassphrase** The provided passphrase cannot be processed by the device.

ACCESS CLASS:

WRITE\_SYSTEM

## 5.2.6.1.2 GetAllPassphrases

This operation returns information about all passphrases that are stored in the keystore of the device.

This operation may be used, e.g., if a client lost track of which passphrases are present on the device.

If no passphrase is stored on the device, the device shall return an empty list.

REQUEST:

This message is empty.

**RESPONSE:** 

• **PassphraseAttribute - optional, unbounded [tas:PassphraseAttribute]** List of passphrase attributes. Each attribute contains information about a passphrase in the keystore.

FAULTS:

None

ACCESS CLASS:

#### READ\_SYSTEM\_SECRET

#### 5.2.6.1.3 DeletePassphrase

This operation deletes a passphrase from the keystore of the device.

Passphrases are uniquely identified using passphrase IDs. If no passphrase is stored under the requested passphrase ID in the keystore, a device shall produce an invalid passphrase ID fault. If there is a passphrase under the requested passphrase ID stored in the keystore and the passphrase could not be deleted, a device shall produce a passphrase deletion failed fault.

After a passphrase is successfully deleted, the device may assign its former ID to other passphrases.

REQUEST:

• PassphraseID - [tas:PassphraseID]

The ID of the passphrase that is to be deleted from the keystore.

**RESPONSE**:

This message is empty.

## FAULTS:

- **env:Receiver ter:Action ter:PassphraseDeletionFailed** Deleting the passphrase with the requested PassphraseID failed.
- **env:Sender ter:InvalidArgVal ter:PassphraseID** No passphrase is stored under the requested PassphraseID.

ACCESS CLASS:

## UNRECOVERABLE

## 5.2.6.2 Key Management

## 5.2.6.2.1 CreateRSAKeyPair

This operation triggers the asynchronous generation of an RSA key pair of a particular keylength (specified as the number of bits) as specified in [RFC 3447], with a suitable key generation mechanism on the device. Keys, especially RSA key pairs, are uniquely identified using key IDs.

If the device does not have enough storage capacity for storing the key pair to be created, the maximum number of keys reached fault shall be produced and no key pair shall be generated. Otherwise, the operation generates a keyID for the new key and associates the *generating* status to it. Immediately after key generation has started, the device shall return the keyID to the client and continue to generate the key pair. The client may query the device with the GetKeyStatus operation (see Sect. 5.2.6.2.3) whether the generation has finished. The client may also subscribe to Key Status events (see Sect. 5.6.1) to be notified about key status changes.

The device also returns a best-effort estimate of how much time it requires to create the key pair.<sup>1</sup> A client may use this information as an indication how long to wait before querying the device whether key generation is completed.

After the key has been successfully created, the device shall assign it the *ok* status. If the key generation fails, the device shall assign the key the *corrupt* status.

REQUEST:

- KeyLength [xs:nonNegativeInteger] The length of the key to be created.
- Alias optional [xs:string] The client-defined alias of the key.

## **RESPONSE**:

- KeyID [tas:KeyID] The key ID of the key pair being generated.
- EstimatedCreationTime [xs:duration] Best-effort estimation of how long the key generation will take.

## FAULTS:

- **env:Receiver ter:Action ter:MaximumNumberOfKeysReached** The keystore does not have enough storage space to store the key pair that has to be generated.
- **env:Sender ter:InvalidArgVal ter:KeyLength** The specified key length is not supported by the device.

ACCESS CLASS:

## WRITE\_SYSTEM

<sup>&</sup>lt;sup>1</sup>Implementors may estimate the key generation time for a fixed key length as the average elapsed time of a number of key generation operations for this key length.

## 5.2.6.2.2 UploadKeyPairInPKCS8

This operation uploads a key pair in a PKCS#8 data structure as specified in [RFC 5958, RFC 5959].

If an encryption passphrase ID is supplied in the request, the device shall assume that the KeyPair parameter contains an EncryptedPrivateKeyInfo ASN.1 structure that is encrypted under the passphrase in the keystore that corresponds to the supplied ID, where the EncryptedPrivateKeyInfo structure contains both the private key and the corresponding public key. If no encryption passphrase ID is supplied, the device shall assume that the KeyPair parameter contains a OneAsymmetricKey ASN.1 structure which contains both the private key and the corresponding public key. If a passphrase is supplied, the device shall ignore an eventually supplied passphrase ID and assume that the KeyPair parameter contains an EncryptedPrivateKeyInfo ASN.1 structure that is encrypted under the supplied passphrase, where the EncryptedPrivateKeyInfo Structure contains both the private key and the corresponding public key.

If the supplied key pair cannot be processed by the device, the device shall produce an UnsupportedPublicKeyAlgorithm fault and shall not store the uploaded key pair in the keystore.

Key pairs are uniquely identified using key IDs. If a key pair exists in the keystore with the public key equal to the public key in the request and this key pair does not contain a private key, the device shall add the supplied private key to the existing key pair and return the ID of this key pair.

If a key pair exists in the keystore with the public key equal to the public key in the request and this key pair contains a private key, the device shall leave the key pair unchanged and return the ID of this key pair.

If the existing key pair does not have status *ok*, the device shall produce an InvalidKeyStatus fault and shall not modify the existing key pair.

If no key pair exists in the keystore with the public key equal to the public key in the request, the device shall generate a new key pair with the supplied private key and the supplied public key, status *ok* and the externally generated attribute set to *true*. Furthermore, the device shall return the ID of this key pair.

If a new key pair is created, the device shall assign the supplied alias to it. Otherwise, the device shall ignore an eventually supplied alias.

If decryption of the EncryptedPrivateKeyInfo failed, the device shall produce a DecryptionFailed fault and shall not store the uploaded key pair in the keystore.

If the device does not have enough storage capacity for storing the key pair that eventually has to be created, the device shall generate a maximum number of keys reached fault. Furthermore the device shall not generate a key pair.

If no passphrase exists under the ID specified by EncryptionPassphraseID, the device shall produce an invalid passphrase ID fault and shall not store the uploaded key pair in the keystore.

If the supplied PKCS#8 data structure cannot be processed by the device, the device shall produce a BadPKCS8File fault and shall not store the uploaded key pair in the keystore.

If the public key in the uploaded key pair does not match the uploaded private key, the device shall produce a PublicPrivateKeyMismatch fault and shall not store the uploaded key pair in the keystore.

If the command was successful, the device shall return the ID of the key pair in the keystore that contains the supplied public and private key.

## **REQUEST**:

- KeyPair [tas:Base64DERencodedASN1Value] The key pair to be uploaded in a PKCS#8 data structure.
- Alias optional [xs:string] The client-defined alias of the key pair.
- EncryptionPassphraseID optional [tas:PassphraseID] The ID of the passphrase to use for decrypting the uploaded key pair.
- EncryptionPassphrase optional [xs:string] The passphrase to use for decrypting the uploaded key pair.

## **RESPONSE**:

• KeyID - [tas:KeyID] The key ID of the uploaded key pair.

FAULTS:

- **env:Receiver ter:Action ter:MaximumNumberOfKeysReached** The device does not have enough storage space to store the key pair to be uploaded.
- env:Sender ter:InvalidArgVal ter:PassphraseID No passphrase is stored under the requested PassphraseID.
- env:Sender ter:InvalidArgVal ter:DecryptionFailed The given date could not be decrypted.
- **env:Sender ter:InvalidArgVal ter:UnsupportedPublicKeyAlgorithm** The public key algorithm of the supplied key pair is not supported by the device.
- **env:Sender ter:InvalidArgVal ter:InvalidKeyStatus** The key with the requested KeyID has an inappropriate status.
- **env:Sender ter:InvalidArgVal ter:BadPKCS8File** The PKCS#8 data structure cannot be processed by the device.
- **env:Sender ter:InvalidArgVal ter:PublicPrivateKeyMismatch** The supplied private key does not match the supplied public key.

ACCESS CLASS:

## WRITE\_SYSTEM

## 5.2.6.2.3 GetKeyStatus

This operation returns the status of a key as defined in Sect. 5.2.5.

Keys are uniquely identified using key IDs. If no key is stored under the requested key ID in the keystore, an InvalidKeyID fault is produced. Otherwise, the status of the key is returned.

REQUEST:

• **KeyID - [tas:KeyID]** The ID of the key for which to return the status.

**RESPONSE**:

• **KeyStatus - [xs:string]** Status of the requested key. The value should be one of the values in the tas:KeyStatus enumeration.

FAULTS:

• **env:Sender - ter:InvalidArgVal - ter:KeyID** No key is stored under the requested KeyID.

ACCESS CLASS:

## READ\_SYSTEM\_SECRET

## 5.2.6.2.4 GetPrivateKeyStatus (deprecated)

This operation returns whether a key pair contains a private key.

Keys are uniquely identified using key IDs. If no key is stored under the requested key ID in the keystore, an invalid key ID fault shall be produced. If a key is stored under the requested key ID in the keystore, but this key is not a key pair, an invalid key type fault shall be produced.

Otherwise, this operation returns *true* if the key pair identified by the key ID contains a private key, and *false* otherwise.

This command is deprecated. Use GetAllKeys (see Sect. 5.2.6.2.5) instead.

REQUEST:

• **KeyID - [tas:KeyID]** The ID of the key pair for which to return whether it contains a private key.

RESPONSE:

• hasPrivateKey - [xs:boolean] True if and only if the key pair contains a private key.

FAULTS:

- ter:Sender ter:InvalidArgVal ter:KeyID No key is stored under the requested KeyID.
- **ter:Sender ter:InvalidArgVal ter:InvalidKeyType** The key stored in the keystore under the requested KeyID is of an invalid type.

ACCESS CLASS:

## **READ\_SYSTEM\_SECRET**

## 5.2.6.2.5 GetAllKeys

This operation returns information about all keys that are stored in the device's keystore.

This operation may be used, e.g., if a client lost track of which keys are present on the device.

If no key is stored on the device, an empty list is returned.

REQUEST:

This message is empty.

**RESPONSE:** 

## • KeyAttribute - optional, unbounded [tas:KeyAttribute]

List of key attributes. Each attribute contains information about a key in the keystore.

FAULTS:

None

ACCESS CLASS:

## **READ\_SYSTEM\_SECRET**

#### 5.2.6.2.6 DeleteKey

This operation deletes a key from the device's keystore.

Keys are uniquely identified using key IDs. If no key is stored under the requested key ID in the keystore, a device shall produce an InvalidArgVal fault. If a reference exists for the specified key, a device shall produce the corresponding fault and shall not delete the key. If there is a key under the requested key ID stored in the keystore and the key could not be deleted, a device shall produce a KeyDeletion fault. If the key has the status *generating*, a device shall abort the generation of the key and delete from the keystore all data generated for this key.

After a key is successfully deleted, the device may assign its former ID to other keys.

REQUEST:

## • KeyID - [tas:KeyID]

The ID of the key that is to be deleted from the keystore.

#### **RESPONSE:**

This message is empty.

FAULTS:

- ter:Receiver ter:Action ter:KeyDeletionFailed Deleting the key with the requested KeyID failed.
- ter:Sender ter:InvalidArgVal ter:KeyID No key is stored under the requested KeyID.
- **ter:Sender ter:InvalidArgVal ter:ReferenceExists** A reference exists for the object that is to be deleted.

## ACCESS CLASS:

## UNRECOVERABLE

## 5.2.6.3 Certificate Management

#### 5.2.6.3.1 CreatePKCS10CSR

This operation generates a DER-encoded PKCS#10 v1.7 certification request (sometimes also called certificate signing request or CSR) as specified in [RFC 2986] for a public key on the device.

The key pair that contains the public key for which a certification request shall be produced is specified by its key ID. If no key is stored under the requested KeyID or the key specified by the requested KeyID is not an asymmetric key pair, an invalid key ID fault shall be produced and no CSR shall be generated.

The subject parameter describes the entity that the public key belongs to. Additional attributes can be included in the attribute parameter.

Distinguished name attribute values shall be supplied either in UTF-8 or in hexadecimal form as specified in RFC 4514.

If the distinguished name attribute value is supplied in hexadecimal form, the device shall encode the attribute in the format given in the hexadecimal format.

If the distinguished name attribute value is supplied in UTF-8 and the attribute value has a uniquely defined encoding (e.g., CountryName is defined as PrintableString), the device shall encode the attribute as the defined encoding. Otherwise, the device shall encode the attribute value as UTF-8.

The signature algorithm parameter determines which signature algorithm shall be used for signing the certification request with the public key specified by the key ID parameter. If the specified signature algorithm is not supported by the device. an UnsupportedSignatureAlgorithm fault shall be produced and no CSR shall be generated. If the public key identified by the requested Key ID is an invalid input to the specified signature algorithm, a KeySignatureAlgorithmMismatch fault shall be produced and no CSR shall be generated. If the specified subject is invalid or incomplete, a Subject invalid fault shall be produced and no CSR shall be created. If an attribute is invalid or incomplete, an Attribute invalid fault shall be produced and no CSR shall be generated.

If the key pair does not have status *ok*, a device shall produce an InvalidKeyStatus fault and no CSR shall be generated.

## **REQUEST:**

- Subject [tas:DistinguishedName] The subject to be included in the CSR.
- KeyID [tas:KeyID] The ID of the key for which the CSR shall be created.
- **CSRAttribute optional, unbounded [tas:CSRAttribute]** List of CSR attributes. Each attribute contains an attribute to be included in the CSR.
- **SignatureAlgorithm [tas:AlgorithmIdentifier]** The signature algorithm to be used to sign the CSR.

## RESPONSE:

• **PKCS10CSR** - [tas:Base64DERencodedASN1Value] The DER encoded PKCS#10 certification request.

## FAULTS:

- **ter:Receiver ter:Action CSRCreationFailed** The generation of the PKCS#10 certification request failed.
- ter:Sender ter:InvalidArgVal ter:KeyID No key is stored under the requested KeyID.
- ter:Sender ter:InvalidArgVal ter:UnsupportedSignatureAlgorithm The specified signature algorithm is not supported by the device.
- ter:Sender ter:InvalidArgVal ter:KeySignatureAlgorithmMismatch The specified public key is an invalid input to the specified signature algorithm.
- ter:Sender ter:InvalidArgVal ter:InvalidKeyStatus The key with the requested KeyID has an inappropriate status.
- ter:Sender ter:InvalidArgVal ter:InvalidSubject The specified subject is invalid or incomplete.
- ter:Sender ter:InvalidArgVal ter:InvalidAttribute The specified attribute is invalid or incomplete.

ACCESS CLASS:

## **READ\_SYSTEM**

## 5.2.6.3.2 CreateSelfSignedCertificate

This operation generates for a public key on the device a self-signed X.509 certificate that complies to [RFC 5280].

The X509Version parameter specifies the version of X.509 that the generated certificate shall comply to. A device that supports this command shall support the generation of X.509v3 certificates as specified in [RFC 5280] and may additionally be able to handle other X.509 certificate formats as indicated by the X.509Versions capability. If no X509Version is specified in the request, the device shall produce an X.509v3 certificate.

The key pair that contains the public key for which a self-signed certificate shall be produced is specified by its key pair ID. The subject parameter describes the entity that the public key belongs to.

If the key pair does not have status *ok*, a device shall produce an InvalidKeyStatus fault and no certificate shall be generated.

If the specified subject is invalid or incomplete, a Subject invalid fault shall be produced and no certificate shall be created.

The notValidBefore parameter specifies at which point in time the validity period of the generated certificate shall begin. If this parameter is not specified in the request, the device shall use its current time or a time before its current time as starting point of the validity period. The notValidAfter parameter specifies at which point in time the validity period of the generated certificate shall end. If this parameter is not specified in the request, the device shall assign the GeneralizedTime value of 99991231235959Z as specified in [RFC 5280] to the notValidAfter parameter. If the notValidBefore parameter is invalid, an invalid DateTime fault shall be produced and no certificate shall be generated. If the notValidAfter parameter is invalid, an invalid DateTime fault shall be produced and no certificate shall be generated.

The signature algorithm parameter determines which signature algorithm shall be used for signing the certification request with the public key specified by the key ID parameter.

The Extensions parameter specifies potential X509v3 extensions that shall be contained in the certificate. A device that supports this command shall support the extensions that are defined in [RFC5280, Sect. 4.2] as mandatory for CAs that issue self-signed certificates.

Distinguished name attribute values shall be supplied either in UTF-8 or in hexadecimal form as specified in RFC 4514.

If the distinguished name attribute value is supplied in hexadecimal form, the device shall encode the attribute in the format given in the hexadecimal format.

If the distinguished name attribute value is supplied in UTF-8 and the attribute value has a uniquely defined encoding (e.g., CountryName is defined as PrintableString), the device shall encode the attribute as the defined encoding. Otherwise, the device shall encode the attribute value as UTF-8.

[RFC 5280, Sect. 4.1.2.2] mandates that the certificate serial numbers be unique for each certificate issued by a given issuer (a CA). Since the subject is equal to the issuer in a self-signed certificate, the serial number shall be unique for each self-signed certificate that the device issues for a given subject.

The generated certificate shall not contain a unique identifier as specified in [RFC 5280], Sect. 4.1.2.8. The device shall not mark the generated certificate as trusted.

Certificates are uniquely identified using certificate IDs. If the command was successful, the device generates a new ID for the generated certificate and returns this ID.

If the device does not have enough storage capacity for storing the certificate to be created, the maximum number of certificates reached fault shall be produced and no certificate shall be generated.

REQUEST:

- X509Version optional [xs:positiveInteger] The X.509 version that the generated certificate shall comply to.
- **Subject [tas:DistinguishedName]** Distinguished name of the entity that the certificate shall belong to.
- **KeyID** [tas:KeyID] The ID of the key for which the certificate shall be created.
- Alias optional [xs:string] The client-defined alias of the certificate to be created.
- notValidBefore optional [xs:dateTime] The X.509 not valid before information to be included in the certificate. Defaults to a time equal to or before the device's current time.

- notValidAfter optional [xs:dateTime] The X.509 not valid after information to be included in the certificate. Defaults to the time 99991231235959Z as specified in RFC 5280.
- **SignatureAlgorithm [tas:AlgorithmIdentifier]** The signature algorithm to be used for signing the certificate.
- Extension optional, unbounded [tas:X509v3Extension] List of X.509v3 extensions to be included in the certificate.

#### **RESPONSE:**

• **CertificateID** - [tas:CertificateID] The ID of the generated certificate.

#### FAULTS:

- ter:Receiver ter:Action ter:CertificateCreationFailed The generation of the self-signed certificate failed.
- ter:Receiver ter:Action ter:MaximumNumberOfCertificatesReached The device does not have enough storage space to store the certificate to be created.
- ter:Sender ter:InvalidArgVal ter:UnsupportedX509Version The specified X.509 version is not supported by the device.
- ter:Sender ter:InvalidArgVal ter:KeyID No key is stored under the requested KeyID.
- ter:Sender ter:InvalidArgVal ter:UnsupportedSignatureAlgorithm The specified signature algorithm is not supported by the device.
- ter:Sender ter:InvalidArgVal ter:KeySignatureAlgorithmMismatch The specified public key is an invalid input to the specified signature algorithm.
- ter:Sender ter:InvalidArgVal ter:X509VersionExtensionsMismatch The request contains extensions which are not supported by the X509Version in the request.
- ter:Sender ter:InvalidArgVal ter:InvalidKeyStatus The key with the requested KeyID has an inappropriate status.
- ter:Sender ter:InvalidArgVal ter:InvalidSubject The specified subject is invalid or incomplete.
- ter:Sender ter:InvalidArgVal ter:InvalidDateTime A specified date Time is invalid.

ACCESS CLASS:

#### WRITE\_SYSTEM

## 5.2.6.3.3 UploadCertificate

This operation uploads an X.509 certificate as specified by [RFC 5280]in DER encoding and the public key in the certificate to a device's keystore. A device that supports this command shall be able to handle X.509v3 certificates as specified in [RFC 5280] and may additionally be able to handle other X.509 certificate formats as indicated by the X.509Versions capability.

Certificates are uniquely identified using certificate IDs, and key pairs are uniquely identified using key IDs. The device shall generate a new certificate ID for the uploaded certificate.

Certain certificate usages, e.g. TLS server authentication, require the private key that corresponds to the public key in the certificate to be present in the keystore. In such cases, the client may indicate that it expects the device to produce a fault if the matching private key for the uploaded certificate is not present in the keystore by setting the PrivateKeyRequired argument in the upload request to *true*.

The uploaded certificate has to be linked to a key pair in the keystore.

If no private key is required for the public key in the certificate and a key pair exists in the keystore with a public key equal to the public key in the certificate, the uploaded certificate is linked to the key pair identified by the supplied key ID by adding a reference from the certificate to the key pair.

If no private key is required for the public key in the certificate and no key pair exists with the public key equal to the public key in the certificate, a new key pair with status *ok* is created with the public key from the certificate, and this key pair is linked to the uploaded certificate by adding a reference from the certificate to the key pair.

If a private key is required for the public key in the certificate, and a key pair exists in the keystore with a private key that matches the public key in the certificate, the uploaded certificate is linked to this key pair by adding a reference from the certificate to the key pair. If a private key is required for the public key and no such keypair exists in the keystore, the NoMatchingPrivateKey fault shall be produced and the certificate shall not be stored in the keystore.

The device shall assign the supplied Alias to the uploaded certificate.

If a new key pair is generated, the device shall assign the supplied KeyAlias to it. Otherwise, the device shall ignore an eventually supplied KeyAlias.

How the link between the uploaded certificate and a key pair is established is illustrated in Figure 2.

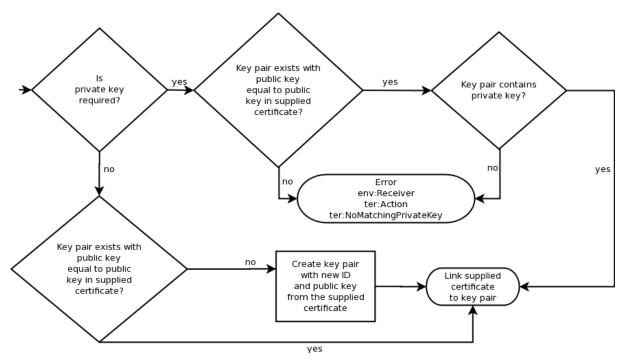


Figure 2 Link establishment between certificate and key pair for Upload Certificate

If the key pair that the certificate shall be linked to does not have status *ok*, an InvalidKeyID fault is produced, and the uploaded certificate is not stored in the keystore.

If the signature algorithm that the signature of the supplied certificate is based on is not supported by the device, the device shall generate an UnsupportedSignatureAlgorithm fault and shall not store the uploaded certificate nor the contained public key in the keystore.

If the device cannot process the uploaded certificate, a BadCertificate fault is produced and neither the uploaded certificate nor the public key are stored in the device's keystore. The BadCertificate fault shall not be produced based on the mere fact that the device's current time lies outside the interval defined by the notBefore and notAfter fields as specified by [RFC 5280], Sect. 4.1.

The device shall not mark the uploaded certificate as trusted.

If the device does not have enough storage capacity for storing the certificate to be uploaded, the maximum number of certificates reached fault shall be produced and no certificate shall be uploaded.

If the device does not have enough storage capacity for storing the key pair that eventually has to be created, the device shall generate a maximum number of keys reached fault. Furthermore the device shall not generate a key pair and no certificate shall be stored.

If the command was successful, the device returns the ID of the uploaded certificate and the ID of the key pair that contains the public key in the certificate.

## REQUEST:

- **Certificate [tas:Base64DERencodedASN1Value]** The base64-encoded DER representation of the X.509 certificate to be uploaded.
- Alias optional [xs:string] The client-defined alias of the certificate.
- KeyAlias optional [xs:string] The client-defined alias of the key pair.
- **PrivateKeyRequired optional [xs:boolean]** Indicates if the device shall verify that a matching key pair with a private key exists in the keystore.

RESPONSE:

- **CertificateID** [tas:CertificateID] The ID of the uploaded certificate.
- KeyID [tas:KeyID] The ID of the key that the uploaded certificate certifies.

#### FAULTS:

- ter:Receiver tas:Action ter:MaximumNumberOfCertificatesReached The device does not have enough storage space to store the certificate to be uploaded.
- ter:Receiver tas:Action ter:MaximumNumberOfKeysReached The device does not have enough storage space to store the key pair to be uploaded.
- ter:Sender tas:InvalidArgVal ter:BadCertificate The supplied certificate file cannot be processed by the device.
- ter:Sender tas:InvalidArgVal ter:NoMatchingPrivateKey The keystore does not contain a key pair with a private key that matches the public key in the uploaded certificate.
- ter:Sender tas:InvalidArgVal ter:UnsupportedPublicKeyAlgorithm The public key algorithm of the public key in the certificate is not supported by the device.
- ter:Sender tas:InvalidArgVal ter:UnsupportedSignatureAlgorithm The specified signature algorithm is not supported by the device.
- ter:Sender tas:InvalidArgVal ter:InvalidKeyStatus The key with the requested KeyID has an inappropriate status.

ACCESS CLASS:

## WRITE\_SYSTEM

## 5.2.6.3.4 UploadCertificatewithPrivateKeyInPKCS12

This operation uploads a certification path consisting of X.509 certificates as specified by [RFC 5280] in DER encoding along with a private key to a device's keystore. Certificates and private key are supplied in the form of a PKCS#12 file as specified in [PKCS#12].

The device shall support PKCS#12 files that contain the following safe bags:

- one or more instances of CertBag [PKCS#12, Sect. 4.2.3]
- either exactly one instance of KeyBag [PKCS#12, Sect. 4.3.1] or exactly one instance of PKCS8ShroudedKeyBag [PKCS#12, Sect. 4.2.2].

If the IgnoreAdditionalCertificates parameter has the value *true*, the device shall behave as if the client had supplied only the first CertBag in the sequence of CertBag instances.

The device shall support PKCS#12 passphrase integrity mode for integrity protection of the PKCS#12 PFX as specified in [PKCS#12, Sect. 4]. The device shall support PKCS8ShroudedKeyBags that are encrypted with the same passphrase as the CertBag instances.

If an integrity passphrase ID is supplied, the device shall use the corresponding passphrase in the keystore to check the integrity of the supplied PKCS#12 PFX. If an integrity passphrase ID is supplied, but the supplied PKCS#12 PFX has no integrity protection, the device shall produce a BadPKCS12File fault and shall not store the uploaded certificates nor the uploaded key pair in the keystore.

If an encryption passphrase ID is supplied, the device shall use the corresponding passphrase in the keystore to decrypt the PKCS8ShroudedKeyBag and the CertBag instances.

If an EncryptionPassphraseID is supplied, but a CertBag is not encrypted, the device shall ignore the supplied EncryptionPassphraseID when processing this CertBag. If an EncryptionPassphraseID is supplied, but a KeyBag is provided instead of a PKCS8ShroudedKeyBag, the device shall ignore the supplied EncryptionPassphraseID when processing the KeyBag.

If a passphrase is supplied, the device shall ignore an eventually supplied integrity passphrase ID and an eventually supplied encryption passphrase ID, and the device shall use the supplied passphrase to check the integrity of the PKCS#12 PFX and to decrypt the PKCS8ShroudedKeyBag and the CertBag instances. If a passphrase is supplied, but the supplied PKCS#12 PFX has no integrity protection, the device shall not check the integrity of the PKCS#12 PFX. If a passphrase is supplied, but a CertBag is not encrypted, the device shall ignore the supplied passphrase when processing this CertBag. If a passphrase is supplied, but a KeyBag is supplied instead of a PKCS8ShroudedKeyBag, the device shall ignore the supplied passphrase when processing the KeyBag.

If decryption of either the PKCS8ShroudedKeyBag or an encrypted CertBag failed, the device shall produce a DecryptionFailed fault and shall not store the uploaded certificates nor key pair in the keystore.

If the signature algorithm of a supplied certificate is not supported by the device, the device shall produce an UnsupportedSignatureAlgorithm fault and shall not upload a certificate nor key pair.

If the supplied key pair cannot be processed by the device, the device shall produce an UnsupportedPublicKeyAlgorithm fault and shall not store the uploaded key pair nor the uploaded certificates in the keystore.

Certificates are uniquely identified using certificate IDs. The device shall store the uploaded certificates in the keystore and generate a new certificate ID for each of the uploaded certificates.

Certification paths are uniquely identified using certification path IDs. The device shall create a certification path from the uploaded certificates. In this certification path, the certificates shall appear in the same order as in the PKCS#12 file. The device shall generate a new certification path ID for the created certification path and assign the eventually supplied CertificationPathAlias to the created certification path.

The signature of each certificate in the sequence of uploaded certificates except for the last one shall be verifiable with the public key contained in the next certificate in the sequence. If there is a certificate in the request other than the last certificate for which the signature cannot be verified with the public key in the next certificate, the device shall produce an invalid certification path fault and shall not store the uploaded certificates nor uploaded private key in the keystore.

If the device cannot process one of the uploaded certificates, it shall produce a BadCertificate fault and neither store the uploaded certificates nor private key in the keystore. The BadCertificate fault shall not be produced based on the mere fact that the device's current time lies outside the interval defined by the notBefore and notAfter fields as specified by [RFC 5280], Sect. 4.1.

The device shall not mark the uploaded certificates as trusted.

The uploaded certificates have to be linked to key pairs in the keystore. Key pairs are uniquely identified using key IDs.

If a key pair exists in the keystore with the public key equal to the public key in a certificate in the request, the device shall link the uploaded certificate to the key pair in the keystore by adding a reference from the certificate to the key pair. If the key pair in the keystore does not contain a private key and the private key contained in the KeyBag or PKCS8ShroudedKeyBag that matches the public key in the key pair, the device shall add the private key contained in the KeyBag or PKCS8ShroudedKeyBag to the key pair.

If no key pair exists in the keystore with the public key equal to the public key in a certificate in the request, the device shall create a new key pair with status ok, externally generated attribute set to *true*, and the public and private keys from the request, and shall link this key pair to the uploaded certificate by adding a reference from the certificate to the key pair.

If a new key pair is created for the uploaded private key, the device shall assign the supplied KeyAlias to it. Otherwise, the device shall ignore an eventually supplied KeyAlias.

How the link between an uploaded certificate and a key pair is established is illustrated in Figure 3.

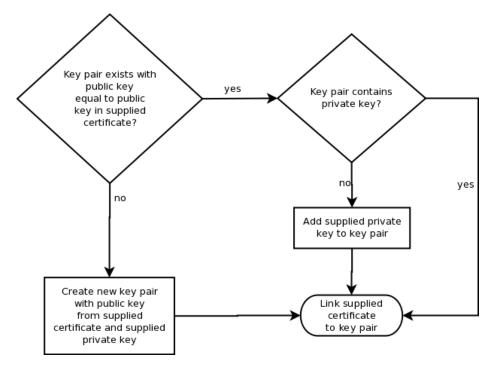


Figure 3 Link establishment between certificates and key pair for Upload Certificate with Private Key in PKCS#12

If the key pair that a certificate shall be linked to does not have status *ok*, the device shall produce an invalid key status fault and shall not store the uploaded certificates nor the uploaded key pair in the keystore.

If the device does not have enough storage capacity for storing the certificates to be uploaded, the device shall produce a maximum number of certificates reached fault and shall not store the uploaded certificates nor the uploaded key pair in the keystore.

If the device does not have enough storage capacity for storing the key pair that eventually has to be created, the device shall generate a maximum number of keys reached fault. Furthermore the device shall not store a key pair and shall not store the uploaded certificates in the keystore.

If the device does not have enough storage capacity for storing the certification path to be created, the device shall produce a maximum number of certification paths reached fault and shall not store the uploaded certificates nor the uploaded key pair in the keystore.

If no passphrase exists under the ID specified by IntegrityPassphraseID, the device shall produce an invalid passphrase ID fault and shall not store the uploaded certificates nor the uploaded key pair in the keystore.

If no passphrase exists under the ID specified by EncryptionPassphraseID, the device shall produce an invalid passphrase ID fault and shall not store the uploaded certificates nor the uploaded key pair in the keystore.

If the supplied PKCS#12 data structure cannot be processed by the device, the device shall produce a BadPKCS12File fault and shall not store the uploaded certificates nor the uploaded key pair in the keystore.

If the public key in the first uploaded certificate does not match the uploaded private key, the device shall produce a PublicPrivateKeyMismatch fault and shall not store the uploaded certificates nor the uploaded key pair in the keystore.

If the command was successful, the device shall return the ID of the created certification path and the ID of the key pair that contains the public key in the certificate.

REQUEST:

- **CertWithPrivateKey** [tas:Base64DERencodedASN1Value] The certificates and key pair to be uploaded in a PKCS#12 data structure.
- **CertificationPathAlias optional** [xs:string] The client-defined alias of the certification path.
- KeyAlias optional [xs:string] The client-defined alias of the key pair.
- IgnoreAdditionalCertificates optional [xs:boolean] True if and only if the device shall behave as if the client had only supplied the first certificate in the sequence of certificates.
- IntegrityPassphraseID optional [tas:PassphraseID] The ID of the passphrase to use for integrity checking of the uploaded PKCS#12 data structure.
- EncryptionPassphraseID optional [tas:PassphraseID] The ID of the passphrase to use for decrypting the uploaded PKCS#12 data structure.
- **Passphrase optional [xs:string]** The passphrase to use for integrity checking and decrypting the uploaded PKCS#12 data structure.

## **RESPONSE:**

- **CertificationPathID** [tas:CertificationPathID] The certification path ID of the uploaded certification path.
- KeyID [tas:KeyID] The key ID of the uploaded key pair.

## FAULTS:

- ter:Receiver ter:Action ter: MaximumNumberOfCertificatesReached The device does not have enough storage space to store the certificate to be uploaded.
- ter:Receiver ter:Action ter: MaximumNumberOfKeysReached The device does not have enough storage space to store the key pair that has to be generated.
- ter:Receiver ter:Action ter: MaximumNumberOfCertificationPathsReached The device does not have enough storage space to store the certification path to be uploaded.
- ter:Sender ter:InvalidArgVal ter:PassphraseID No passphrase is stored under the requested PassphraseID.
- **env:Sender ter:InvalidArgVal ter:DecryptionFailed** The given data could not be decrypted.
- env:Sender ter:InvalidArgVal ter:BadCertificate The supplied certificate file cannot be processed by the device.
- env:Sender ter:InvalidArgVal ter:UnsupportedPublicKeyAlgorithm The public key algorithm of the public key in the certificate is not supported by the device.
- env:Sender ter:InvalidArgVal ter:UnsupportedSignatureAlgorithm The signature algorithm that the signature of the supplied certificate is based on is not supported by the device.
- **env:Sender ter:InvalidArgVal ter:InvalidKeyStatus** The key with the requested KeyID has an inappropriate status.
- **env:Sender ter:InvalidArgVal ter:BadPKCS12File** The PKCS#12 data structure cannot be processed by the device.
- **env:Sender ter:InvalidArgVal ter:PublicPrivateKeyMismatch** The supplied private key does not match the supplied public key.
- **env:Sender ter: InvalidArgVal ter:InvalidCertificationPath** At least one certificate in the certification path is not correctly signed with the public key in the next certificate in the path.

ACCESS CLASS:

WRITE\_SYSTEM

## 5.2.6.3.5 GetCertificate

This operation returns a specific certificate from the device's keystore.

Certificates are uniquely identified using certificate IDs. If no certificate is stored under the requested certificate ID in the keystore, an InvalidArgVal fault is produced.

The certificate shall be returned in DER encoding.

It shall be noted that this command does not return the private key that is associated with the public key in the certificate.

REQUEST:

• **Certificateid - [tas:CertificateID]** The ID of the certificate to retrieve.

**RESPONSE**:

• **Certificate - [tas:X509Certificate]** The DER representation of the certificate.

FAULTS:

• **env:Sender - ter:InvalidArgVal - ter:CertificateID** No certificate is stored under the requested CertificateID.

ACCESS CLASS:

## READ\_SYSTEM\_SECRET

#### 5.2.6.3.6 GetAllCertificates

This operation returns all certificates that are stored in the device's keystore.

This operation may be used, e.g., if a client lost track of which certificates are present on the device.

The certificates shall be returned in DER encoding.

If no certificate is stored in the device's keystore, an empty list is returned.

REQUEST:

This message is empty.

**RESPONSE**:

• Certificate - optional, unbounded [tas:X509Certificate] List of DER representation of certificates stored in the keystore.

FAULTS:

None

ACCESS CLASS:

**READ\_SYSTEM\_SECRET** 

## 5.2.6.3.7 DeleteCertificate

This operation deletes a certificate from the device's keystore.

The operation shall not delete the public key that is contained in the certificate from the keystore.

Certificates are uniquely identified using certificate IDs. If no certificate is stored under the requested certificate ID in the keystore, an InvalidArgVal fault is produced. If there is a certificate under the requested certificate ID stored in the keystore and the certificate could not be deleted, a CertificateDeletion fault is produced.

If a reference exists for the specified certificate, the certificate shall not be deleted and the corresponding fault shall be produced.

After a certificate has been successfully deleted, the device may assign its former ID to other certificates.

REQUEST:

• **CertificateID** - [tas:CertificateID] The ID of the certificate to delete.

## **RESPONSE:**

This message is empty.

FAULTS:

- **ter:Receiver ter:Action ter:CertificateDeletionFailed** Deleting the certificate with the requested CertificateID failed.
- ter:Sender ter:InvalidArgVal ter:CertificateID No certificate is stored under the requested CertificateID.
- ter:Sender ter:InvalidArgVal ter:ReferenceExists A reference exists for the specified certificate.

ACCESS CLASS:

## UNRECOVERABLE

## 5.2.6.3.8 CreateCertificationPath

This operation creates a sequence of certificates that may be used, e.g., for certification path validation or for TLS server authentication.

Certification paths are uniquely identified using certification path IDs. Certificates are uniquely identified using certificate IDs. A certification path contains a sequence of certificate IDs.

If there is a certificate ID in the sequence of supplied certificate IDs for which no certificate exists in the device's keystore, the corresponding fault shall be produced and no certification path shall be created.

The signature of each certificate in the certification path except for the last one shall be verifiable with the public key contained in the next certificate in the path. If there is a certificate ID in the request other than the last ID for which the corresponding certificate cannot be verified with the public key in the certificate identified by the next certificate ID, an InvalidCertificateChain fault shall be produced and no certification path shall be created.

- **CertificateIDs [tas:CertificateIDs]** The IDs of the certificates to include in the certification path, where each certificate signature except for the last one in the path must be verifiable with the public key certified by the next certificate in the path.
- Alias optional [xs:string] The client-defined alias of the certification path.

#### **RESPONSE:**

• **CertificationPathID** - **[tas:CertificationPathID]** The ID of the generated certification path.

#### FAULTS:

- env:Receiver ter:Action ter:MaximumNumberOfCertificationPathsReached The maximum number of certification paths that may be assigned to the TLS server simultaneously is reached.
- **env:Sender ter:InvalidArgVal ter:CertificateID** No certificate is stored under the requested CertificateID.
- **env:Sender ter:InvalidArgVal ter:InvalidCertificationPath** At least one certificate in the certification path is not correctly signed with the public key in the next certificate in the path.
- **env:Receiver ter:Action ter:CertificationPathCreationFailed** Creating the certification path failed.

ACCESS CLASS:

#### WRITE\_SYSTEM

#### 5.2.6.3.9 GetCertificationPath

This operation returns a specific certification path from the device's keystore.

Certification paths are uniquely identified using certification path IDs. If no certification path is stored under the requested ID in the keystore, an InvalidArgVal fault is produced.

REQUEST:

• **CertificationPathID** - **[tas:CertificationPathID]** The ID of the certification path to retrieve.

#### **RESPONSE:**

• **CertificationPath - [tas:CertificationPath]** The certification path that is stored under the given ID in the keystore.

FAULTS:

• env:Sender - ter:InvalidArgVal - ter:CertificationPathID No certification path is stored under the requested certification path ID.

ACCESS CLASS:

#### **READ\_SYSTEM\_SECRET**

# 5.2.6.3.10 GetAllCertificationPaths

This operation returns the IDs of all certification paths that are stored in the device's keystore.

This operation may be used, e.g., if a client lost track of which certificates are present on the device.

If no certification path is stored on the device, an empty list is returned.

REQUEST:

This message is empty.

**RESPONSE:** 

• CertificationPathID - optional, unbounded [tas:CertificationPathID] List of IDs of certification paths stored in the keystore.

FAULTS:

None

ACCESS CLASS:

#### **READ\_SYSTEM\_SECRET**

#### 5.2.6.3.11 DeleteCertificationPath

This operation deletes a certification path from the device's keystore.

This operation shall not delete the certificates that are referenced by the certification path.

Certification paths are uniquely identified using certification path IDs. If no certification path is stored under the requested certification path ID in the keystore, an InvalidArgVal fault is produced. If there is a certification path under the requested certification path ID stored in the keystore and the certification path could not be deleted, a CertificationPathDeletion fault is produced.

If a reference exists for the specified certification path, the certification path shall not be deleted and the corresponding fault shall be produced.

After a certification path is successfully deleted, the device may assign its former ID to other certification paths.

REQUEST:

• CertificationPathID - [tas:CertificationPathID] The ID of the certification path to delete.

RESPONSE:

This message is empty.

FAULTS:

- ter:Receiver ter:Action ter:CertificationPathDeletionFailed Deleting the certification path with the requested certification path ID failed.
- ter:Sender ter:InvalidArgVal ter:CertificationPathID No certification path is stored under the requested certification path ID.
- **ter:Sender ter:InvalidArgVal ter:ReferenceExists** A reference exists for the object that is to be deleted.

ACCESS CLASS:

UNRECOVERABLE

## 5.2.6.4 CRL Management

#### 5.2.6.4.1 UploadCRL

This operation uploads a certificate revocation list (CRL) as specified in [RFC 5280] to the keystore on the device.

If the device does not have enough storage space to store the CRL to be uploaded, the device shall produce a MaximumNumberOfCRLsReached fault and shall not store the supplied CRL.

If the device is not able to process the supplied CRL, the device shall produce a BadCRL fault and shall not store the supplied CRL.

If the device does not support the signature algorithm that was used to sign the supplied CRL, the device shall produce an UnsupportedSignatureAlgorithm fault and shall not store the supplied CRL.

REQUEST:

- **Crl [tas:Base64DERencodedASN1Value]** The CRL to be uploaded to the device.
- Alias optional [xs:string] The alias to assign to the uploaded CRL.
- anyParameters optional, unbounded [xs:any]

**RESPONSE:** 

• CrIID - [tas:CRLID] The ID of the uploaded CRL.

FAULTS:

- **env:Receiver ter:Action ter:MaximumNumberOfCRLsReached** The device does not have enough storage space to store the CRL to be uploaded.
- env:Sender ter:InvalidArgVal ter:BadCRL The supplied CRL cannot be processed by the device.
- **env:Sender ter:InvalidArgVal ter:UnsupportedSignatureAlgorithm** The specified signature algorithm is not supported by the device.

ACCESS CLASS:

# 5.2.6.4.2 GetCRL

This operation returns a specific certificate revocation list (CRL) from the keystore on the device.

Certification revocation lists are uniquely identified using CRLIDs. If no CRL is stored under the requested CRLID, the device shall produce a CRLID fault.

REQUEST:

• **CrIID - [tas:CRLID]** The ID of the CRL to be returned.

**RESPONSE**:

• Crl - [tas:CRL] The CRL with the requested ID.

FAULTS:

• env:Sender - ter:InvalidArgVal - ter:CRLID No CRL is stored under the requested CRL ID.

ACCESS CLASS:

# READ\_SYSTEM\_SECRET

#### 5.2.6.4.3 GetAllCRLs

This operation returns all certificate revocation lists (CRLs) that are stored in the keystore on the device.

If no certificate revocation list is stored in the device's keystore, an empty list is returned.

REQUEST:

This message is empty.

#### **RESPONSE**:

• **Crl - optional, unbounded [tas:CRL]** A list of all CRLs that are stored in the keystore on the device.

FAULTS:

None

ACCESS CLASS:

**READ\_SYSTEM\_SECRET** 

# 5.2.6.4.4 DeleteCRL

This operation deletes a certificate revocation list (CRL) from the keystore on the device.

Certification revocation lists are uniquely identified using CRLIDs. If no CRL is stored under the requested CRLID, the device shall produce a CRLID fault.

If a reference exists for the specified CRL, the device shall produce a ReferenceExists fault and shall not delete the CRL.

After a CRL has been successfully deleted, a device may assign its former ID to other CRLs.

**REQUEST:** 

• CrIID - [tas:CRLID] The ID of the CRL to be deleted.

**RESPONSE:** 

This message is empty.

#### FAULTS:

- ter:Sender ter:InvalidArgVal ter:CRLID No CRL is stored under the requested CRL ID.
- ter:Sender ter:InvalidArgVal ter:ReferenceExists A reference exists for the object that is to be deleted.

#### ACCESS CLASS:

#### UNRECOVERABLE

#### 5.2.6.5 Certification Path Validation Policy Management

#### 5.2.6.5.1 CreateCertPathValidationPolicy

This operation creates a certification path validation policy.

Certification path validation policies are uniquely identified using certification path validation policy IDs. The device shall generate a new certification path validation policy ID for the created certification path validation policy.

For the certification path validation parameters that are not represented in the certPathValidationParameters data type, the device shall use the default values specified in Sect. 3.

If the device does not have enough storage capacity for storing the certification path validation policy to be created, the device shall produce a maximum number of certification path validation policies reached fault and shall not create a certification path validation policy.

If there is at least one trust anchor certificate ID in the request for which there exists no certificate in the device's keystore, the device shall produce a CertificateID fault and shall not create a certification path validation policy.

If the device cannot process the supplied certification path validation parameters, the device shall produce a CertPathValidationParameters fault and shall not create a certification path validation policy.

- Alias optional [xs:string] The alias to assign to the created certification path validation policy.
- **Parameters [tas:CertPathValidationParameters]** The parameters of the certification path validation policy to be created.
- **TrustAnchor unbounded [tas:TrustAnchor]** The trust anchors of the certification path validation policy to be created.
- anyParameters optional [xs:any]

#### **RESPONSE:**

• **CertPathValidationPolicyID** - [tas:CertPathValidationPolicyID] The ID of the created certification path validation policy.

#### FAULTS:

- env:Receiver ter:Action ter:MaximumNumberOfCertPathValidationPoliciesReached
   The device does not have enough storage to store the certification path validation policy to be created.
- **env:Sender ter:InvalidArgVal ter:CertificateID** No certificate is stored under the requested CertificateID.
- **env:Sender ter:InvalidArgVal ter:CertPathValidationParameters** The specified certification path validation parameters are invalid.

ACCESS CLASS:

#### WRITE\_SYSTEM

#### 5.2.6.5.2 GetCertPathValidationPolicy

This operation returns a certification path validation policy from the keystore on the device.

Certification path validation policies are uniquely identified using certification path validation policy IDs. If no certification path validation policy is stored under the requested certification path validation policy ID, the device shall produce a CertPathValidationPolicyID fault.

#### REQUEST:

• **CertPathValidationPolicyID** - [tas:CertPathValidationPolicyID] The ID of the certification path validation policy to be created.

# **RESPONSE**:

• CertPathValidationPolicy - [tas:CertPathValidationPolicy] The certification path validation policy that is stored under the requested ID.

FAULTS:

• env:Sender - ter:InvalidArgVal - ter:CertPathValidationPolicyID No certification path validation policy is stored under the requested certification path validation policy ID.

ACCESS CLASS:

# **READ\_SYSTEM\_SECRET**

# 5.2.6.5.3 GetAllCertPathValidationPolicies

This operation returns all certification path validation policies that are stored in the keystore on the device.

If no certification path validation policy is stored in the device's keystore, an empty list is returned.

#### REQUEST:

This message is empty.

**RESPONSE**:

• CertPathValidationPolicy - optional, unbounded - [tas:CertPathValidationPolicy] A list of all certification path validation policies that are stored in the keystore on the device.

FAULTS:

None

ACCESS CLASS:

#### **READ\_SYSTEM\_SECRET**

#### 5.2.6.5.4 DeleteCertPathValidationPolicy

This operation deletes a certification path validation policy from the keystore on the device.

Certification path validation policies are uniquely identified using certification path validation policy IDs. If no certification path validation policy is stored under the requested certification path validation policy ID, the device shall produce an CertPathValidationPolicyID fault.

If a reference exists for the requested certification path validation policy, the device shall produce a ReferenceExists fault and shall not delete the certification path validation policy.

After the certification path validation policy has been deleted, the device may assign its former ID to other certification path validation policies.

REQUEST:

• **CertPathValidationPolicyID** - **[tas:CertPathValidationPolicyID]** The ID of the certification path validation policy to be deleted.

**RESPONSE**:

This message is empty.

# FAULTS:

- env:Sender ter:InvalidArgVal ter:CertPathValidationPolicyID No certification path validation policy is stored under the requested certification path validation policy ID.
- ter:Sender ter:InvalidArgVal ter:ReferenceExists A reference exists for the object that is to be deleted.

ACCESS CLASS:

#### UNRECOVERABLE

# 5.3 TLS Server

#### 5.3.1 Elements of the TLS Server

The TLS server security feature implements a TLS server as specified in [RFC 2246] and subsequent specifications.

This specification defines how to manage the associations between certification paths and the TLS server. All other TLS server configuration actions are outside the scope of this specification. In particular, enabling and disabling the TLS server on the device shall be performed using the device management service specified in the [ONVIF Core Specification].

#### 5.3.2 TLS Server Operations

#### 5.3.2.1 AddServerCertificateAssignment

This operation assigns a key pair and certificate along with a certification path (certificate chain) to the TLS server on the device. The TLS server shall use this information for key exchange during the TLS handshake, particularly for constructing server certificate messages as specified in [RFC 4346, RFC 2246].

Certification paths are identified by their certification path IDs in the keystore. The first certificate in the certification path shall be the TLS server certificate.

Since each certificate has exactly one associated key pair, a reference to the key pair that is associated with the server certificate is not supplied explicitly. Devices shall obtain the private key or results of operations under the private key by suitable internal interaction with the keystore.

If a device chooses to perform a TLS key exchange based on the supplied certification path, it shall use the key pair that is associated with the server certificate for key exchange and transmit the certification path to TLS clients as-is, i.e., the device shall not check conformance of the certification path to [RFC 4346, RFC 2246].

In order to use the server certificate during the TLS handshake, the corresponding private key is required. Therefore, if the key pair that is associated with the server certificate, i.e., the first certificate in the certification path, does not have an associated private key, the NoPrivateKey fault is produced and the certification path is not associated with the TLS server.

A TLS server may present different certification paths to different clients during the TLS handshake instead of presenting the same certification path to all clients. Therefore more than one certification path may be assigned to the TLS server. If the maximum number of certification paths that may be assigned to the TLS server simultaneously is reached, the device shall generate a MaximumNumberOfTLSCertificationPathsReached fault and the requested certification path shall not be assigned to the TLS server.

If the certification path identified by the supplied certification path ID is already assigned to the TLS server, this command shall have no effect.

• **CertificationPathID** - [tas:CertificationPathID] The ID of the certification path to assign to the TLS server.

#### **RESPONSE**:

This message is empty.

# FAULTS:

- env:Sender ter:InvalidArgVal ter:CertificationPathID No certification path is stored in the keystore under the given certification path ID.
- env:Sender ter:InvalidArgVal ter:NoPrivateKey
   The key pair that is associated with the first certificate in the certificate chain does not
   have an associated private key.
- env: Receiver ter: Action ter:MaximumNumberOfTLSCertificationPathsReached
   The maximum number of certification paths that may be assigned to the TLS server simultaneously is reached.

ACCESS CLASS:

#### WRITE\_SYSTEM

#### 5.3.2.2 RemoveServerCertificateAssignment

This operation removes a key pair and certificate assignment (including certification path) to the TLS server on the device.

Certification paths are identified using certification path IDs. If the supplied certification path ID is not associated with the TLS server, an InvalidArgVal fault is produced.

If the TLS server on the device is enabled, the device shall produce a ReferenceExists fault and shall not remove the server certificate assignment.

REQUEST:

• **CertificationPathID - [tas:CertificationPathID]** The ID of the certification path to remove from the TLS server.

#### **RESPONSE:**

This message is empty.

# FAULTS:

- env:Sender ter:InvalidArgVal ter:OldCertificationPathID No certification path under the given certification path ID is associated with the TLS server.
- env:Sender ter:InvalidArgVal ter:ReferenceExists A reference exists for the object that is to be deleted.

ACCESS CLASS:

# 5.3.2.3 ReplaceServerCertificateAssignment

This operation replaces an existing key pair and certificate assignment to the TLS server on the device by a new key pair and certificate assignment (including certification paths).

After the replacement, the TLS server shall use the new certificate and certification path exactly in those cases in which it would have used the old certificate and certification path. Therefore, especially in the case that several server certificates are assigned to the TLS server, clients that wish to replace an old certificate assignment by a new assignment should use this operation instead of a combination of the Add TLS Server Certificate Assignment and the Remove TLS Server Certificate Assignment operations.

Certification paths are identified using certification path IDs. If the supplied old certification path ID is not associated with the TLS server, or no certification path exists under the new certification path ID, the corresponding InvalidArgVal faults are produced and the associations are unchanged.

The first certificate in the new certification path shall be the TLS server certificate.

Since each certificate has exactly one associated key pair, a reference to the key pair that is associated with the new server certificate is not supplied explicitly. Devices shall obtain the private key or results of operations under the private key by suitable internal interaction with the keystore.

If a device chooses to perform a TLS key exchange based on the new certification path, it shall use the key pair that is associated with the server certificate for key exchange and transmit the certification path to TLS clients as-is, i.e., the device shall not check conformance of the certification path to [RFC 4346, RFC 2246].

In order to use the server certificate during the TLS handshake, the corresponding private key is required. Therefore, if the key pair that is associated with the server certificate, i.e., the first certificate in the certification path, does not have an associated private key, the NoPrivateKey fault is produced and the certification path is not associated with the TLS server.

#### **REQUEST:**

- OldCertificationPathID [tas:CertificationPathID] The ID of the certification path to remove from the TLS server.
- NewCertificationPathID [tas:CertificationPathID] The ID of the certification path to assign to the TLS server.

#### **RESPONSE**:

This message is empty.

#### FAULTS:

- env:Sender ter:InvalidArgVal ter:OldCertificationPathID No certification path under the given certification path ID is associated with the TLS server.
- **env:Sender ter:InvalidArgVal ter:NewCertificationPathID** No certification path is stored in the keystore under the given certification path ID.

# env:Sender - ter:InvalidArgVal - ter:NoPrivateKey

The key pair that is associated with the first certificate in the certificate chain does not have an associated private key.

#### ACCESS CLASS:

# 5.3.2.4 GetAssignedServerCertificates

This operation returns the IDs of all certification paths that are assigned to the TLS server on the device.

This operation may be used, e.g., if a client lost track of the certification path assignments on the device.

If no certification path is assigned to the TLS server, an empty list is returned.

REQUEST:

This message is empty.

**RESPONSE:** 

• **CertificationPathID** - **optional**, **unbounded** [tas:CertificationPathID] List of certification path IDs assigned to the TLS server.

FAULTS:

None

ACCESS CLASS:

#### **READ\_SYSTEM\_SECRET**

#### 5.3.2.5 SetClientAuthenticationRequired

This operation activates or deactivates TLS client authentication for the TLS server on the device.

The TLS server on the device shall require client authentication if and only if clientAuthenticationRequired is set to *true*.

If TLS client authentication is requested to be enabled and no certification path validation policy is assigned to the TLS server, the device shall return an EnablingClientAuthenticationFailed fault and shall not enable TLS client authentication.

The device shall execute this command regardless of the TLS enabled/disabled state configured in the [ONVIF Device Management Service].

REQUEST:

clientAuthenticationRequired - [xs:boolean]
 Define whether TLS client authentication is active on the device.

**RESPONSE**:

This message is empty.

FAULTS:

• **env:Receiver - ter:ActionNotSupported - ter:EnablingClientAuthenticationFailed** The device does not support TLS client authentication, or TLS client authentication is not configured appropriately.

ACCESS CLASS:

# 5.3.2.6 GetClientAuthenticationRequired

This operation returns whether TLS client authentication is active.

#### REQUEST:

This message is empty.

**RESPONSE**:

• clientAuthenticationRequired - [xs:boolean] Report whether TLS client authentication is active on the device.

FAULTS:

None

ACCESS CLASS:

#### READ\_SYSTEM

#### 5.3.2.7 AddCertPathValidationPolicyAssignment

This operation assigns a certification path validation policy to the TLS server on the device. The TLS server shall enforce the policy when authenticating TLS clients and consider a client authentic if and only if the algorithm defined in Sect. 4.2.2 returns *valid*.

If no certification path validation policy is stored under the requested CertPathValidationPolicyID, the device shall produce a CertPathValidationPolicyID fault.

A TLS server may use different certification path validation policies to authenticate clients. Therefore more than one certification path validation policy may be assigned to the TLS server. If the maximum number of certification path validation policies that may be assigned to the TLS server simultaneously is reached, the device shall produce a MaximumNumberOfTLSCertPathValidationPoliciesReached fault and shall not assign the requested certification path validation policy to the TLS server.

REQUEST:

# • CertPathValidationPolicyID - [tas:CertPathValidationPolicyID]

The ID of the certification path validation policy to assign to the TLS server.

#### **RESPONSE:**

This message is empty.

# FAULTS:

- env:Sender ter:InvalidArgVal ter:CertPathValidationPolicyID No certification path validation policy is stored under the requested CertPathValidationPolicyID.
- env:Receiver ter:Action ter:MaximumNumberOfTLSCertPathValidationPoliciesReached
   The maximum number of certification path validation policies that may be assigned to the TLS server simultaneously is reached.

#### ACCESS CLASS:

# 5.3.2.8 RemoveCertPathValidationPolicyAssignment

This operation removes a certification path validation policy assignment from the TLS server on the device.

If the certification path validation policy identified by the requested CertPathValidationPolicyID is not associated to the TLS server, the device shall produce a CertPathValidationPolicyID fault.

REQUEST:

• CertPathValidationPolicyID - [tas:CertPathValidationPolicyID] The ID of the certification path validation policy to remove from the TLS server.

**RESPONSE**:

This message is empty.

FAULTS:

• **env:Sender - ter:InvalidArgVal - ter:CertPathValidationPolicyID** No certification path validation policy is stored under the requested CertPathValidationPolicyID.

ACCESS CLASS:

#### WRITE\_SYSTEM

## 5.3.2.9 ReplaceCertPathValidationPolicyAssignment

This operation replaces a certification path validation policy assignment to the TLS server on the device with another certification path validation policy assignment.

If the certification path validation policy identified by the requested OldCertPathValidationPolicyID is not associated to the TLS server, the device shall produce an OldCertPathValidationPolicyID fault and shall not associate the certification path validation policy identified by the NewCertPathValidationPolicyID to the TLS server.

If no certification path validation policy exists under the requested NewCertPathValidationPolicyID in the device's keystore, the device shall produce a NewCertPathValidationPolicyID fault and shall not remove the association of the old certification path validation policy to the TLS server.

- OldCertPathValidationPolicyID [tas:CertPathValidationPolicyID] The ID of the certification path validation policy to remove from the TLS server.
- **NewCertPathValidationPolicyID** [tas:CertPathValidationPolicyID] The ID of the certification path validation policy to assign to the TLS server.
- RESPONSE:

This message is empty.

# FAULTS:

- env:Sender ter:InvalidArgVal ter:OldCertPathValidationPolicyID
   No certification path validation policy under the given OldCertPathValidationPolicyID is
   associated with the TLS server.
- env:Sender ter:InvalidArgVal ter:NewCertPathValidationPolicyID No certification path validation policy under the given NewCertPathValidationPolicyID is stored in the device's keystore.

ACCESS CLASS:

#### WRITE\_SYSTEM

#### 5.3.2.10 GetAssignedCertPathValidationPolicies

This operation returns the IDs of all certification path validation policies that are assigned to the TLS server on the device.

REQUEST:

This message is empty.

**RESPONSE**:

# CertPathValidationPolicyID - optional, unbounded [tas:CertPathValidationPolicyID] List of certification path validation policy IDs assigned to the TLS server.

FAULTS:

None

ACCESS CLASS:

#### **READ\_SYSTEM\_SECRET**

# 5.3.2.11 SetEnabledTLSVersions

This operation sets the version(s) of TLS which the device shall use. Valid values are taken from the TLSServerSupported capability.

A client initiates a TLS session by sending a ClientHello with the highest TLS version it supports. This suggests to the server that the client can accept any TLS version up to and including that version.

The server then chooses the TLS version to use. This is generally the highest TLS version the server supports that is within the range of the client. For example, if a ClientHello indicates TLS version 1.1, the server can proceed with TLS 1.0 or TLS 1.1.

In the event that an ONVIF installation wishes to disable certain version(s) of TLS, it may do so with this operation. For example, to disable TLS 1.0 on a device signaling support for TLS versions 1.0, 1.1, and 1.2, the enabled version list may be set to "1.1 1.2", omitting 1.0. If a client then attempts to connect with a ClientHello containing TLS 1.0, the server shall send a "protocol\_version" alert message and close the connection. This handshake indicates to the client that TLS 1.0 is not supported by the server. The client must try again with a higher TLS version suggestion.

An empty version list is not permitted. Disabling all versions of TLS is not the intent of this operation. See AddServerCertificateAssignment and RemoveServerCertificateAssignment.

A device signalling support for TLS version enabling with the EnabledVersionsSupported capability shall support this command.

REQUEST:

• Versions - [tas:TLSVersions] Space-delimited list of TLS versions to allow.

#### **RESPONSE:**

This is an empty message.

#### FAULTS:

- env:Sender ter:InvalidArgVal ter:EmptyList The version list is empty.
- **env:Sender ter:InvalidArgVal ter:TLSVersion** A version is not recognized.

ACCESS CLASS:

# 5.3.2.12 GetEnabledTLSVersions

This operation retrieves the version(s) of TLS which are currently enabled on the device. A device signalling support for TLS version enabling with the EnabledVersionsSupported capability shall support this command.

REQUEST:

This is an empty message.

RESPONSE:

• Versions - [tas:TLSVersions] Space-delimited list of enabled TLS versions.

FAULTS:

None

ACCESS CLASS:

#### **READ\_SYSTEM**

#### 5.4 IEEE 802.1X

#### 5.4.1 AddDot1XConfiguration

This operation adds an IEEE 802.1X configuration to the device.

Configurations are uniquely identified using IEEE 802.1X configuration IDs. The device shall ignore Dot1XID in the request, if present, and shall generate a unique configuration ID for the added configuration.

If the command was successful, the device shall return the ID of the configuration.

If the device does not have capacity for the configuration, the device shall produce a MaximumNumberOfDot1XConfigurationsReached fault and shall not add the configuration.

If Identity is used as an anonymous identity for the corresponding authentication method, the device shall ignore an eventually supplied passphrase ID in the same Dot1XStage. Otherwise, if the device cannot process a passphrase ID included in the configuration to be added, the device shall produce a PassphraseID fault and shall not add the configuration.

If the device cannot process a certification path ID included in the configuration to be added, the device shall produce a CertificationPathID fault and shall not add the configuration.

If the device cannot process an authentication method included in the configuration to be added (e.g., unrecognized method or missing configuration parameter), the device shall produce a Dot1XMethod fault and shall not add the configuration.

If the device cannot process the authentication method combination in the configuration to be added, the device shall produce a Dot1XMethodCombination fault and shall not add the configuration.

A device signalling support for IEEE 802.1X configuration with the MaximumNumberOfDot1XConfigurations capability shall support this command.

- **Dot1XConfiguration [tas:Dot1XConfiguration]** The desired 802.1X configuration.
- Alias optional [xs:string] The client-defined alias of the 802.1X configuration.

#### **RESPONSE:**

• **Dot1XID - [tas:Dot1XID]** The unique identifier of the created 802.1X configuration.

#### FAULTS:

- foo env:Receiver ter:Action ter:MaximumNumberOfDot1XConfigurationsReached The device already has the number of configurations specified by MaximumNumberOfDot1XConfigurations.
- **env:Sender ter:InvalidArgVal ter:PassphraseID** A supplied passphrase ID cannot be processed by the device.
- **env:Sender ter:InvalidArgVal ter:CertificationPathID** A supplied certification path ID cannot be processed by the device.
- env:Sender ter:InvalidArgVal ter: Dot1XMethod A supplied IEEE 802.1X authentication method cannot be processed by the device.
- **env:Sender ter:InvalidArgVal ter: Dot1XMethodCombination** The combination of IEEE 802.1X authentication methods cannot be processed by the device.

ACCESS CLASS:

#### WRITE\_SYSTEM

#### 5.4.2 GetAllDot1XConfigurations

This operation returns details of all IEEE 802.1X configurations that are on the device. This operation may be used, e.g., if a client lost track of which IEEE 802.1X configurations are present on the device.

If no IEEE 802.1X configurations exist on the device, an empty list is returned.

A device signalling support for IEEE 802.1X configuration with the MaximumNumberOfDot1XConfigurations capability shall support this command.

REQUEST:

This is an empty message.

**RESPONSE**:

• **Configuration - optional, unbounded [tas:Dot1XConfiguration]** The list of 802.1X configurations on the device.

FAULTS:

None

ACCESS CLASS:

**READ\_SYSTEM\_SECRET** 

# 5.4.3 GetDot1XConfiguration

This operation returns details of a specific IEEE 802.1X configuration on the device.

If the device cannot process the provided IEEE 802.1X configuration ID, the device shall produce a Dot1XConfigurationID fault.

A device signalling support for IEEE 802.1X configuration with the MaximumNumberOfDot1XConfigurations capability shall support this command.

REQUEST:

• Dot1XID - [tas:Dot1XID]

The unique identifier of the desired 802.1X configuration.

RESPONSE:

• **Dot1XConfiguration - [tas:Dot1XConfiguration]** The 802.1X configuration, without password information.

FAULTS:

• env:Sender - ter:InvalidArgVal - ter:Dot1XConfigurationID The supplied IEEE 802.1X configuration ID cannot be processed by the device.

ACCESS CLASS:

# READ\_SYSTEM\_SECRET

#### 5.4.4 DeleteDot1XConfiguration

This operation deletes an IEEE 802.1X configuration from the device.

If the device cannot process the provided IEEE 802.1X configuration ID, the device shall produce a Dot1XConfigurationID fault.

If a reference exists for the specified IEEE 802.1X configuration, the device shall produce a ReferenceExists fault and shall not delete the configuration.

After an IEEE 802.1X configuration has been successfully deleted, the device may assign its former ID to a new configuration.

A device signalling support for IEEE 802.1X configuration with the MaximumNumberOfDot1XConfigurations capability shall support this command.

REQUEST:

 Dot1XID - [tas:Dot1XID] The unique identifier of the 802.1X configuration to be deleted.

**RESPONSE:** 

This is an empty message.

FAULTS:

- env:Sender ter:InvalidArgVal ter:Dot1XConfigurationID The supplied IEEE 802.1X configuration ID cannot be processed by the device.
- env:Sender ter:InvalidArgVal ter:ReferenceExists A network interface reference exists for the specified IEEE 802.1X configuration.

ACCESS CLASS:

UNRECOVERABLE

#### 5.4.5 SetNetworkInterfaceDot1XConfiguration

This operation binds an IEEE 802.1X configuration to a network interface on the device. This operation shall either create a new binding or replace an existing binding. On failure when an existing binding already exists, the existing binding shall remain.

The Device Management SetNetworkInterface operation provides a method of binding an IEEE 802.1X configuration to an IEEE 802.11 (wireless) interface, and that operation may still be used. But there is no ability for SetNetworkInterface to bind an IEEE 802.1X configuration to a hardwired interface. This operation is provided to bind an IEEE 802.1X configuration to either type of interface.

If SetNetworkInterfaceDot1XConfiguration is used to bind an IEEE 802.1X configuration to an IEEE 802.11 (wireless) interface, then the DeviceManagement GetNetworkInterfaces operation shall return the IEEE 802.1X configuration ID along with the rest of that interface's configuration information.

If the device cannot process the provided network interface token, the device shall produce an InvalidNetworkInterface fault.

If the device cannot process the provided IEEE 802.1X configuration ID, the device shall produce a Dot1XConfigurationID fault.

A device signalling support for IEEE 802.1X configuration with the MaximumNumberOfDot1XConfigurations capability shall support this command.

REQUEST:

**token - [xs:string]** The unique identifier of the Network Interface on which the 802.1X configuration is to be set. (NOTE: the network interface token is defined in devicemgmt.wsdl as tt:ReferenceToken, which is a derived type of xs:string. To avoid importing all of common.xsd for this single type, the base type is used here.)

# • Dot1XID - [tas:Dot1XID]

The unique identifier of the 802.1X configuration to be set.

**RESPONSE**:

• **RebootNeeded - [xs:boolean]** Indicates whether or not a reboot is required after configuration updates.

FAULTS:

- **env:Sender ter:InvalidArgVal ter:InvalidNetworkInterface** The supplied network interface token does not exist.
- env:Sender ter:InvalidArgVal ter:Dot1XConfigurationID The supplied IEEE 802.1X configuration ID cannot be processed by the device.

ACCESS CLASS:

## 5.4.6 GetNetworkInterfaceDot1XConfiguration

This operation returns the IEEE 802.1X ID and configuration associated with a network interface on the device. If there is no IEEE 802.1X configuration associated with the specified network interface, then the response shall be empty.

If the Device Management SetNetworkInterface operation was used to bind an IEEE 802.1X configuration to an IEEE 802.11 (wireless) interface, then this operation shall return the IEEE 802.1X configuration information as if the SetNetworkInterfaceDot1XConfiguration operation had been used.

If the device cannot process the provided network interface token, the device shall produce an InvalidNetworkInterface fault.

A device signalling support for IEEE 802.1X configuration with the MaximumNumberOfDot1XConfigurations capability shall support this command.

REQUEST:

• token - [xs:string]

The unique identifier of the Network Interface for which the 802.1X configuration is to be retrieved. (NOTE: the network interface token is defined in devicemgmt.wsdl as tt:ReferenceToken, which is a derived type of xs:string. To avoid importing all of common.xsd for this single type, the base type is used here.)

RESPONSE:

• **Dot1XID - optional [tas:Dot1XID]** The unique identifier of 802.1X configuration assigned to the Network Interface.

FAULTS:

• **env:Sender - ter:InvalidArgVal - ter:InvalidNetworkInterface** The supplied network interface token does not exist.

ACCESS CLASS:

#### READ\_SYSTEM\_SECRET

#### 5.4.7 DeleteNetworkInterfaceDot1XConfiguration

This operation unbinds the IEEE 802.1X configuration associated with a network interface on the device. If there is no IEEE 802.1X configuration associated with the specified network interface, then the operation does nothing.

The Device Management SetNetworkInterface operation provides a method of unbinding an IEEE 802.1X configuration from an IEEE 802.11 (wireless) interface by omitting the configuration ID, and that operation may still be used. But there is no ability for SetNetworkInterface to unbind an IEEE 802.1X configuration from a hardwired interface. This operation is provided to unbind an IEEE 802.1X configuration from either type of interface.

If the Device Management SetNetworkInterface operation was used to bind an IEEE 802.1X configuration to an IEEE 802.11 (wireless) interface, then this operation shall unbind the IEEE 802.1X configuration information as if the SetNetworkInterfaceDot1XConfiguration operation had been used.

If the device cannot process the provided network interface token, the device shall produce an InvalidNetworkInterface fault.

A device signalling support for IEEE 802.1X configuration with the MaximumNumberOfDot1XConfigurations capability shall support this command.

#### • token - [xs:string]

The unique identifier of the Network Interface for which the 802.1X configuration is to be deleted. (NOTE: the network interface token is defined in devicemgmt.wsdl as tt:ReferenceToken, which is a derived type of xs:string. To avoid importing all of common.xsd for this single type, the base type is used here.)

**RESPONSE**:

#### • RebootNeeded - [xs:boolean]

Indicates whether or not a reboot is required after configuration updates.

FAULTS:

• **env:Sender - ter:InvalidArgVal - ter:InvalidNetworkInterface** The supplied network interface token does not exist.

ACCESS CLASS:

#### WRITE\_SYSTEM

#### 5.5 Capabilities

#### 5.5.1 GetServiceCapabilities

The capabilities reflect optional functions and functionality of the different features in the security configuration service. The service capabilities consist of keystore capabilities and TLS server capabilities. The information is static and does not change during device operation.

A device shall support this command.

REQUEST:

This is an empty message.

**RESPONSE**:

#### • Capabilities - [tas:Capabilities]

The capabilities for the security configuration service.

FAULTS:

None

ACCESS CLASS:

PRE\_AUTH

## 5.5.2 Keystore Capabilities

The keystore capabilities reflect optional functions and functionality of the keystore on a device. The following capabilites are available:

# Capability NameCapability SemanticsMaximumNumberOfPassphrasesIndicates the maximum number of<br/>passphrases that the device is able<br/>to store simultaneously.

#### Table 4: Keystore Capabilities

MaximumNumberOfKeys	Indicates the maximum number of keys that the device is able store simultaneously.
MaximumNumberOfCertificates	Indicates the maximum number of certificates that the device is able to store simultaneously.
MaximumNumberOfCertificationPaths	Indicates the maximum number of certificate paths that the device is able to store simultaneously.
RSAKeyPairGeneration	Indicates support for on-board RSA key pair generation.
RSAKeyLengths	Indicates which RSA key lengths are supported by the device.
PKCS8RSAKeyPairUpload	Indicates support for uploading an RSA key pair in a PKCS#8 data structure.
PKCS12CertificateWithRSAPrivateKeyUpload	Indicates support for uploading a certificate along with an RSA private key in a PKCS#12 data structure.
PKCS10ExternalCertificationWithRSA	Indicates support for creating PKCS#10 requests for RSA keys and uploading the certificate obtained from a CA.
SelfSignedCertificateCreationWithRSA	Indicates support for creating self- signed certificates for RSA keys.
SignatureAlgorithms	Indicates which signature algorithms are supported by the device.
PasswordBasedEncryptionAlgorithms	Indicates which password-based encryption algorithms are supported by the device.
PasswordBasedMACAlgorithms	Indicates which password-based MAC algorithms are supported by the device.
X.509Versions	Indicates which X.509 versions are supported by the device. <sup>2</sup> X.509 versions shall be encoded as version numbers, e.g., 1, 2, 3.

 $<sup>^2</sup>$  If a device supports X.509v3 certificates, this fact shall also be signalled by this capability.

MaximumNumberOfCRLs	Indicates the maximum number of CRLs that the device is able to store simultaneously.
MaximumNumberOfCertificationPathValidationPolicies	Indicates the maximum number of certification path validation policies that the device is able to store simultaneously.
EnforceTLSWebClientAuthExtKeyUsage	Indicates whether a device supports checking for the TLS WWW client auth extended key usage extension while validating certification paths.
NoPrivateKeySharing	Indicates the device requires that each certificate with private key has its own unique key.

# 5.5.3 TLS Server Capabilities

The TLS server capabilities reflect optional functions and functionality of the TLS server. The information is static and does not change during device operation. The following capabilites are available:

TLSServerSupported	Indicates which TLS server versions are supported by the device. Server versions shall be encoded as version numbers, e.g., "1.0 1.1 1.2".
MaximumNumberOfTLSCertificationPaths	Indicates the maximum number of certification paths that may be assigned to the TLS server simultaneously.
TLSClientAuthSupported	Indicates whether the device supports TLS client authentication as defined in this specification.
MaximumNumberOfTLSCertificationPathValidationPolicies	Indicates the maximum number of certification path validation policies that may be assigned to the TLS server simultaneously
EnabledVersionsSupported	Indicates whether the device supports enabling and disabling specific TLS versions.

# Table 5: TLS Server Capabilities

# 5.5.4 IEEE 802.1X Capabilities

The IEEE 802.1X configuration capabilities reflect optional functions and functionality of IEEE 802.1X configuration on a device. The following additional capabilites are defined:

Capability Name	Capability Semantics
MaximumNumberOfDot1XConfigurations	Indicates the maximum number of IEEE 802.1X configurations that the device is able to configure simultaneously.
Dot1XMethods	A list of authentication method outer/inner (phase1/phase2) combinations supported by the device.

# Table 6: Additional IEEE 802.1X Configuration Capabilities

# 5.5.5 Capability-implied Requirements

Table 7 summarizes for each capability the minimum requirements that a device signaling this capability shall satisfy; it should not be seen as a recommendation.

# Table 7: Requirements implied by Capabilities

Capability	Implied Requirements
MaximumNumberOfPassphr ases	If greater than zero, the following commands shall be supported:
	UploadPassphrase
	GetAllPassphrases
	DeletePassphrase
	If greater than zero, the device shall support passphrases that consist of characters from the ASCII character set and that have a length of up to 40 characters.
MaximumNumberOfKeys	If greater than zero, then the following commands shall be supported:
	GetKeyStatus
	GetAllKeys
	DeleteKey
MaximumNumberOfCertifica tes	If greater than zero, then MaximumNumberOfKeys>0 shall hold.
MaximumNumberOfCertifica tionPaths	If greater than zero, MaximumNumberOfCertificates>=2 shall hold.
RSAKeyPairGeneration	If true, the following commands shall be supported:
	CreateRSAKeyPair
	If true, the list of supported RSA key lengths as indicated by the RSAKeyLenghts capability shall not be empty.
	If true, MaximumNumberOfKeys>0 shall hold.

PKCS8RSAKeyPairUpload	If true, the following commands shall be supported:
	UploadKeyPairInPKCS8
	If true, MaximumNumberOfPassphrases >0 shall hold.
	If true, MaximumNumberOfKeys > 0 shall hold.
	If true, the list of supported RSA key lengths as indicated by the RSAKeyLenghts capability shall not be empty.
	If true, the list of supported password-based encryption algorithms as indicated by the PasswordBasedEncryptionAlgorithms capability shall contain at least the algorithm pbeWithSHAAnd3-KeyTripleDES-CBC.
PKCS12CertificateWithRSA	If true, the following commands shall be supported:
PrivateKeyUpload	<ul> <li>UploadCertificateWithPrivateKeyInPKCS12</li> </ul>
	GetCertificate
	GetAllCertificates
	DeleteCertificate
	GetCertificationPath
	GetAllCertificationPaths
	DeleteCertificationPath
	If true, MaximumNumberOfPassphrases >0 shall hold.
	If true, MaximumNumberOfKeys >=2 shall hold.
	If true, MaximumNumberOfCertificates >=2 shall hold.
	If true, MaximumNumberOfCertificattionPaths >0 shall hold.
	If true, the list of supported RSA key lengths as indicated by the RSAKeyLenghts capability shall not be empty.
	If true, the list of supported password-based encryption algorithms as indicated by the PasswordBasedEncryptionAlgorithms capability shall contain at least the algorithm pbeWithSHAAnd3-KeyTripleDES-CBC.
	If true, the list of supported password-based MAC algorithms as indicated by the PasswordBasedMACAlgorithms capability shall contain at least the algorithm hmacWithSHA256.
	If true, the list of supported X.509 versions as indicated by the X.509Versions capability shall contain at least the value 3.
	If true, the list of supported signature algorithms as indicated by the SignatureAlgorithms capability shall contain at least the algorithms sha1-WithRSAEncryption and sha256WithRSAEncryption.

PKCS10ExternalCertificatio	If true, the following operations shall be supported:
nWithRSA	<ul> <li>RSA key pair generation as signaled by the RSAKeyPairGeneration capability or RSA key pair upload as signaled by the PKCS8RSAKeyPairUpload capability or RSA key pair upload as signaled by the PKCS12CertificateWithRSAPrivateKeyUpload capability</li> </ul>
	• Creating a CSR with the CreatePKCS10CSR command.
	GetCertificate
	GetAllCertificates
	DeleteCertificate
	<ul> <li>Uploading the certificate created for the CSR as well as the certificate of the created certificate's signer with the UploadCertificate command.</li> </ul>
	If true, MaximumNumberOfCertificates>=2 and MaximumNumberOfCertificationPaths>0 shall hold.
	If true, MaximumNumberOfKeys>=2 shall hold.
	If true, the list of supported signature algorithms as indicated by the SignatureAlgorithms capability shall contain at least the algorithms sha1-WithRSAEncryption and sha256WithRSAEncryption.
SelfSignedCertificateCreati	If true, the following commands shall be supported:
onWithRSA	CreateSelfSignedCertificate
	GetCertificate
	GetAllCertificates
	DeleteCertificate
	If true, the following operations shall be supported:
	<ul> <li>RSA key pair generation as signaled by the RSAKeyPairGeneration capability or RSA key pair upload as signaled by the PKCS8RSAKeyPairUpload capability or RSA key pair upload as signaled by the PKCS12CertificateWithRSAPrivateKeyUpload capability</li> </ul>
	If true, MaximumNumberOfCertificates> 0 shall hold.
	If true, the list of supported signature algorithms as indicated by the SignatureAlgorithms capability shall contain at least the algorithms sha1-WithRSAEncryption and sha256WithRSAEncryption.

TLSServerSupported	If not empty, PKCS10ExternalCertificationWithRSA shall be true or SelfSignedCertificateCreationWithRSA shall be true.
	If not empty, the following commands shall be supported:
	CreateCertificationPath
	GetCertificationPath
	GetAllCertificationPaths
	DeleteCertificationPath
	AddServerCertificateAssignment
	RemoveServerCertificateAssignment
	ReplaceServerCertificateAssignment
	GetAssignedServerCertificates
	If not empty, MaximumNumberOfCertificationPaths>=2 and MaximumNumberOfTLSCertificationPaths>0 shall hold.
TLSServerSupported and PKCS10ExternalCertificatio nWithRSA	If TLSServerSupported is non-empty and PKCS10ExternalCertificationWithRSA is true, MaximumNumberOfCertificates>=3 shall hold.
MaximumNumberOfTLSCert ificationPaths	If greater than zero, MaximumNumberOfCertificationPaths>0 shall hold.
EnabledVersionsSupported	If true, the following commands are supported:
	SetEnabledTLSVersions
	GetEnabledTLSVersions
X.509Versions	If X.509v3 is supported, the device shall support the distinguished name attribute types country, organization, organizational unit, distinguished name qualifier, state or province name, common name, and serial number.
MaximumNumberOfCRLs	If greater than zero, then the following commands shall be supported
	UploadCRL
	GetCRL
	GetAllCRLs
	DeleteCRL
L	

MaximumNumberOfCertifica tionPathValidationPolicies	If greater than zero, then the following command shall be supported
	CreateCertPathValidationPolicy
	GetCertPathValidationPolicy
	GetAllCertPathValidationPolicies
	DeleteCertPathValidationPolicy
	Ifgreaterthanzero,PKCS12CertificateWithRSAPrivateKeyUpload,PKCS10ExternalCertificationWithRSAorSelfSignedCertificateCreationWithRSA shall be true.
TLSClientAuthSupported	If true, the following commands shall be supported
	SetClientAuthenticationRequired
	GetClientAuthenticationRequired
	AddCertPathValidationPolicyAssignment
	RemoveCertPathValidationPolicyAssignment
	ReplaceCertPathValidationPolicyAssignment
	GetAssignedCertPathValidationPolicies
	If true, TLSServerSupported shall not be empty.
	If true, MaximumNumberOfCertificationPathValidationPolicies>=2 and MaximumNumberOfTLSCertificationPathValidationPolicies>0 shall hold.
	If true, MaximumNumberOfCRLs>0 shall hold.
	If true, the device shall support
	<ul> <li>validating certification paths containing X.509v3 certificates that are signed with signatures of type sha1- WithRSAEncryption or with sha256WithRSAEncrpytion</li> </ul>
	<ul> <li>processing X.509 CRLs that are compliant to the CRL profile defined in [RFC 5280], Sect. 5 and that</li> </ul>
	<ul> <li>are signed with signatures of type sha1- WithRSAEncryption or sha256WithRSAEncryption and</li> </ul>
	<ul> <li>are complete direct CRLs as defined in [RFC 5280] that that are signed with the same signature key as the signature key that the CA uses to sign issued certificates</li> </ul>
MaximumNumberOfTLSCert ificationPathValidationPolici es	If greater than zero, MaximumNumberOfCertificationPathValidationPolicies >0 shall hold.

MaximumNumberOfDot1XC onfigurations	If greater than zero, the following commands shall be supported:
	AddDot1XConfiguration
	GetDot1XConfigurations
	GetDot1XConfiguration
	DeleteDot1XConfiguration
	SetNetworkInterfaceDot1XConfiguration
	GetNetworkInterfaceDot1XConfiguration
	DeleteNetworkInterfaceDot1XConfiguration
	If greater than zero, the Dot1XMethods capability shall be present and shall contain at least the EAP-PEAP MSCHAPv2 method.
Dot1XMethods	If not empty, shall contain at least the "EAP-PEAP/MSCHAPv2" method, and MaximumNumberOfDot1XConfigurations shall be greater than zero.

#### 5.6 Events

#### 5.6.1 Key Status

A device that indicates support for key handling via the MaximumNumberOfKeys capability shall provide information about key status changes through key status events.

A device shall include an OldStatus value unless NewStatus is generating.

#### 5.7 Service specific data types

The service specific data types are defined in security.wsdl.

#### 5.8 Service specific fault codes

The table below lists the security configuration service specific fault codes. Additionally, each command can also generate a generic fault as defined in the [ONVIF Core specification].

Subcode         Subcode           env:Sender         ter:InvalidArgVal ter:KeyID         KeyID not appropriate         No key is stored under the requested KeyID.           env:Sender         ter.InvalidArgVal ter.InvalidKeyType         Key type invalid         The key stored in the keystore under the requested KeyID is of an invalid type.           env:Receiver         ter.Action         Deletion of a key failed.         Deleting the key with the requested KeyID failed.           env:Sender         ter.CSRCreationFailed         Signature algorithm not supported         The specified signature algorithm is not supported by the device.           env:Sender         ter.InvalidArgVal ter.InvalidArgVal         Signature algorithm not supported         The specified subject key is an invalid input to the specified signature algorithm.           env:Sender         ter.InvalidArgVal ter.InvalidArgVal         KeyStatus invalid ter.InvalidArgVal         The specified subject is invalid or incomplete.           env:Sender         ter.InvalidArgVal ter.InvalidArgVal         Attribute invalid         The specified attribute is invalid or incomplete.           env:Sender         ter.InvalidArgVal ter.InvalidArgVal         Attribute invalid         The specified attribute is invalid or incomplete.           env:Sender         ter.InvalidArgVal ter.InvalidArgVal         Attribute invalid         The specified attribute is invalid or incomplete.           env:Sender         ter.InvalidArgVal t	Fault Code	Parent Subcode	Fault Reason	Description
Iter:KeyID         ReVID Not appropriate         requested KeyID.           env:Sender         Iter:InvalidArgVal         Key type invalid         The key stored in the keystore under the requested KeyID is of an invalid type.           env:Receiver         Iter:Action         Deletion of a key failed.         Deleting the key with the requested KeyID failed.           env:Receiver         Iter:CSRCreationFailed         Failure to create a CSR         Deleting the key with the requested KeyID failed.           env:Sender         Iter:InvalidArgVal         Signature algorithm not supported         The specified signature algorithm is not supported by the device.           env:Sender         Iter:InvalidArgVal         Signature algorithm not supported         The specified subject is invalid or not to the specified signature algorithm           env:Sender         Iter:InvalidArgVal         KeyStatus invalid         The specified subject is invalid or incomplete.           env:Sender         Iter:InvalidArgVal         Subject invalid         The specified subject is invalid or incomplete.           env:Sender         Iter:InvalidArgVal         Attribute invalid         The specified atribute is invalid or incomplete.           env:Sender         Iter:InvalidArgVal         Attribute invalid         The specified atribute is invalid or incomplete.           env:Sender         Iter:InvalidArgVal         Attribute invalid         The specified atribute is in		Subcode	•	
Iter:KeyID         ReVID Not appropriate         requested KeyID.           env:Sender         Iter:InvalidArgVal         Key type invalid         The key stored in the keystore under the requested KeyID is of an invalid type.           env:Receiver         Iter:Action         Deletion of a key failed.         Deleting the key with the requested KeyID failed.           env:Receiver         Iter:CSRCreationFailed         Failure to create a CSR         Deleting the key with the requested KeyID failed.           env:Sender         Iter:InvalidArgVal         Signature algorithm not supported         The specified signature algorithm is not supported by the device.           env:Sender         Iter:InvalidArgVal         Signature algorithm not supported         The specified subject is invalid or not to the specified signature algorithm           env:Sender         Iter:InvalidArgVal         KeyStatus invalid         The specified subject is invalid or incomplete.           env:Sender         Iter:InvalidArgVal         Subject invalid         The specified subject is invalid or incomplete.           env:Sender         Iter:InvalidArgVal         Attribute invalid         The specified atribute is invalid or incomplete.           env:Sender         Iter:InvalidArgVal         Attribute invalid         The specified atribute is invalid or incomplete.           env:Sender         Iter:InvalidArgVal         Attribute invalid         The specified atribute is in				
ter:KeylD         appropriate         requested KeylD.           env:Sender         ter:InvalidArgVal         Key type invalid         The key stored in the keystore under the requested KeylD is of an invalid type.           env:Receiver         ter:Action         Deletion of a key failed.         Deletion of a key failed.         Deletion of the prequested KeylD failed.           env:Receiver         ter:Action         Failure to create a CSR         Deletion of the prevention of the prevention of upported failed.           env:Sender         ter:InvalidArgVal         Signature algorithm not supported failed.         The specified signature algorithm is not supported by the device.           env:Sender         ter:InvalidArgVal         Signature algorithm is not supported signature algorithm is not supported signature algorithm.         The specified supported signature algorithm is not supported signature algorithm.           env:Sender         ter:InvalidArgVal         KeyStatus invalid         The specified supported signature algorithm.           env:Sender         ter:InvalidArgVal         KeyStatus invalid         The specified supported signature algorithm.           env:Sender         ter:InvalidArgVal         KeyStatus invalid         The specified stribute is invalid or incomplete.           env:Sender         ter:InvalidArgVal         Attribute invalid         The specified stribute is invalid or incomplete.           env:Sender         ter:Invalid	env:Sender	ter:InvalidArgVal	KovID not	No key is stored under the
ter:InvalidKeyType         Rey Type invalid         under the requested KeyID is of an invalid type.           env:Receiver         ter:Action         Deletion of a key failed.         Deleting the key with the requested KeyID failed.           env:Receiver         ter:Action         Failure to create a ter:CSRCreationFailed         The generation of the PKCS#10 certification request failed.           env:Sender         ter:InvalidArgVal         Signature algorithm not supported         The specified signature algorithm is not supported by the device.           env:Sender         ter:InvalidArgVal         Mismatch of key and isgnature algorithm.         The specified public key is an invalid input to the specified signature algorithm.           env:Sender         ter:InvalidArgVal         KeyStatus invalid         The specified subject is invalid or incomplete.           env:Sender         ter:InvalidArgVal         Subject invalid         The specified attribute is invalid or incomplete.           env:Sender         ter:InvalidArgVal         Attribute invalid         The specified attribute is invalid or incomplete.           env:Receiver         ter:Action         Certificate creation failed.         The generation of a certificate failed.           env:Receiver         ter:InvalidArgVal         X509 version not supported         The specified Attribute is invalid or incomplete.           env:Receiver         ter:InvalidArgVal         X509 version not support		ter:KeyID		requested KeyID.
ter:InvalidKeyType         under the reduested KeyID is of an invalid type.           env:Receiver         ter:Action         Deletion of a key failed.         Deleting the key with the requested KeyID failed.           env:Receiver         ter:Action         Failure to create a ter:CSRCreationFailed         The generation of the PKCS#10 certification request failed.           env:Sender         ter:InvalidArgVal ter:KeySignatureAlgorithmis match         Signature algorithm not supported         The specified signature algorithm is not supported by the device.           env:Sender         ter:InvalidArgVal ter:InvalidArgVal         Mismatch of key and signature algorithm.         The specified subject is invalid input to the specified signature algorithm.           env:Sender         ter:InvalidArgVal ter:InvalidArgVal         KeyStatus invalid         The key with the requested KeyID has an inappropriate status.           env:Sender         ter:InvalidArgVal ter:InvalidArgVal         Subject invalid         The specified attribute is invalid or incomplete.           env:Sender         ter:InvalidArgVal ter:InvalidArgVal         Attribute invalid         The specified dateTime is invalid.           env:Receiver         ter.Action         Certificate creation failed.         The device does not have enough storage space to store the certificate to be created.           env:Receiver         ter.InvalidArgVal ter:InvalidArgVal         X509 version not supported         The supplied X509 version is not supported by	env:Sender	ter:InvalidArgVal	Key type invalid	
ter:KeyDeletionFailedDefendent of a Key failed.requested KeyID failed.env:Receiverter:ActionFailuet o create a CSRThe generation of the PKCS#10 certification request failed.env:Senderter:InvalidArgVal ter:InvalidArgValSignature algorithm not supportedThe specified signature algorithm is not supported by the device.env:Senderter:InvalidArgVal ter:InvalidArgValMismatch of key and signature algorithm not supportedThe specified public key is an invalid input to the specified signature algorithm.env:Senderter:InvalidArgVal ter:InvalidKeyStatusKeyStatus invalid subject invalidThe specified subject is invalid on incomplete.env:Senderter:InvalidArgVal ter:InvalidArgValSubject invalidThe specified subject is invalid or incomplete.env:Senderter:InvalidArgVal ter:InvalidArgValAttribute invalidThe specified subject is invalid or incomplete.env:Senderter:InvalidArgVal ter:InvalidArgValAttribute invalidThe specified subject is invalid or incomplete.env:Receiverter:Action ter:CertificateCreationFailedCertificate creation failed.The generation of a certificate failed.env:Receiverter:InvalidArgVal ter:MaximumNumberOfCertifi catesReachedX509 version not supportedThe request contains extensions that are not supported supportedenv:Receiverter:Action ter:InvalidArgVal ter:NatidArgValX509 version not supportedThe request contains extensions that are not supported supported supportedenv:Recei		ter:InvalidKeyType		of an invalid type.
ter:KeyDeletionFailed         failed.         requested ReyID rated.           env:Receiver         ter:Action         Failure to create a CSR         The generation of the PKCS#10 certification request failed.           env:Sender         ter:InvalidArgVal         Signature algorithm not supported         The specified signature algorithm is not supported by the device.           env:Sender         ter:InvalidArgVal         Mismatch of key and signature algorithm         The specified public key is an invalid input to the specified signature algorithm.           env:Sender         ter:InvalidArgVal         KeyStatus invalid         The specified subject signature algorithm.           env:Sender         ter:InvalidArgVal         KeyStatus invalid         The specified subject is invalid or incomplete.           env:Sender         ter:InvalidArgVal         Subject invalid         The specified attribute is invalid or incomplete.           env:Sender         ter:InvalidArgVal         Attribute invalid         The specified attribute is invalid or incomplete.           env:Sender         ter:InvalidArgVal         dateTime invalid         The specified attribute is invalid.           env:Receiver         ter:Action         Certificate creation failed.         The device does not have enough storage space to store the certificate to be created.           env:Receiver         ter:InvalidArgVal         X509 version not supported         The specified in the	env:Receiver		Deletion of a key	
ter:CSRCreationFailed         PRCS#10 certification request failed.           env:Sender         ter:InvalidArgVal         Signature algorithm not supported         The specified signature algorithm is not supported by the device.           env:Sender         ter:InvalidArgVal         Mismatch of key and signature algorithm is not supported by the device.         The specified public key is an invalid input to the specified signature algorithm.           env:Sender         ter:InvalidArgVal         Mismatch of key and signature algorithm.         The specified subject key is an invalid input to the specified signature algorithm.           env:Sender         ter:InvalidArgVal         KeyStatus invalid         The specified subject is invalid or incomplete.           env:Sender         ter:InvalidArgVal         Subject invalid         The specified attribute is invalid or incomplete.           env:Sender         ter:InvalidArgVal         Attribute invalid         The specified attribute is invalid or incomplete.           env:Sender         ter:InvalidArgVal         Attribute invalid         The specified attribute is invalid or incomplete.           env:Receiver         ter:Action         Certificate creation failed.         The device does not have enough storage space to supported by the device.           env:Receiver         ter:InvalidArgVal         X509 version not supported by the device.           env:Sender         <		ter:KeyDeletionFailed		requested KeyID failed.
ter:CSRCreationFailed         CSR         PKCsRCsP10 certification request failed.           env:Sender         ter:InvalidArgVal ter:UnsupportedSignatureAlgo rithm         Signature algorithm not supported         The specified signature algorithm is not supported by the device.           env:Sender         ter:InvalidArgVal ter:InvalidArgVal         Mismatch of key and signature algorithm         The specified public key is an invalid input to the specified signature algorithm.           env:Sender         ter:InvalidArgVal         KeyStatus invalid         The key with the requested KeyID has an inappropriate status.           env:Sender         ter:InvalidArgVal         Subject invalid         The specified subject is invalid or incomplete.           env:Sender         ter:InvalidArgVal         Attribute invalid         The specified attribute is invalid or incomplete.           env:Sender         ter:InvalidArgVal         Attribute invalid         The specified attribute is invalid or incomplete.           env:Receiver         ter:InvalidArgVal         Attribute invalid         The specified dateTime is invalid.           env:Receiver         ter:Action         Certificate creation failed.         The specified X509 version is upported           env:Sender         ter:InvalidArgVal         X509 version not supported         The specified X509 version is upported           env:Sender         ter:InvalidArgVal         Extensions not supported         <	env:Receiver	ter:Action	Failure to create a	
ter:UnsupportedSignatureAlgo rithmSignature algorithm not supportedalgorithm is not supported by the device.env:Senderter:KeySignatureAlgorithmMis matchMismatch of key and signature algorithm.The specified public key is an invalid input to the specified signature algorithm.env:Senderter:InvalidArgVal ter:InvalidArgValKeyStatus invalidThe key with the requested KeyID has an inappropriate status.env:Senderter:InvalidArgVal ter:InvalidArgValKeyStatus invalidThe specified subject is invalid or incomplete.env:Senderter:InvalidArgVal ter:InvalidArgValAttribute invalid dateTimeThe specified attribute is invalid or incomplete.env:Senderter:InvalidArgVal ter:InvalidArgValAttribute invalid dateTimeThe specified attribute is invalid or incomplete.env:Receiverter:Action ter:CertificateCreationFailedCertificate creation failed.The device does not have enough storage space to store the certificate to be created.env:Senderter:InvalidArgVal ter:UnsupportedX509VersionX509 version not supportedThe request contains extensions not supportedenv:Senderter:InvalidArgVal ter:X509VersionExtensionsMi smatchX509 version not supportedThe request contains extensions not supported by the device.env:Receiverter:Action ter:MaximumNumberOfKeySRea chedMaximum number of keys reachedThe keystore does not have enough storage space to store the key pair that has to be generated.env:Receiverter:InvalidArgVal ter:NalidArgValExtensi		ter:CSRCreationFailed		failed.
ter:UnsupportedSignatureAlgo rithmnot supportedalgorithm is not supported by the device.env:Senderter:InvalidArgVal ter:KeySignatureAlgorithmMis matchMismatch of key and signature algorithm.The specified public key is an invalid input to the specified signature algorithm.env:Senderter:InvalidArgVal ter:InvalidKeyStatusKeyStatus invalid KeyStatus.The key with the requested KeyID has an inappropriate status.env:Senderter:InvalidSubjectSubject invalid ter:InvalidArgVal ter:InvalidArgValThe specified subject is invalid or incomplete.env:Senderter:InvalidArgVal ter:InvalidArgValAttribute invalid dateTimeThe specified datribute is invalid or incomplete.env:Senderter:InvalidArgVal ter:InvalidArgValAttribute invalid dateTimeThe specified dateTime is invalidenv:Receiverter:Action ter:Action ter:CertificateCreationFailedCertificate creation failed.The device does not have enough storage space to store the certificate to be created.env:Senderter:InvalidArgVal ter:InvalidArgValX509 version not supportedThe specified X.509 version is not supported by the device.env:Senderter:InvalidArgVal ter:Vs09VersionExtensionsMi smatchExtensions not supportedThe request contains extensions that are not supported by the device.env:Receiverter:Action ter:MaximumNumberOfKeysRea chedMaximum number of keys reachedThe keystore does not have enough storage space to store the key pair that has to be generated.env:Receiverter:Inval	env:Sender		Signature algorithm	
Iter:KeySignatureAlgorithmMis matchMismatch of key and signature algorithminvalid input to the specified signature algorithmenv:Senderter:InvalidArgVal ter:InvalidArgValKeyStatus invalidThe key with the requested KeyID has an inappropriate status.env:Senderter:InvalidArgVal ter:InvalidArgVal ter:InvalidArgValSubject invalidThe specified subject is invalid or incomplete.env:Senderter:InvalidArgVal ter:InvalidArgVal ter:InvalidArgValAttribute invalid dateTime invalidThe specified dateTime is invalid or incomplete.env:Receiverter:InvalidArgVal ter:CertificateCreationFailedCertificate creation failed.The generation of a certificate failed.env:Receiverter:Action ter:MaximumNumberOfCertific catesReachedCertificates reachedThe device does not have enough storage space to store the certificate to be created.env:Senderter:InvalidArgVal ter:X509VersionExtensionsMi smatchX509 version not supportedThe request contains extensions that are not supported by the device.env:Receiverter:Action ter:X509VersionExtensionsMi smatchExtensions not supportedThe request contains extensions that are not supported by the X.509 version specified in the request.env:Receiverter:Action ter:ActionMaximum number of keys reachedThe keystore does not have enough storage space to store the certificate to be created.env:Senderter:InvalidArgVal ter:ActionExtensions not supportedThe request contains extensions that are not supported by the X.509 versi				
ter:ReySignatureAlgorithmMis matchsignature algorithminvalid input to the specified signature algorithmenv:Senderter:InvalidArgVal ter:InvalidArgValKeyStatus invalidThe key with the requested KeyID has an inappropriate status.env:Senderter:InvalidArgVal ter:InvalidAttributeSubject invalidThe specified subject is invalid or incomplete.env:Senderter:InvalidArgVal ter:InvalidAttributeAttribute invalidThe specified dateTime is invalid or incomplete.env:Senderter:InvalidAttributedateTime invalidThe specified dateTime is invalid.env:Receiverter:Action ter:ActionCertificate creation failed.The device does not have enough storage space to store the certificate to be created.env:Receiverter:InvalidArgVal ter:MaximumNumberOfCertifi catesReachedX509 version not supportedThe request contains extensions not supportedenv:Senderter:InvalidArgVal ter:InvalidArgValExtensions not supportedThe device does not have enough storage space to store the certificate to be created.env:Senderter:InvalidArgVal ter:X509VersionExtensionsMiExtensions not supportedThe request contains extensions that are not supported by the X.509 version specified in the request.env:Receiverter:Action ter:ActionMaximum number of keys reachedThe request contains extensions that are not supported by the X.509 version specified in the request.env:Receiverter:Action ter:ActionMaximum number of keys reachedThe keystore does not have <td>env:Sender</td> <td>-</td> <td>Mismatch of key and</td> <td></td>	env:Sender	-	Mismatch of key and	
ter:InvalidKeyStatusReyStatus invalidKeyD has an inappropriate status.env:Senderter:InvalidArgValSubject invalidThe specified subject is invalid or incomplete.env:Senderter:InvalidAttributeAttribute invalidThe specified attribute is invalid or incomplete.env:Senderter:InvalidAtgVal 				
ter:InvalidKeyStatus         New Status         New Status           env:Sender         ter:InvalidArgVal         Subject invalid         Status.           env:Sender         ter:InvalidArgVal         Subject invalid         The specified subject is invalid or incomplete.           env:Sender         ter:InvalidAtribute         Attribute invalid         The specified attribute is invalid or incomplete.           env:Sender         ter:InvalidAtribute         Attribute invalid         The specified dateTime is invalid.           env:Receiver         ter:Action         Certificate creation failed.         The generation of a certificate failed.           env:Receiver         ter:Action         Maximum number of certificates reached         The specified X.509 version is not supported X509 Version           env:Sender         ter:InvalidArgVal         X509 version not supported X509 version is not supported by the device.           env:Sender         ter:InvalidArgVal         Extensions not supported by the device.           env:Sender         ter:Action         Maximum number of certificate creation failed.           env:Sender         ter:InvalidArgVal         Extensions not supported by the device.           env:Sender         ter:Action         Maximum number of keys reached         The seystore does not have enough storage space to store the key pair that has to be generated.           env:Sender	env:Sender	ter:InvalidArgVal	KevStatus invalid	
ter:InvalidSubjectSubject invalidinvalid or incomplete.env:Senderter:InvalidArgVal ter:InvalidAttributeAttribute invalidThe specified attribute is invalid or incomplete.env:Senderter:InvalidArgVal ter:InvalidDateTimedateTime invalidThe specified dateTime is invalid.env:Receiverter:Action ter:CertificateCreationFailedCertificate creation failed.The generation of a certificate failed.env:Receiverter:Action ter:MaximumNumberOfCertifi catesReachedMaximum number of certificates reachedThe device does not have enough storage space to store the certificate to be created.env:Senderter:InvalidArgVal ter:UnsupportedX509VersionX509 version not supportedThe request contains extensions not supportedenv:Receiverter:InvalidArgVal ter:X509VersionExtensionsMi smatchExtensions not supportedThe request contains extensions not supportedenv:Receiverter:Action ter:ActionMaximum number of supportedThe request contains extensions that are not supportedenv:Senderter:InvalidArgVal ter:ActionExtensions not supportedThe request contains extensions that are not supported by the X.509 version specified in the request.env:Receiverter:Action ter: MaximumNumberOfKeysRea chedMaximum number of keys reachedThe keystore does not have enough storage space to store the key pair that has to be generated.		-		status.
env:Sender         ter:InvalidArgVal         Attribute invalid         The specified attribute is invalid or incomplete.           env:Sender         ter:InvalidAttribute         dateTime invalid         The specified attribute is invalid.           env:Receiver         ter:InvalidDateTime         dateTime invalid         The specified dateTime is invalid.           env:Receiver         ter:Action         Certificate creation failed.         The generation of a certificate failed.           env:Receiver         ter:Action         Certificates reached         The device does not have enough storage space to store the certificate to be created.           ter:Sender         ter:InvalidArgVal         X509 version not supported         The request contains extensions that are not supported by the device.           env:Sender         ter:InvalidArgVal         Extensions not supported by the X.509 version is not supported by the X.509 version stat are not supported by the X.509 version stat are not supported by the X.509 version stat are not supported by the X.509 version specified in the request.           env:Receiver         ter:Action         Maximum number of keys reached         The keystore does not have enough storage space to store the key pair that has to be generated.           env:Receiver         ter:Action         Maximum number of keys reached         The request contains extensions that are not supported by the X.509 version store the key store does not have enough storage space to store the key pair that has to be generated. <td>env:Sender</td> <td>-</td> <td>Subject invalid</td> <td></td>	env:Sender	-	Subject invalid	
ter:InvalidAttributeAttribute invalidinvalid or incomplete.env:Senderter:InvalidArgVal ter:InvalidDateTimedateTime invalidThe specified dateTime is invalid.env:Receiverter:Action ter:CertificateCreationFailedCertificate creation failed.The generation of a certificate failed.env:Receiverter:Action ter:MaximumNumberOfCertific catesReachedMaximum number of certificates reachedThe device does not have enough storage space to store the certificate to be created.ter:Senderter:InvalidArgVal ter:X509VersionX509 version not supportedThe specified X.509 version is not supportedenv:Senderter:Action ter:X509VersionExtensionsMi smatchExtensions not supportedThe request contains extensions that are not supportedenv:Receiverter:Action ter:X509VersionExtensionsMi smatchMaximum number of keys reachedThe request contains extensions that are not supportedenv:Receiverter:Action ter:ActionMaximum number of keys reachedThe keystore does not have enough storage space to store the key pair that has to be generated.env:Receiverter:Action ter: MaximumNumberOfKeysRea chedMaximum number of keys reachedThe keystore does not have enough storage space to store the key pair that has to be generated.	env:Sender	-	Attribute involid	The specified attribute is
ter:InvalidDateTimedate Time invalidinvalid.env:Receiverter:Action ter:CertificateCreationFailedCertificate creation failed.The generation of a certificate failed.env:Receiverter:Action ter:MaximumNumberOfCertific catesReachedMaximum number of certificates reachedThe device does not have enough storage space to store the certificate to be created.ter:Senderter:InvalidArgVal ter:UnsupportedX509VersionX509 version not supportedThe specified X.509 version is not supported by the device.env:Senderter:InvalidArgVal ter:X509VersionExtensionsMi smatchExtensions not supportedThe request contains extensions that are not supported by the X.509 version specified in the request.env:Receiverter:Action ter: MaximumNumberOfKeysRea chedMaximum number of keys reachedThe keystore does not have enough storage space to store the certificateenv:Senderter:Action ter: MaximumNumberOfKeysRea chedMaximum number of keys reachedThe keystore does not have enough storage space to store the key pair that has to be generated.		ter:InvalidAttribute		invalid or incomplete.
ter:InvalidDateTimeInvalid.env:Receiverter:ActionCertificate creation failed.The generation of a certificate failed.env:Receiverter:ActionCertificate creation failed.The device does not have enough storage space to store the certificate to be created.env:Receiverter:InvalidArgVal ter:UnsupportedX509VersionMaximum number of certificates reachedThe device does not have enough storage space to store the certificate to be created.env:Senderter:InvalidArgVal ter:X509VersionExtensionsMi smatchX509 version not supportedThe request contains extensions not supported by the device.env:Receiverter:Action ter:X509VersionExtensionsMi smatchExtensions not supportedThe request contains extensions that are not supported by the X.509 version specified in the request.env:Receiverter:Action ter: MaximumNumberOfKeysRea chedMaximum number of keys reachedThe keystore does not have enough storage space to store the key pair that has to be generated.env:Senderter:InvalidArgValCertificate badThe supplied certificate	env:Sender	ter:InvalidArgVal	dateTime invalid	The specified dateTime is
ter:CertificateCreationFailedCertificate Creation failed.failed.env:Receiverter:Action ter:MaximumNumberOfCertific catesReachedMaximum number of certificates reachedThe device does not have enough storage space to store the certificate to be created.ter:Senderter:InvalidArgVal ter:UnsupportedX509VersionX509 version not supportedThe specified X.509 version is not supported by the device.env:Senderter:InvalidArgVal ter:X509VersionExtensionsMi smatchExtensions not supportedThe request contains extensions that are not supported by the X.509 version specified in the request.env:Receiverter:Action ter: MaximumNumberOfKeysRea chedMaximum number of keys reachedThe keystore does not have enough storage space to supported by the X.509 version specified in the request.env:Senderter:Action ter: MaximumNumberOfKeysRea chedMaximum number of keys reachedThe keystore does not have enough storage space to store the key pair that has to be generated.		ter:InvalidDateTime		invalid.
ter:CertificateCreationFailedfailed.failed.env:Receiverter:ActionMaximum number of certificates reachedThe device does not have enough storage space to store the certificate to be created.ter:Senderter:InvalidArgValX509 version not supportedX509VersionThe specified X.509 version is not supported by the device.env:Senderter:InvalidArgValExtensions not supportedThe request contains extensions that are not supported by the X.509 version specified in the request.env:Receiverter:ActionMaximum number of keys reachedThe keystore does not have enough storage space to supported by the X.509 version specified in the request.env:Receiverter:ActionMaximum number of keys reachedThe keystore does not have enough storage space to store the key pair that has to be generated.env:Senderter:InvalidArgValCertificate badThe supplied certificate	env:Receiver	ter:Action	Certificate creation	
ter:MaximumNumberOfCertific catesReachedMaximum number of certificates reachedenough storage space to store the certificate to be created.ter:Senderter:InvalidArgVal ter:UnsupportedX509VersionX509 version not supportedThe specified X.509 version is not supported by the device.env:Senderter:InvalidArgVal ter:X509VersionExtensionsMi smatchExtensions not supportedThe request contains extensions that are not supported by the X.509 version specified in the request.env:Receiverter:Action MaximumNumberOfKeysRea chedMaximum number of keys reachedThe keystore does not have enough storage space to store the key pair that has to be generated.env:Senderter:InvalidArgValCertificate badThe supplied certificate		ter:CertificateCreationFailed		failed.
ter:MaximumNumberOfCertific catesReachedcertificates reachedenough storage space to store the certificate to be created.ter:Senderter:InvalidArgVal ter:UnsupportedX509VersionX509 version not supportedThe specified X.509 version is not supported by the device.env:Senderter:InvalidArgVal ter:X509VersionExtensionsMi smatchExtensions not supportedThe request contains extensions that are not supported by the X.509 version specified in the request.env:Receiverter:Action MaximumNumberOfKeysRea chedMaximum number of keys reachedThe keystore does not have enough storage space to store the key pair that has to be generated.env:Senderter:InvalidArgValCertificate badThe supplied certificate	env:Receiver	ter:Action	Maximum number of	The device does not have
ter:Senderter:InvalidArgVal ter:UnsupportedX509VersionX509 version not supportedThe specified X.509 version is not supported by the device.env:Senderter:InvalidArgVal ter:X509VersionExtensionsMi smatchExtensions not supportedThe request contains extensions that are not supported by the X.509 version specified in the request.env:Receiverter:Action ter: MaximumNumberOfKeysRea chedMaximum number of keys reachedThe keystore does not have enough storage space to store the key pair that has to be generated.env:Senderter:InvalidArgValCertificate badThe supplied certificate		ter:MaximumNumberOfCertifi		
ter:Senderter:InvalidArgVal ter:UnsupportedX509VersionX509 version not supportedThe specified X.509 version is not supported by the device.env:Senderter:InvalidArgVal ter:X509VersionExtensionsMi smatchExtensions not supportedThe request contains extensions that are not supported by the X.509 version specified in the request.env:Receiverter:Action ter: MaximumNumberOfKeysRea chedMaximum number of keys reachedThe keystore does not have enough storage space to store the key pair that has to be generated.env:Senderter:InvalidArgValCertificate badThe supplied certificate		catesReached		
ter:UnsupportedX509VersionX509 Version indication not supported by the device.env:Senderter:InvalidArgVal ter:X509VersionExtensionsMi smatchExtensions not supportedThe request contains extensions that are not supported by the X.509 version specified in the request.env:Receiverter:Action ter: MaximumNumberOfKeysRea chedMaximum number of keys reachedThe keystore does not have enough storage space to store the key pair that has to be generated.env:Senderter:InvalidArgValCertificate badThe supplied certificate	ter:Sender	ter:InvalidArgVal	X500	
ter:X509VersionExtensionsMi smatch       Extensions not supported       extensions that are not supported by the X.509 version specified in the request.         env:Receiver       ter:Action       Maximum number of keys reached       The keystore does not have enough storage space to store the key pair that has to be generated.         env:Sender       ter:InvalidArgVal       Certificate bad       The supplied certificate				
ter:X509VersionExtensionsMi smatch       Extensions not supported       extensions that are not supported by the X.509 version specified in the request.         env:Receiver       ter:Action       Maximum number of keys reached       The keystore does not have enough storage space to store the key pair that has to be generated.         env:Sender       ter:InvalidArgVal       Certificate bad       The supplied certificate	env:Sender	ter:InvalidArgVal	Extonciono not	The request contains
smatch       supported by the X.509         env:Receiver       ter:Action         ter:       MaximumNumberOfKeysRea         ched       ched         env:Sender       ter:InvalidArgVal				extensions that are not
env:Receiver     ter:Action     Maximum number of keys reached     The keystore does not have enough storage space to store the key pair that has to be generated.       env:Sender     ter:InvalidArgVal     Certificate bad     The supplied certificate		smatch		
env:Receiver       ter:Action       Maximum number of keys reached       The keystore does not have enough storage space to store the key pair that has to be generated.         env:Sender       ter:InvalidArgVal       Certificate bad       The supplied certificate				-
ter:     Maximum number of keys reached     enough storage space to store the key pair that has to be generated.       env:Sender     ter:InvalidArgVal     Certificate bad     The supplied certificate	env:Receiver	ter:Action	Movimum number of	
MaximumNumberOfKeysRea     Store the key pair that has to be generated.       env:Sender     ter:InvalidArgVal     Certificate bad		ter:		enough storage space to
env:Sender ter:InvalidArgVal Certificate bad The supplied certificate		-		
				<u> </u>
	env:Sender		Certificate bad	
device.				

# Table 8: Security configuration service specific fault codes

env:Senderter:InvalidArgVal ter:UnsupportedPublicKeyAlg orithmPublic key algorithm not supportedThe public key algo the public key in the is not supported buddevice.env:Receiverter:Action ter:NoMatchingPrivateKey ter:InvalidArgVal ter:CertificateIDMatching private key not found.The keystore does a key pair with a p that matches the p the uploaded certificate is st the requested CertificateID not appropriateThe cubic key algorithm not supportedenv:Receiverter:InvalidArgVal ter:CertificateIDCertificateID not appropriateNo certificate is st the requested Certificate failed.env:Receiverter:Action ter:CertificateDeletionFailedDeletion of a certificate failed.Deleting the certificate failed.	he certificate by the s not contain private key public key in ificate. ored under rtificateID.
env:Receiver       ter:Action       Matching private key not found.       The keystore does a key pair with a p that matches the p the uploaded certi         env:Sender       ter:InvalidArgVal       CertificateID not a propriate       No certificate is st the requested Certificate is st the requested Certificate certificate is st the requested Certificate certi	orivate key public key in ificate. cored under rtificateID.
ter:NoMatchingPrivateKey       Matching private Key       a key pair with a p         env:Sender       ter:InvalidArgVal       CertificateID not appropriate       No certificate is st         env:Receiver       ter:Action       Deletion of a certificate failed       Deleting the certificate Certificate Certificate failed	orivate key public key in ificate. cored under rtificateID.
Image: Second state of the second s	rtificateID.
ter:CertificateID       appropriate       the requested Cell         env:Receiver       ter:Action       Deletion of a certificateDeletionFailed       Deletion of a certificate failed	
ter:CertificateDeletionFailed certificate failed the requested Certificate	
ter:CertificateDeletionFailed certificate failed the requested Certificate	
	tificateID
env:Sender ter:InvalidArgVal ReferenceExists A reference exists	for the
ter:ReferenceExists object that is to be	eleted.
env:Sender ter:InvalidArgVal CertificationPath At least one certificationPath	cate in the
ter:InvalidCertificationPath invalid correctly signed w public key in the n certificate in the p	vith the next
env:Receiver ter:Action Certification path Creating the certification	ication path
ter:CertificationPathCreationF creation failed.	
env:Sender ter:InvalidArgVal Certification Path ID No certification path	
ter:CertificationPathID invalid under the request certification path I	
env:Receiver ter:Action Cortification nath Deleting the certif	ication path
ter:CertificationPathDeletionF ailed Certification path deletion failed Certification path deletion failed	d .
env:Sender ter:InvalidArgVal The key pair does The key pair that	
ter:NoPrivateKey not contain a private associated with the certificate in the c	
chain does not ha	
any:Receiver ter:Action The maximum nu	e key.
associated private	where
env:Receiver       ter:Action       Maximum number of certification paths received.       The maximum number of certification paths received.         env:Sender       ter:InvalidArgVal       Invalid old       No certification path	key. mber of that may be LS server reached. ath under the
env:Receiver       ter:Action       Maximum number of certification paths received.       The maximum number of certification paths assigned to the The simultaneously is	e key. mber of that may be LS server reached. ath under the tion path ID
env:Receiver       ter:Action       Maximum number of certification paths received.       The maximum number of certification paths received.         env:Sender       ter:InvalidArgVal       Invalid old certification path ID       No certification path ID         env:Sender       ter:OldCertificationPathID       Invalid old certification path ID       No certification path ID	e key. mber of that may be LS server reached. ath under the tion path ID the TLS
env:Receiver       ter:Action       Maximum number of certification paths received.       The maximum number of certification paths received.         env:Sender       ter:InvalidArgVal       Invalid old certification path ID       No certification path ID	e key. mber of that may be LS server reached. ath under the tion path ID the TLS ath is stored der the
env:Receiverter:ActionMaximum number of certification paths received.The maximum number certification paths assigned to the TI simultaneously isenv:Senderter:InvalidArgValInvalid old certification PathIDNo certification path simultaneously isenv:Senderter:OldCertificationPathIDInvalid old certification path IDNo certification path server.env:Senderter:InvalidArgVal ter:NewCertificationPathIDInvalid new certification path IDNo certification path is associated with server.env:Senderter:NewCertificationPathIDInvalid new certification path IDNo certification path is associated with server.env:Receiverter:ActionMaximum number of TL S certification pathsThe maximum number certification paths	e key. mber of that may be LS server reached. ath under the tion path ID the TLS ath is stored der the path ID. mber of
env:Receiverter:ActionMaximum number of certification paths received.The maximum number of certification paths assigned to the TI simultaneously isenv:Senderter:InvalidArgValInvalid old certificationPathIDNo certification path served.env:Senderter:InvalidArgValInvalid old certificationPathIDNo certification path server.env:Senderter:InvalidArgValInvalid old certification path IDNo certification path server.env:Senderter:InvalidArgValInvalid new certification path IDNo certification path server.env:Senderter:InvalidArgValInvalid new certification path IDNo certification path server.env:Receiverter:ActionInvalid new certification path IDNo certification path in the keystore un given certification path in the keystore un given certification path IDenv:Receiverter:ActionMaximum number of TLS certification paths reachedThe maximum number certification path sinultaneously is	e key. mber of that may be LS server reached. ath under the tion path ID the TLS ath is stored der the path ID. mber of that may be LS server reached.
env:Receiverter:ActionMaximum number of certification paths received.The maximum number certification paths assigned to the TH simultaneously isenv:Senderter:InvalidArgVal ter:OldCertificationPathIDInvalid old certification path IDNo certification path server.env:Senderter:InvalidArgVal ter:NewCertificationPathIDInvalid old certification path IDNo certification path server.env:Senderter:InvalidArgVal ter:NewCertificationPathIDInvalid old certification path IDNo certification path given old certification path IDenv:Receiverter:Action ter:NewCertificationPathIDInvalid new certification path IDNo certification path given certification path in the keystore un given certification paths reachedenv:Receiverter:Action ter: MaximumNumberOfTLSCertifiMaximum number of TLS certification paths reachedThe maximum number of TLS certification paths reached	e key. mber of that may be LS server reached. ath under the tion path ID the TLS ath is stored der the path ID. mber of that may be LS server reached. stored

env:Sender	ter:InvalidArgVal		The PKCS#8 data structure	
	ter:BadPKCS8File	Invalid PKCS#8 File	cannot be processed by the device.	
env:Sender	ter:InvalidArgVal ter:DecryptionFailed	Decryption failed	The given data could not be decrypted.	
env:Sender	ter:InvalidArgVal	Public and private key do not match	The supplied private key does not match the supplied public key.	
	ter:PublicPrivateKeyMismatch			
env:Sender	ter:InvalidArgVal ter:BadPKCS12File	Invalid PKCS#12 File	The PKCS#12 data structure cannot be processed by the device.	
env:Receiver	ter:Action	Key length not supported.	The specified key length is not	
	ter:KeyLength		supported by the device.	
env:Receiver	ter:Action	Maximum number of	The device does not have	
	ter:MaximumNumberOfCRLs Reached	CRLs reached	The device does not have enough storage space to store the CRL to be uploaded.	
env:Sender	ter:InvalidArgVal	CRL bad	The supplied CRL cannot be processed by the device.	
	ter:BadCRL			
env:Sender	ter:InvalidArgVal	CRL ID not appropriate	No CRL is stored under the requested CRL ID.	
	ter:CRLID			
env:Receiver	ter:Action	Maximum number of certification path validation policies reached	The device does not have enough storage space to store the certification path validation policy to be created.	
	ter:MaximumNumberOfCertP athValidationPoliciesReached			
env:Sender	ter:InvalidArgVal	Ded cartification noth	The specified certification path validation parameters are invalid.	
	ter:CertPathValidationParame ters	Bad certification path validation parameters		
env:Sender	ter:InvalidArgVal	Certification path validation policy ID not appropriate	No certification path validation policy is stored under the requested certification path validation policy ID.	
	ter:CertPathValidationPolicyID			
env:Receiver	ter:ActionNotSupported	Enabling client authentication failed.	The device does not support	
	ter:EnablingClientAuthenticati onFailed		TLS client authentication, or TLS client authentication is not configured appropriately.	
env:Receiver	ter:Action	Maximum number of TLS certification path validation policies reached.	The maximum number of	
	ter:MaxinumNumberOfTLSCe rtPathValidationPoliciesReach ed		certification path validation policies that may be assigned to the TLS server simultaneously is reached.	
env:Sender	ter:InvalidArgVal	Invalid old	No certification path validation	
	ter:OldCertPathValidationPoli cyID	Invalid old certification path validation policy ID	policy under the given OldCertPathValidationPolicyl D is associated with the TLS server.	

env:Sender	ter:InvalidArgVal ter:NewCertPathValidationPoli cyID	Invalid new certification path validation policy ID	No certification path validation policy under the given NewCertPathValidationPolicyl D is stored in the device's keystore.
env:Receiver	ter:Action ter:MaximumNumberOfDot1X ConfigurationsReached	Maximum configurations reached	The device already has the number of configurations specified by MaximumNumberOfDot1XCo nfigurations
env:Sender	ter:InvalidArgVal ter:Dot1XMethod	Invalid method	A supplied IEEE 802.1X authentication method cannot be processed by the device.
env:Sender	ter:InvalidArgVal ter: Dot1XMethodCombination	Invalid combination of methods	The combination of IEEE 802.1X authentication methods cannot be processed by the device.
env:Sender	ter:InvalidArgVal ter:Dot1XConfigurationID	Invalid configuration ID	The supplied IEEE 802.1X configuration ID cannot be processed by the device.

# 6 Security Considerations

This section is informative.

- Faults and their types shall not disclose sensitive information to an attacker that he could not obtain otherwise.
- For interoperability reasons, sha1WithRSAEncryption as specified in [RFC3279] is mandated as default signature algorithm. However, since the security of the SHA-1 algorithm is under question, this specification mandates that a signature algorithm based on SHA-256, particularly sha256WithRSAEncryption as specified in [RFC 4055], be supported in addition.
- Operations with arguments that need protection against eavesdropping or manipulation shall only be executed over sufficiently protected communication channels.
- It is good practice not to use the same key for different purposes. In order to prevent the device from using the same key for different purposes unnoticedly, this specification mandates that all keys in the keystore be distinct.
- Private keys must be protected against disclosure to unauthorized parties. If a private key is uploaded in an encrypted PKCS#8 or PKCS#12 structure, the passphrase that is used to encrypt the structure must be uploaded to the device over a communication channel that is protected against eavesdropping in order to preserve the confidentiality of the private key. Moreover, the confidentiality of the uploaded private key depends on the strength of the encryption passphrase. It is therefore strongly recommended to use random passwords with sufficient length.
- In general, externally generated keys must be regarded less trustworthy than keys that are generated by the device because the probability of being disclosed to an attacker is higher for an externally generated key than for an internally generated key. A client may determine whether a key was generated by the device from the *externallyGenerated* attribute of the key.
- While new specifications should be based on [PKCS#5 v2.0] or higher, adoption of this standard is still limited. Therefore, this specification intends to balance security and interoperability by mandating cryptographic algorithms based on [PKCS#5 v1.5] as interoperability baseline while strongly encouraging the use of [PKCS#5 v2.0] or

higher. Future versions of this specification or specifications referring to this specification may mandate additional cryptographic algorithms.

- Although PKCS#8 [RFC 5208] is widely used for exchanging cryptographic keys, this specification is based on the successor standard [RFC 5958], particularly in order to incorporate both private key and public key in the same data structure.
- The default certification path validation policy is designed as a permissive interoperability baseline based on the certification path validation algorithm defined in [RFC 5280].
- CRLs can be expected to be available from virtually any CA as a source of revocation information. The benefit of OCSP [RFC 6960] as a means to obtain revocation information is increasingly under question, since a man-in-the-middle attacker blocking OCSP traffic combined with a permissive validator that silently accepts certificates for which no revocation is available limits the effective security gain of using OCSP. Therefore, this specification mandates support for CRLs as interoperability baseline and leaves other revocation information sources to future versions.
- Devices may be required to use different trust anchors for different security features. Therefore, trust in a certificate is indicated as part of a certification path validation policy rather than globally, e.g., with an attribute of the X509Certificate data type.
- [RFC 5280], Sect. 6.1.4 (k) mandates that every certificate in a certification path except for the end entity certificate must be verified to be a CA certificate. For X.509 version 3 certificates, this is verified through the CA attribute in the basic constraints extension. For X.509 version 1 and 2 certificates, this information must be supplied by out-of-band mechanisms. Within the scope of this specification, the only means to obtain this information is the trust anchor information contained in the certification path validation algorithm. Therefore, the default certification path validation policy mandates that the certification path validation algorithm defined in Sect. 4.2.4 consider all certificates that are not marked as trust anchor as non-CA certificates.
- When configuring IEEE 802.1X, it is usually necessary to upload a password to the device's keystore. This should be done either on a private network (e.g., using a direct network connection between a laptop and a device) or using TLS (SSL) on the device to encrypt client / device traffic.

# 7 Design Rationale

This section is informative.

# 7.1 General Design Goals

The Security Configuration Service is designed for modularity and extensibility. Therefore, each security feature is encapsulated in a separate port type within the service. Later revisions of this specification may add port types to enhance the Security Configuration Service by additional security features.

Within a security feature, capabilities indicate support for sub-features and configuration options. Later revisions of this specification may add additional sub-features to existing features and identify them by additional capabilities.

Port types and capabilities enable devices to support well-defined subsets of this specification and to communicate this information to clients effectively.

# 7.2 Keystore

The keystore design assumes that passphrases are chosen by clients. Therefore, an operation for retrieving passphrases from a device is deliberately omitted. If client loses a previously uploaded passphrase, the client should create a new passphrase, upload the new passphrase to the device, and delete the old passphrase from the device.

This specification deliberately deviates from the terminology in PKCS#8 and PKCS#12 by using the term 'passphrase' instead of 'password' in order to avoid confusion with the password that is assigned to ONVIF device users and the corresponding API in the ONVIF Device Management Service.

The keystore design is based on the rationale that an RSA key pair is a special type of key pair and a key pair is a special type of key. Therefore, key-related operations in the keystore deliberately refer to the most generic possible type in this hierarchy. For example, the DeleteKey operation (see Sect. 5.2.6.2.6) refers to a key instead of a key pair or even an RSAKeyPair because it is applicable to all keys. On the other hand, the GetPrivateKeyStatus command refers to a key pair instead of a key, since this command is not meaningful for a key that is not a key pair, e.g., a symmetric key.

While this revision of the keystore specification only supports RSA key pairs as key pairs, later revisions of this specification may add other types of key pairs or symmetric keys as special types of keys.

Some interactions with the keystore, e.g., retrieving the private key for a public key that is contained in a certificate, are required device-internally, but need not be accessible to clients and may even, as in the above example, imply a security risk when made available outside the device. Such operations are therefore deliberately omitted from this specification.

The certificate-based client authentication specification intends to balance security concerns, interoperability, and implementation effort in order to facilitate adoption. Therefore, the certification path validation algorithm defined in [RFC 5280] serves as interoperability baseline. The parameter values in the default certification path validation policy have been selected such that widely used implementations of the certification path validation algorithm can be used in their default configurations as much as permitted by the objective to provide an acceptable security baseline.

At the same time, more fine grained customization of the default certification path validation behavior in future versions of this specification is enabled by an extensible CertValidationPolicyParameters data type and capabilities that indicate which configuration options a device supports. As an example, checking for the TLS WWW client authentication key usage extension in client certificates is included in this specification, which can be implemented with moderate effort on the device side (e.g., with the OpenSSL option –purpose sslclient). Customization options for other parameters of the certification path validation algorithm are deliberately left to future versions of this specification in order to limit the required initial implementation effort.

In order to facilitate future extensions of this specification, the number of certification path validation policies that may be assigned to the TLS server simultaneously is not limited, but the certification path validation behavior is unspecified if more than one policy is assigned to the TLS server at the same time. Therefore, devices implementing this specification should limit the number of simultaneously assigned policies to one.

#### 7.3 TLS Server

This revision of the Security Configuration Service Specification allows to manage assignments of certification paths to the TLS server on a device. It is permitted that a TLS server presents different certification paths to different clients, therefore more than one certification path may be assigned simultaneously to the TLS server to use as a server certificate.

All other configuration of the TLS server on a device is outside the scope of this specification revision and may be addressed by later revisions of this document.

Rev.	Date	Editor	Changes
1.0	Aug - 2013	Dirk Stegemann	Initial version
1.0.1	Dec - 2013	Michio Hirai, Dirk Stegemann	Change Request 1219, 1220 1222, 1267, 1271, 1272, 1277
1.0.2	June - 2014	Dirk Stegemann, Stefan Andersson	Change Request 1268, 1276, 1349, 1350, 1351, 1352, 1376, 1377, 1378, 1379, 1380, 1381, 1382, 1390
1.1	Dec - 2014	Dirk Stegemann	Change Request 1528, 1529, 1530, 1531, 1532, 1533, 1534, 1535, 1536, 1543, 1554
1.2	Jun - 2015	Dirk Stegemann	Change Request 1552, 1555, 1565, 1580, 1583, 1590, 1615, 1616, 1617, 1618, 1619 Added certificate-based client authentication
1.3	Feb-2016	Stefan Andersson Steve Wolf	Added IEEE 802.1X configuration
	Mar-2017	Hans Busch	Change Request 1843
18.06	Jun-2018	Hiroyuki Sano	Change Request 2240, 2259
18.12	Dec-2018	Steve Wolf	Change Request 2262, 2308

# Annex A. Revision History