ONVIF™ Advanced Security Service Specification

Version 1.2 June 2015



© 2008-2015 by ONVIF: Open Network Video Interface ForumInc.. All rights reserved.

Recipients of this document may copy, distribute, publish, or display this document so long as this copyright notice, license and disclaimer are retained with all copies of the document. No license is granted to modify this document.

THIS DOCUMENT IS PROVIDED "AS IS," AND THE CORPORATION AND ITS MEMBERS AND THEIR AFFILIATES, MAKE NO REPRESENTATIONS OR WARRANTIES, EXPRESS OR IMPLIED, INCLUDING BUT NOT LIMITED TO, WARRANTIES OF MERCHANTABILITY, FITNESS FOR A PARTICULAR PURPOSE, NON-INFRINGEMENT, OR TITLE; THAT THE CONTENTS OF THIS DOCUMENT ARE SUITABLE FOR ANY PURPOSE; OR THAT THE IMPLEMENTATION OF SUCH CONTENTS WILL NOT INFRINGE ANY PATENTS, COPYRIGHTS, TRADEMARKS OR OTHER RIGHTS.

IN NO EVENT WILL THE CORPORATION OR ITS MEMBERS OR THEIR AFFILIATES BE LIABLE FOR ANY DIRECT, INDIRECT, SPECIAL, INCIDENTAL, PUNITIVE OR CONSEQUENTIAL DAMAGES, ARISING OUT OF OR RELATING TO ANY USE OR DISTRIBUTION OF THIS DOCUMENT, WHETHER OR NOT (1) THE CORPORATION, MEMBERS OR THEIR AFFILIATES HAVE BEEN ADVISED OF THE POSSIBILITY OF SUCH DAMAGES, OR (2) SUCH DAMAGES WERE REASONABLY FORESEEABLE, AND ARISING OUT OF OR RELATING TO ANY USE OR DISTRIBUTION OF THIS DOCUMENT. THE FOREGOING DISCLAIMER AND LIMITATION ON LIABILITY DO NOT APPLY TO, INVALIDATE, OR LIMIT REPRESENTATIONS AND WARRANTIES MADE BY THE MEMBERS AND THEIR RESPECTIVE AFFILIATES TO THE CORPORATION AND OTHER MEMBERS IN CERTAIN WRITTEN POLICIES OF THE CORPORATION.

CONTENTS

1	Scope	9	4
2	Norma	ative References	4
3	Terms	s and Definitions	6
	3.1	Definitions	6
	3.2	Abbreviations	6
	3.3	Namespace	7
4	Overv	riew	8
	4.1	General Structure	8
	4.2	Certificate-based Client Authentication	8
	4.2.1	Overview	8
	4.2.2		
	4.2.3	·	
	4.2.4 4.2.5		
	4.2.5		
	4.2.7		
_			
5		nced Security Service	13
	5.1	General Structure	
	5.2	Keystore	
	5.2.1		
	5.2.2		
	5.2.3 5.2.4	•	
	5.2.5		
	5.2.6	,	
	5.3	TLS Server	
	5.3.1 5.3.2		
		•	
	5.4	Capabilities	
	5.4.1 5.4.2		
	5.4.2		
	5.4.4		
	5.5 5.5.1	Events Key Status	
		•	
	5.6	Service specific data types	
	5.7	Service specific fault codes	57
6	Secur	rity Considerations	60
7	Desig	n Rationale	61
	7.1	General Design Goals	61
	7.2	Keystore	61
	7.3	TLS Server	62
Aı	nnex A.	Revision History	63

1 Scope

This document defines the web service interface for ONVIF Advanced Security Features such as a keystore and a TLS server on an ONVIF device.

Web service usage is outside of the scope of this document. Please refer to the ONVIF core specification.

2 Normative References

ONVIF Core Specification

http://www.onvif.org/specs/core/ONVIF-Core-Specification-v260.pdf

ONVIF Device Management Service

http://www.onvif.org/specs/core/ONVIF-Core-Specification-v250.pdf

RFC 2246 The TLS Protocol Version 1.0

http://www.ietf.org/rfc/rfc2246.txt

RFC 2898 PKCS#5 Password-based Cryptography Specification v2.0

http://www.ietf.org/rfc/rfc2898.txt

RFC 2986 PKCS #10: Certification RequestSyntaxSpecification Version 1.7

http://www.ietf.org/rfc/rfc2986.txt

RFC 3279 Algorithms and Identifiers for the Internet X.509 Public Key Infrastructure Certificate and Certificate Revocation List (CRL) Profile

http://www.ietf.org/rfc/rfc3279.txt

RFC 3447 Public Key Cryptography Standards #1: RSA Cryptogaphy Specifications Version 2.1

http://www.ietf.org/rfc/rfc3447.txt

RFC 4055 Additional Algorithms and Identifiers for RSA Cryptography for use in the Internet X.509 Public Key Infrastructure Certificate and Certificate Revocation List (CRL) Profile

http://www.ietf.org/rfc/rfc4055.txt

RFC 4346 The Transport Layer Security (TLS) Protocol Version 1.1

http://www.ietf.org/rfc/rfc4346.txt

RFC 5208 Public-Key Cryptography Standards (PKCS) #8: Private-Key Information Syntax Specification v1.2

http://www.ietf.org/rfc/rfc5208.txt

RFC 5280 Internet X.509 Public Key Infrastructure Certificate and Certificate Revocation List (CRL) Profile

http://www.ietf.org/rfc/rfc5280.txt

RFC 5958 Asymmetric Key Packages

http://www.ietf.org/rfc/rfc5958.txt

RFC 5959 Algorithms for Asymmetric Key Package Content Type

http://www.ietf.org/rfc/rfc5959.txt

Unified Modeling Language (UML)

http://www.omg.org/spec/UML>

PKCS#5 Password-based Encryption Standard v1.5, RSA Laboratories, 1993

PKCS#12: Personal Information Exchange Syntax v1.0, RSA Laboratories, 1999

3 Terms and Definitions

3.1 Definitions

Alias An alias is a name for an object on the device that is chosen by the

client and treated transparently by the device.

Certificate A certificate as used in this specification binds a public key to a subject

entity. The certificate is digitally signed by the certificate issuer (the

certification authority) to allow for verifying its authenticity.

Certification Authority

A certification authority is an entity that issues certificates to subject

entities.

Certification

A certification path is a sequence of certificates in which the signature of Path

each certificate except for the last certificate can be verified with the

subject public key in the next certificate in the sequence.

Certificate Revocation List

A certificate revocation list is a digitally signed list of IDs of certificates

that have been revoked by the issuing CA.

Digital Signature

A digital signature for an object allows to verify the object's authenticity, i.e., to check whether the object has in fact been created by the signer

and has not been modified afterwards. A digital signature is based on a key pair, where the private key is used to create the signature and the

public key is used for verification of the signature.

A key is an input to a cryptographic algorithm. Sufficient randomness of Key

the key is usually a necessary condition for the security of the algorithm.

This specification supports RSA key pairs as keys.

A key that consists of a public key and (optionally) a private key. Key Pair

Passphrase A secret string that is shared between two or more parties. A passphrase

may be used to derive keys.

RSA key pair A key pair that is accepted as input by the RSA algorithm.

TLS Server TLS-enabled HTTP Server (HTTPS)

3.2 Abbreviations

CA Certification Authority

CRL Certificate Revocation List

CSR Certificate Signing Request (also called Certification Request)

MAC Message Authentication Code

ONVIF Open Network Video Interface Forum

SHA Secure Hashing Algorithm

TLS Transport Layer Security

3.3 Namespace

This document references the following namespaces:

Prefix	Namespace URI
env	http://www.w3.org/2003/05/soap-envelope
tas	http://www.onvif.org/ver10/advancedsecurity/wsdl
ter	http://www.onvif.org/ver10/error
tt	http://www.onvif.org/ver10/schema
xs	http://www.w3.org/2001/XMLSchema

4 Overview

4.1 General Structure

This specification covers the following advanced security features:

- Keys and certificates management interface (keystore)
- TLS server configuration interface

Basic security features such as user authentication based on WS UsernameToken and HTTP Authentication as well as a default access policy are specified in the [ONVIF Core Specification] as part of the device management service.

WSDL for the Advanced Security service is specified in http://www.onvif.org/ver10/advancedsecurity/wsdl/advancedsecurity.wsdl.

All sections in this specification are normative unless explicitly marked as informative.

4.2 Certificate-based Client Authentication

4.2.1 Overview

A client may be authenticated based on a certification path that it presents to the server, e.g., a TLS client is authenticated by a TLS server.

The certificate-based authentication is performed according to a certification path validation algorithm that enforces a certification path validation policy. A certification path validation policy contains at least one trust anchor (in the form of a certificate) that the device shall assume to be correct. Furthermore, a certification path validation policy contains sources of revocation information to be considered when determining whether a certificate in question has been revoked. This specification uses CRLs as sources of revocation information, while future versions may include additional sources.

A certificate revocation list (CRL) contains certificates that have been revoked by the issuing CA. Therefore, the private key corresponding to the public key in a revoked certificate shall be considered compromised.

4.2.2 Certification path validation

This section defines an algorithm to validate a certification path that is, e.g., supplied by an ONVIF client to an ONVIF device.

Algorithm input:

- 1. Certification path c₁,...,c_m
- 2. Current date and time
- 3. Certification path validation policy

Algorithm output:

• valid if the certification path is considered valid, invalid otherwise.

Algorithm steps:

- 1. Construct all prospective certification paths $c_1,...,c_n$ from the input certification path $c_1,...,c_m$ as specified in Sect. 4.2.3. If no prospective certification path can be constructed from the input certification path, return *invalid*.
- 2. For all prospective certification paths c₁,...,c_n
 - a. Determine whether $c_1,...,c_n$ is valid by applying the algorithm defined in Sect. 4.2.4 with inputs

- Prospective certification path c₁,...,c_n
- · Current date and time
- Certification path validation policy
- b. If $c_1,...,c_n$ is valid, output valid.
- 3. Output invalid.

A device that supports certification path validation as defined in this specification shall implement this algorithm.

4.2.3 Construct Prospective Certification Paths

This section defines an algorithm to construct prospective certification paths from an input certification path as indicated by the certification path validation policy.

Algorithm input:

- 1. Certification path $c_1,...,c_m$
- 2. Certification path validation policy

Algorithm output:

- 1. Prospective certification paths $c_1,...,c_n$ if at least one prospective certification path exists.
- 2. NULL if no prospective certification path exists.

Algorithm steps:

- 1. For all i in $\{1,...,m\}$ such that c_i is considered a trust anchor according to the certification path validation policy, add $c_1,...,c_i$ to the set of prospective certification paths.
- 2. Determine all certification path extensions $c_{m+1},...,c_n$ such that
 - for all c_i with i in {m+1,...n-1}, the issuer of c_i is the subject of c_{i+1}
 - c_n is considered a trust anchor according to the certification path validation policy
- 3. Add all extended certification paths $c_1,...,c_m,c_{m+1},...,c_n$ to the set of prospective certification paths.
- 4. Return the set of prospective certification paths.

4.2.4 Validate Prospective Certification Path

This section defines an algorithm to validate a prospective certification path.

Algorithm input:

- 1. Prospective certification path c₁,...,c_n
- 2. Current date and time t
- 3. Certification path validation policy

Algorithm output:

• *True* if certification path is considered valid under the certification path validation policy, *false* otherwise.

Algorithm steps:

- 1. Execute the algorithm specified in [RFC 5280], Sect. 6.1, with inputs
 - a. Prospective certification path c_n,...,c₁
 - b. Current date and time t
 - c. User-initial-policy-set as defined in the certification path validation policy
 - d. *Initial-policy-mapping-inhibit* as defined in the certification path validation policy
 - e. Initial-explicit-policy as defined in the certification path validation policy
 - f. Initial-any-policy-inhibit as defined in the certification path validation policy
 - g. Initial-permitted-subtrees as defined in the certification path validation policy
 - h. Initial-excluded-subtrees as defined in the certification path validation policy
- 2. If the output of step (1) contains a success indication, return *true*. Otherwise, return *false*.

For determining the revocation status of a given certificate *cert* (Step (3) in [RFC 5280, Sect. 6.1.3]) in Step (1), the device shall use the algorithm defined in Sect. 4.2.5 with inputs

- a. Certificate := cert
- b. Certification path validation policy

In order to determine whether an X.509 version 1 or version 2 certificate is a CA certificate as required in [RFC 5280], Sect. 6.1.4, step (k), the device shall use the source specified in the cA-information-source-for-v1-and-v2 information of the certification path validation policy.

4.2.5 Determine Certificate Revocation Status

Algorithm input:

- 1. Certificate cert
- 2. Certification path validation policy

Algorithm output:

- REVOKED if certificate is considered revoked.
- UNREVOKED if certificate is considered to have been released from hold.
- UNDERTERMINED if the certificate is considered neither revoked nor released from hold.

Algorithm steps:

- 1. For all CRLs / that shall be considered according to the certification path validation policy, execute the CRL validation algorithm defined in [RFC 5280], Sect. 6.3 with inputs
 - a. Certificate := the certificate cert
 - b. use-deltas as defined in the certification path validation policy
- 2. For all other sources of revocation information to be considered according to the certification path validation policy, determine the revocation status of the certificate *cert* based on the certification path validation policy.

3. Combine the outputs of steps (1) and (2) as specified by the certification path validation policy and output the result.

4.2.6 Certification Path Validation Policy

4.2.6.1 Certification Path Validation Algorithm Parameters

By default, a device shall use the values defined in Table 1 for the algorithm parameters defined in [RFC 5280, Sect. 6.1.1] for the certification path validation algorithm defined in Sect. 4.2.4.

Table 1: Default parameter values for the certification path validation algorithm

Parameter	Default Value	Default Value Semantics
User-initial-policy-set	Any-policy	The device is not concerned about certificate policy.
Initial-policy- mapping-inhibit	0	Policy mapping is not inhibited.
Initial-explicit-policy	0	The prospective certification path does not have to be valid for at least one certificate policy in the user-initial-policy-set
Initial-any-policy- inhibit	0	The any-policy identifier, if asserted in a certificate, does not have to be ignored
Initial-permitted- subtrees	(not specified)	No restrictions on the subtree within which all subject names in every certificate in the prospective certification path must fall.
Initial-excluded- subtrees	(not specified)	No restrictions on the subtree within which no subject names in any certificate in the prospective certification path may fall.
cA-information- source-for-v1-and-v2	None	The device shall consider X.509 version 1 and version 2 certificates as non-CA certificates.

4.2.6.2 Revocation Status Checking

By default, a device shall use the parameter values defined in Table 2 for the parameters defined in [RFC 5280, Sect. 6.1.1] for the CRL-based certificate revocation status checking algorithm defined in Sect. 4.2.5.

Table 2: Default parameter values for the revocation status checking algorithm

Parameter	Default Value	Default Value Semantics
Use-deltas	False	Delta CRLs, if available, are applied to CRLs.
Relevant-reason-codes	All- reasons	The device considers a certificate revoked if it has been revoked for any reason defined in [RFC 5280].

By default, a device shall consider all trusted sources of revocation information that it has access to when determining the revocation status of a certificate. The device shall consider the certificate in question revoked if and only if at least one such source indicates that the certificate in question is revoked. If one such source is unavailable, the device shall behave as if this source had provided the reply UNDETERMINED.

A device shall consider at least the CRLs that are present in the keystore of the device.

By default, certificates that are considered revoked shall not be included in prospective certification paths.

4.2.6.3 Trust Anchors

The trust anchors assigned to the certification path validation policy shall be used as trust anchor input to the certification path validation algorithm specified in Sect. 4.2.4.

4.2.6.4 Certificate Repository for constructing Certification Paths

By default, the certification path validation algorithm specified in Sect. 4.2.2 shall consider all certificates in the keystore on the device when constructing prospective certification paths.

4.2.6.5 Specific certification path validation parameters

Table 3 defines additional certification path validation parameters.

Table 3: Specific certification path validation parameters

Parameter	Default Value	Default Value Semantics
RequireTLSWWWClientAuthExtendedKeyUsage	False	If true, a TLS server shall only allow TLS clients to connect that present a client certificate containing the Require WWW client auth extended key usage extension as specified in RFC 5280, Sect. 4.2.1.12.

4.2.7 Validate CRLs

By default, the device shall use the following algorithm to obtain and validate the certification path for a CRL issuer in Step (f) of the CRL processing algorithm defined in [RFC 5280, Sect. 6.3.3].

Algorithm input:

- 1. CRL /
- 2. Certification path validation policy

Algorithm output: valid if the CRL is considered valid, invalid otherwise

Algorithm steps:

- 1. Let c₁,...,c_m denote the certificates in the certificate repository for constructing certification paths as defined by the certification path validation policy that contain the issuer of *I* as subject.
- 2. For each certificate ci

- a. Execute the certification path validation algorithm defined in Sect. 4.2.2 with input
 - The certification path with c_i as the only certificate in the path
 - · Current time and date
 - · Certification path validation policy
- b. If c_i is valid, verify the signature of the CRL with the subject public key in c_i.
- c. If the signature verification was successful, return valid.
- 3. Return invalid.

5 Advanced Security Service

5.1 General Structure

This section covers the security features

- Keystore
- TLS server

The design and data model of the ONVIF Advanced Security Service is reflected in Figure 1.

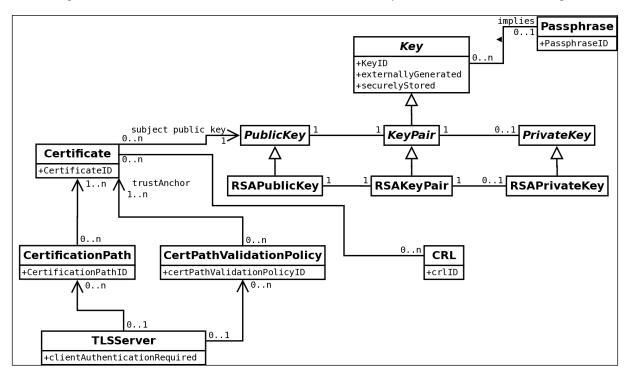


Figure 1 ONVIF Advanced Security Service [UML] Class Diagram

5.2 Keystore

5.2.1 Elements of the Keystore

The keystore security feature handles the storage and management of passphrases, keys, and certificates on an ONVIF device.

The keystore specified in this document supports passphrases, keys, key pairs, which are a particular type of key, RSA key pairs, which are a particular type of key pairs, certificates, certification paths, certificate revocation lists, and certification path validation policies.

The boolean attribute *externallyGenerated* of a key shall be true if and only if the key was generated outside the device.

The boolean attribute *securelyStored* of a key shall be true if and only if the key is stored in a specially protected hardware component (e.g., a trusted platform module) inside the device.

5.2.2 Unique Identifiers

An ID is used to uniquely identify objects of a particular type in the keystore on a device, i.e., no two objects of the same type shall have the same ID at any time.

Passphrases in the keystore shall be uniquely identified by passphrase IDs, keys shall be uniquely identified by key IDs, certificates shall be uniquely identified by certificate IDs, certification paths in the keystore shall be uniquely identified by certification path IDs, certificate revocation lists shall be uniquely identified by certificate revocation list IDs, and certification path validation policies shall be uniquely identified by certification path validation policy IDs.

It shall be noted that while IDs within a specific type shall be unique, no requirement exists for the uniqueness of IDs across different types. For example, there may be a key and a certificate in the keystore that share the same ID.

Devices may assign the ID of a deleted identified object to another, subsequently generated object. However, devices should avoid re-using IDs as long as possible to avoid race conditions on the client side.

A client may supply an alias for passphrases, keys, certificates, certification paths, certificate revocation lists, and certification path validation policies upon creation, e.g., to facilitate recognizing the created object at a later time. The device shall treat such aliases as unstructured data.

5.2.3 Uniqueness of Objects in the Keystore

A device shall allow multiple copies of the same passphrase to be present in the keystore under different IDs simultaneously.

A device shall allow multiple copies of the same certificate and multiple copies of the same certification path to be present in the keystore under different IDs, respectively.

A device shall allow multiple copies of the same certificate revocation list to be present in the keystore under different IDs, respectively.

A device shall allow multiple copies of the same certification path validation policy to be present in the keystore under different IDs, respectively.

A device shall not allow multiple copies of the same key to be present in the keystore simultaneously.

5.2.4 Referential Integrity

The keystore design relies on associations between

- · Keys, especially key pairs, and certificates
- Public keys and private keys in key pairs
- Certificates and certification paths
- Keys and security features
- · Certificates and security features

- Certification path validation policies and certificates
- · Certificate revocation lists and certificates
- Certification path validation policies and security features

A device shall enforce the following referential integrity rules for delete operations:

- A key shall not be deleted if it is referenced by a certificate or a security feature.
- A certificate shall not be deleted if it is referenced by a certification path, a certificate revocation list, a certification path validation policy, or a security feature.
- A certification path shall not be deleted if it is referenced by a security feature.
- A certification path validation policy shall not be deleted if it is referenced by a security feature.

This integrity rule may be enforced by the following mechanism. Reference counters are maintained for keys, certificates and certification paths. Each time a reference to an object of these types is added, e.g., by associating a certificate to a key pair or assigning a key pair or certificate to a security feature, the reference counter of the object is incremented. Conversely, if a reference to an object is deleted, the reference counter of the referenced object is decremented. Deleting a key, certificate, or certification path is only permitted if the corresponding reference counter is equal to zero.

A device shall enforce the following referential integrity rules for update operations:

- A key shall not be updated if it is referenced by a certificate or a security feature.
 However, a private key may be added to an existing key pair if the private key
 matches the public key in the key pair. If a private key is about to be added to a key
 pair that already contains the private key to be added, the adding operation shall have
 no effect.
- A certificate shall not be updated if it is referenced by a certification path, a certificate revocation list, a certification path validation policy, or a security feature.
- A certification path validation policy shall not be updated if it is referenced by a security feature.

This specification omits APIs for modifying keys or certificates. If a key or certificate is to be updated, it has to be deleted and newly generated with the updated information. If other API exists that allows for modification of keys or certificates, special care shall be taken in order not to break the referential integrity rule.

A device shall enforce the following invariants:

- The private key and the public key in an asymmetric key pair in the keystore shall always match, i.e., the asymmetric operation under the public key is the inverse of the corresponding operation under the private key.
- The public key in a certificate in the keystore and the public key in an associated key pair in the keystore shall always be equal for all associated key pairs.

5.2.5 Key Status

A key in the keystore is always in exactly one of the following states:

- ok (The key is ready to be used)
- *generating* (The key is being generated and not yet ready for use)

• corrupt (The key is corrupt and shall not be used, e.g., because it was not properly generated or a hardware fault corrupted a key that was ready to be used)

5.2.6 Keystore Operations

5.2.6.1 Passphrase Management

5.2.6.1.1 Upload Passphrase

This operation uploads a passphrase to the keystore of the device.

Passphrases are uniquely identified using passphrase IDs. The device shall generate a new passphrase ID for the uploaded passphrase.

If the command was successful, the device shall return the ID of the uploaded passphrase.

If the device does not have enough storage capacity for storing the passphrase to be uploaded, the device shall produce a maximum number of passphrases reached fault and shall not upload the supplied passphrase.

If the device cannot process the passphrase to be uploaded, the device shall produce a BadPassphrase fault and shall not upload a passphrase.

Table 4: UploadPassphrase command

UploadPassphrase		Access Class: WRITE_SYSTEM
Message name	Description	
UploadPassphraseRequest	upload a pas	e contains a request for the device to sphrase to the keystore. sphrase [1][1] sphraseAlias [0][1]
UploadPassphraseResponse	uploaded pas	e contains the ID of the successfully ssphrase. selD PassphraseID [1][1]
Fault codes	Description	
env:Receiver ter:Action ter:MaximumNumberOfPassphrasesReached		loes not have enough storage space to sphrase to be uploaded.
env:Sender ter:InvalidArgVal ter:BadPassphrase	The supplied device.	passphrase cannot be processed by the

5.2.6.1.2 Get All Passphrases

This operation returns information about all passphrases that are stored in the keystore of the device.

This operation may be used, e.g., if a client lost track of which passphrases are present on the device.

If no passphrase is stored on the device, the device shall return an empty list.

Table 5: GetAllPassphrases command

GetAllPassphrases		Access Class: READ_SYSTEM_SECRET	
Message name	Description		
		ntains a request for the device to return information ases in the keystore. nessage.	
GetAllPassphrasesResponse	keystore.	ribute PassphraseAttribute [0][unbounded]	
Fault codes Description			
No command-spe		ecific fault codes.	

5.2.6.1.3 Delete Passphrase

This operation deletes a passphrase from the keystore of the device.

Passphrases are uniquely identified using passphrase IDs. If no passphrase is stored under the requested passphrase ID in the keystore, a device shall produce an invalid passphrase ID fault. If there is a passphrase under the requested passphrase ID stored in the keystore and the passphrase could not be deleted, a device shall produce a passphrase deletion failed fault.

After a passphrase is successfully deleted, the device may assign its former ID to other passphrases.

Table 6: DeletePassphrase command

DeletePassphrase		Access Class: UNRECOVERABLE	
Message name	Description		
DeletePassphraseRequest This message contains a r from the keystore. tas:PassphraseID Passph		request for the device to delete a passphrase	
DeletePassphraseResponse	This is an empty message.		
Fault codes	Description		
env:Receiver ter:Action ter:PassphraseDeletionFailed	Deleting the passphrase with the requested PassphraseID failed.		
env:Sender ter:InvalidArgVal ter:PassphraseID	No passphrase is stored u	under the requested PassphraseID.	

5.2.6.2 Key Management

5.2.6.2.1 Create RSA Key Pair

This operation triggers the asynchronous generation of an RSA key pair of a particular keylength (specified as the number of bits) as specified in [RFC 3447], with a suitable key

generation mechanism on the device. Keys, especially RSA key pairs, are uniquely identified using key IDs.

If the device does not have not enough storage capacity for storing the key pair to be created, the maximum number of keys reached fault shall be produced and no key pair shall be generated. Otherwise, the operation generates a keyID for the new key and associates the generating status to it. Immediately after key generation has started, the device shall return the keyID to the client and continue to generate the key pair. The client may query the device with the GetKeyStatus operation (see Sect. 5.2.6.2.3) whether the generation has finished. The client may also subscribe to Key Status events (see Sect. 5.5.1) to be notified about key status changes.

The device also returns a best-effort estimate of how much time it requires to create the key pair. A client may use this information as an indication how long to wait before querying the device whether key generation is completed.

After the key has been successfully created, the device shall assign it the *ok* status. If the key generation fails, the device shall assign the key the *corrupt* status.

Table 7:CreateRSAKeyPair command

CreateRSAKeyPair		Access Class: WRITE_SYSTEM
Message name	Description	
CreateRSAKeyPairRequest	This message contains a request for the device to generate an RSA key pair (i.e., a public and a private key). xs:nonNegativeInteger KeyLength [1][1] xs:string Alias [0][1]	
CreateRSAKeyPairResponse	This message contains the key ID of the key pair being generated. tas:KeyID KeyID [1][1] xs:duration EstimatedCreationTime[1][1]	
Fault codes	Description	
env:Receiver ter:Action ter:MaximumNumberOfKeysReached	The keystore does the key pair that ha	not have enough storage space to store s to be generated.
env:Sender ter:InvalidArgVal ter:KeyLength	The specified key le	ength is not supported by the device.

5.2.6.2.2 Upload Key Pair in PKCS#8

This operation uploads a key pair in a PKCS#8 data structure as specified in [RFC 5958, RFC 5959].

If an encryption passphrase ID is supplied in the request, the device shall assume that the KeyPair parameter contains an EncryptedPrivateKeyInfo ASN.1 structure that is encrypted under the passphrase in the keystore that corresponds to the supplied ID, where the EncryptedPrivateKeyInfo structure contains both the private key and the corresponding public key. If no encryption passphrase ID is supplied, the device shall assume that the KeyPair parameter contains a OneAsymmetricKey ASN.1 structure which contains both the private key

¹Implementors may estimate the key generation time for a fixed key length as the average elapsed time of a number of key generation operations for this key length.

and the corresponding public key. If a passphrase is supplied, the device shall ignore an eventually supplied passphrase ID and assume that the KeyPair parameter contains an EncryptedPrivateKeyInfo ASN.1 structure that is encrypted under the supplied passphrase, where the EncryptedPrivateKeyInfo structure contains both the private key and the corresponding public key.

If the supplied key pair cannot be processed by the device, the device shall produce an UnsupportedPublicKeyAlgorithm fault and shall not store the uploaded key pair in the keystore.

Key pairs are uniquely identified using key IDs. If a key pair exists in the keystore with the public key equal to the public key in the request and this key pair does not contain a private key, the device shall add the supplied private key to the existing key pair and return the ID of this key pair.

If a key pair exists in the keystore with the public key equal to the public key in the request and this key pair contains a private key, the device shall leave the key pair unchanged and return the ID of this key pair.

If the existing key pair does not have status *ok*, the device shall produce an InvalidKeyStatus fault and shall not modify the existing key pair.

If no key pair exists in the keystore with the public key equal to the public key in the request, the device shall generate a new key pair with the supplied private key and the supplied public key, status *ok* and the externally generated attribute set to *true*. Furthermore, the device shall return the ID of this key pair.

If a new key pair is created, the device shall assign the supplied alias to it. Otherwise, the device shall ignore an eventually supplied alias.

If decryption of the EncryptedPrivateKeyInfo failed, the device shall produce a DecryptionFailed fault and shall not store the uploaded key pair in the keystore.

If the device does not have not enough storage capacity for storing the key pair that eventually has to be created, the device shall generate a maximum number of keys reached fault. Furthermore the device shall not generate a key pair.

If no passphrase exists under the ID specified by EncryptionPassphraseID, the device shall produce an invalid passphrase ID fault and shall not store the uploaded key pair in the keystore.

If the supplied PKCS#8 data structure cannot be processed by the device, the device shall produce a BadPKCS8File fault and shall not store the uploaded key pair in the keystore.

If the public key in the uploaded key pair does not match the uploaded private key, the device shall produce a PublicPrivateKeyMismatch fault and shall not store the uploaded key pair in the keystore.

If the command was successful, the device shall return the ID of the key pair in the keystore that contains the supplied public and private key.

Table 8: UploadKeyPairInPKCS8 command

UploadKeyPairInPKCS8	Access Class: WRITE_SYSTEM		
Message name	Description		
UploadKeyPairInPKCS8Request	This message contains a request for the device to upload a DER-encoded key pair in a PKCS#8 data structure. tas:Base64DERencodedASN1Value KeyPair [1][1] xs:string Alias [0][1] tas:PassphraseID EncryptionPassphraseID [0][1] xs:string EncryptionPassphrase[0][1]		
UploadKeyPairInPKCS8Response	This message contain key pair. tas:KeyID KeyID [1][1	ns the ID of the successfully uploaded	
Fault codes	Description		
env:Receiver ter:Action ter:MaximumNumberOfKeysReached	The device does not have enough storage space to store the key pair that has to be generated.		
env:Sender ter:InvalidArgVal ter:PassphraseID	No passphrase is stored under the requested PassphraseID.		
env:Sender ter:InvalidArgVal ter:DecryptionFailed	The given data could	not be decrypted.	
env:Sender ter:InvalidArgVal ter:UnsupportedPublicKeyAlgorithm	The public key algorit supported by the devi	thm of the supplied key pair is not ice.	
env:Sender ter:InvalidArgVal ter:InvalidKeyStatus	The key with the requested KeylD has an inappropriate status.		
env:Sender ter:InvalidArgVal ter:BadPKCS8File	The PKCS#8 data str device.	ructure cannot be processed by the	
env:Sender ter:InvalidArgVal ter:PublicPrivateKeyMismatch	The supplied private key.	key does not match the supplied public	

5.2.6.2.3 Get Key Status

This operation returns the status of a key as defined in Sect. 5.2.5.

Keys are uniquely identified using key IDs. If no key is stored under the requested key ID in the keystore, an InvalidKeyID fault is produced. Otherwise, the status of the key is returned.

Table 9: GetKeyStatus command

GetKeyStatus		Access Class: READ_SYSTEM_SECRET	
Message name	Description		
GetKeyStatusRequest	This message contains a in the keystore. tas:KeyID KeyID [1][1]	request for the device to return the status of a key	
GetKeyStatusResponse This message contains the tas:KeyStatus KeyStatus		e status of the requested KeyID. [1][1]	
Fault codes	Description		
env:Sender ter:InvalidArgVal ter:KeyID	No key is stored under the requested KeyID.		

5.2.6.2.4 Get Private Key Status (deprecated)

This operation returns whether a key pair contains a private key.

Keys are uniquely identified using key IDs. If no key is stored under the requested key ID in the keystore, an invalid key ID fault shall be produced. If a key is stored under the requested key ID in the keystore, but this key is not a key pair, an invalid key type fault shall be produced.

Otherwise, this operation returns *true* if the key pair identified by the key ID contains a private key, and *false* otherwise.

This command is deprecated. Use GetAllKeys (see Sect. 5.2.6.2.5) instead.

Table 10: GetPrivateKeyStatus command

GetPrivateKeyStatus		Access Class: READ_SYSTEM_SECRET	
Message name	Description		
GetPrivateKeyStatusRequest This message conkey pair contains tas:KeyID KeyID[
GetPrivateKeyStatusResponse This message xs:boolean has		ntains the status for the requested KeyID. ivateKey[1][1]	
Fault codes Description			
env:Sender ter:InvalidArgVal ter:KeyID	No key is stored	under the requested KeyID.	
env:Sender The key stored in ter:InvalidArgVal an invalid type. ter:InvalidKeyType		n the keystore under the requested KeyID is of	

5.2.6.2.5 Get All Keys

This operation returns information about all keys that are stored in the device's keystore.

This operation may be used, e.g., if a client lost track of which keys are present on the device.

If no key is stored on the device, an empty list is returned.

Table 11: GetAllKeys command

GetAllKeys		Access Class: READ_SYSTEM_SECRET
Message name	Description	
GetAllKeysRequest	This message contains a request for the device to return information about all keys in the keystore. This is an empty message.	
GetAllKeysResponse	This message contains information about all keys in the keystore. tas:KeyAttribute [0][unbounded]	
Fault codes	Description	
	No command-specific fault codes.	

5.2.6.2.6 Delete Key

This operation deletes a key from the device's keystore.

Keys are uniquely identified using key IDs. If no key is stored under the requested key ID in the keystore, a device shall produce an InvalidArgVal fault. If a reference exists for the specified key, a device shall produce the corresponding fault and shall not delete the key. If there is a key under the requested key ID stored in the keystore and the key could not be deleted, a device shall produce a KeyDeletion fault. If the key has the status *generating*, a device shall abort the generation of the key and delete from the keystore all data generated for this key.

After a key is successfully deleted, the device may assign its former ID to other keys.

Table 12: DeleteKey command

DeleteKey		Access Class: UNRECOVERABLE
Message name	Description	
DeleteKeyRequest	This message contains a rethe keystore. tas:KeyID KeyID [1][1]	request for the device to delete a key from
DeleteKeyResponse	This is an empty message.	
Fault codes	Description	
env:Receiver ter:Action ter:KeyDeletionFailed	Deleting the key with the re	equested KeyID failed.
env:Sender ter:InvalidArgVal ter:KeyID	No key is stored under the requested KeylD.	
env:Sender ter:InvalidArgVal ter:ReferenceExists	A reference exists for the object that is to be deleted.	

5.2.6.3 Certificate Management

5.2.6.3.1 Create PKCS#10 Certification Request

This operation generates a DER-encoded PKCS#10 v1.7 certification request (sometimes also called certificate signing request or CSR) as specified in [RFC 2986] for a public key on the device.

The key pair that contains the public key for which a certification request shall be produced is specified by its key ID. If no key is stored under the requested KeyID or the key specified by the requested KeyID is not an asymmetric key pair, an invalid key ID fault shall be produced and no CSR shall be generated.

The subject parameter describes the entity that the public key belongs to. Additional attributes can be included in the attribute parameter.

Distinguished name attribute values shall be supplied either in UTF-8 or in hexadecimal form as specified in RFC 4514.

If the distinguished name attribute value is supplied in hexadecimal form, the device shall encode the attribute in the format given in the hexadecimal format.

If the distinguished name attribute value is supplied in UTF-8 and the attribute value has a uniquely defined encoding (e.g., CountryName is defined as PrintableString), the device shall encode the attribute as the defined encoding. Otherwise, the device shall encode the attribute value as UTF-8.

The signature algorithm parameter determines which signature algorithm shall be used for signing the certification request with the public key specified by the key ID parameter. If the specified signature algorithm is not supported by the device, an UnsupportedSignatureAlgorithm fault shall be produced and no CSR shall be generated. If the public key identified by the requested Key ID is an invalid input to the specified signature algorithm, a KeySignatureAlgorithmMismatch fault shall be produced and no CSR shall be generated. If the specified subject is invalid or incomplete, a Subject invalid fault shall be produced and no CSR shall be created. If an attribute is invalid or incomplete, an Attribute invalid fault shall be produced and no CSR shall be generated.

If the key pair does not have status ok, a device shall produce an InvalidKeyStatus fault and no CSR shall be generated.

Table 13: CreatePKCS10CSR command

CreatePKCS10CSR		Access Class: READ_SYSTEM
Message name	Message name Description	
CreatePKCS10CSRRequest	This message contains a request for the device to create a PKCS#10 certification request for one of its public keys. tas:DistinguishedName Subject [1][1] tas:KeyID KeyID[1][1] tas:CSRAttribute Attribute [0][unbounded] tas:AlgorithmIdentifier SignatureAlgorithm[1][1]	
CreatePKCS10CSRResponse	This message contains the DER encoded PKCS#10 certification request. tas:Base64DERencodedASN1Value PKCS10CSR [1][1]	
Fault codes	Description	
env:Receiver ter:Action ter:CSRCreationFailed	The generation of the I	PKCS#10 certification request failed.

Ver. 1.2

env:Sender ter:InvalidArgVal ter:KeyID	No key is stored under the requested KeyID.
env:Sender ter: InvalidArgVal ter:UnsupportedSignatureAlgorithm	The specified signature algorithm is not supported by the device.
env:Sender ter: InvalidArgValter:KeySignatureAlgorith mMismatch	The specified public key is an invalid input to the specified signature algorithm.
env:Sender ter:InvalidArgVal ter:InvalidKeyStatus	The key with the requested KeyID has an inappropriate status.
env:Sender ter:InvalidArgVal ter:InvalidSubject	The specified subject is invalid or incomplete.
env:Sender ter:InvalidArgVal ter:InvalidAttribute	The specified attribute is invalid or incomplete.

5.2.6.3.2 Create Self-Signed Certificate

This operation generates for a public key on the device a self-signed X.509 certificate that complies to [RFC 5280].

The X509Version parameter specifies the version of X.509 that the generated certificate shall comply to. A device that supports this command shall support the generation of X.509v3 certificates as specified in [RFC 5280] and may additionally be able to handle other X.509 certificate formats as indicated by the X.509Versions capability. If no X509Version is specified in the request, the device shall produce an X.509v3 certificate.

The key pair that contains the public key for which a self-signed certificate shall be produced is specified by its key pair ID. The subject parameter describes the entity that the public key belongs to.

If the key pair does not have status ok, a device shall produce an InvalidKeyStatus fault and no certificate shall be generated.

If the specified subject is invalid or incomplete, a Subject invalid fault shall be produced and no certificate shall be created.

The notValidBefore parameter specifies at which point in time the validity period of the generated certificate shall begin. If this parameter is not specified in the request, the device shall use its current time or a time before its current time as starting point of the validity period. The notValidAfter parameter specifies at which point in time the validity period of the generated certificate shall end. If this parameter is not specified in the request, the device shall assign the GeneralizedTime value of 99991231235959Z as specified in [RFC 5280] to the notValidAfter parameter. If the notValidBefore parameter is invalid, an invalid DateTime fault shall be produced and no certificate shall be generated.

The signature algorithm parameter determines which signature algorithm shall be used for signing the certification request with the public key specified by the key ID parameter.

The Extensions parameter specifies potential X509v3 extensions that shall be contained in the certificate. A device that supports this command shall support the extensions that are defined in [RFC5280, Sect. 4.2] as mandatory for CAs that issue self-signed certificates.

Distinguished name attribute values shall be supplied either in UTF-8 or in hexadecimal form as specified in RFC 4514.

Ver. 1.2

If the distinguished name attribute value is supplied in hexadecimal form, the device shall encode the attribute inthe format given in the hexadecimal format.

If the distinguished name attribute value is supplied in UTF-8 and the attribute value has a uniquely defined encoding (e.g., CountryName is defined as PrintableString), the device shall encode the attribute as the defined encoding. Otherwise, the device shall encode the attribute value as UTF-8.

[RFC 5280, Sect. 4.1.2.2] mandates that the certificate serial numbers be unique for each certificate issued by a given issuer (a CA). Since the subject is equal to the issuer in a self-signed certificate, the serial number shall be unique for each self-signed certificate that the device issues for a given subject.

The generated certificate shall not contain a unique identifier as specified in [RFC 5280], Sect. 4.1.2.8. The device shall not mark the generated certificate as trusted.

Certificates are uniquely identified using certificate IDs. If the command was successful, the device generates a new ID for the generated certificate and returns this ID.

If the device does not have not enough storage capacity for storing the certificate to be created, the maximum number of certificates reached fault shall be produced and no certificate shall be generated.

Table 14: CreateSelfSignedCertificate command

CreateSelfSignedCertificate		Access Class: WRITE_SYSTEM
Message name Description		
CreateSelfSignedCertificateRequest	This message contains a request for the device to create for a public key on the device a self-signed, RFC 5280 compliant certificate. xs:positive X509Version [0][1] tas:DistinguishedName Subject [1][1] tas:KeylD KeylD[1][1] xs:string Alias [0][1] xs:dateTime notValidBefore [0][1] xs:dateTime notValidAfter[0][1] tas:AlgorithmIdentifier SignatureAlgorithm[1][1] tas:X509v3Extension Extension [0][unbounded]	
CreateSelfSignedCertificateResponse	successfully	ge contains the certificate ID of the created certificate. teID CertificateID [1][1]
Fault codes	Description	
env:Receiver ter:Action ter:CertificateCreationFailed	The genera	tion of the self-signed certificate failed.
env:Receiver ter:Action ter:MaximumNumberOfCertificatesReached		does not have enough storage space to rtificate to be created.
env:Sender ter:InvalidArgVal ter:UnsupportedX509Version	device.	ed X.509 version is not supported by the
env:Sender ter:InvalidArgVal ter:KeyID	No key is st	ored under the requested KeyID.

env:Sender ter: InvalidArgVal ter:UnsupportedSignatureAlgorithm	The specified signature algorithm is not supported by the device.
env:Sender ter: InvalidArgValter:KeySignatureAlgorithmMisma tch	The specified public key is an invalid input to the specified signature algorithm.
env:Sender ter: InvalidArgVal ter:X509VersionExtensionsMismatch	The request contains extensions which are not supported by the X509Versionin the request.
env:Sender ter:InvalidArgVal ter:InvalidKeyStatus	The key with the requested KeyID has an inappropriate status.
env:Sender ter:InvalidArgVal ter:InvalidSubject	The specified subject is invalid or incomplete.
env:Sender ter:InvalidArgVal ter:InvalidDateTime	A specified dateTime is invalid.

5.2.6.3.3 Upload Certificate

This operation uploads an X.509 certificate as specified by [RFC 5280]in DER encoding and the public key in the certificate to a device's keystore. A device that supports this command shall be able to handle X.509v3 certificates as specified in [RFC 5280] and may additionally be able to handle other X.509 certificate formats as indicated by the X.509Versions capability.

Certificates are uniquely identified using certificate IDs, and key pairs are uniquely identified using key IDs. The device shall generate a new certificate ID for the uploaded certificate.

Certain certificate usages, e.g. TLS server authentication, require the private key that corresponds to the public key in the certificate to be present in the keystore. In such cases, the client may indicate that it expects the device to produce a fault if the matching private key for the uploaded certificate is not present in the keystore by setting the PrivateKeyRequired argument in the upload request to *true*.

The uploaded certificate has to be linked to a key pair in the keystore.

If no private key is required for the public key in the certificate and a key pair exists in the keystore with a public key equal to the public key in the certificate, the uploaded certificate is linked to the key pair identified by the supplied key ID by adding a reference from the certificate to the key pair.

If no private key is required for the public key in the certificate and no key pair exists with the public key equal to the public key in the certificate, a new key pair with status *ok* is created with the public key from the certificate, and this key pair is linked to the uploaded certificate by adding a reference from the certificate to the key pair.

If a private key is required for the public key in the certificate, and a key pair exists in the keystore with a private key that matches the public key in the certificate, the uploaded certificate is linked to this key pair by adding a reference from the certificate to the key pair. If a private key is required for the public key and no such keypair exists in the keystore, the NoMatchingPrivateKey fault shall be produced and the certificate shall not be stored in the keystore.

The device shall assign the supplied Alias to the uploaded certificate.

If a new key pair is generated, the device shall assign the supplied KeyAlias to it. Otherwise, the device shall ignore an eventually supplied KeyAlias.

How the link between the uploaded certificate and a key pair is established is illustrated in Figure 2.

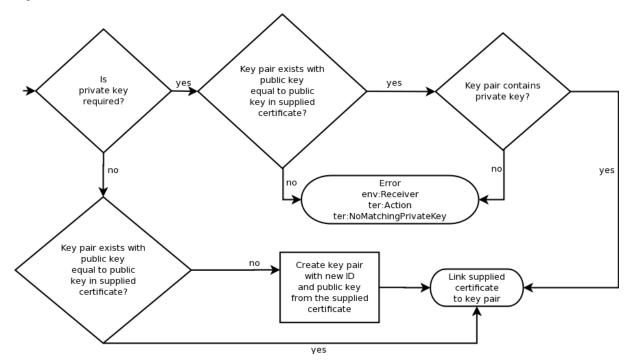


Figure 2 Link establishment between certificate and key pair for Upload Certificate

If the key pair that the certificate shall be linked to does not have status *ok*, an InvalidKeyID fault is produced, and the uploaded certificate is not stored in the keystore.

If the signature algorithm that the signature of the supplied certificate is based on is not supported by the device, the device shall generate an UnsupportedSignatureAlgorithm fault and shall not store the uploaded certificate nor the contained public key in the keystore.

If the device cannot process the uploaded certificate, a BadCertificate fault is produced and neither the uploaded certificate nor the public key are stored in the device's keystore. The BadCertificate fault shall not be produced based on the mere fact that the device's current time lies outside the interval defined by the notBefore and notAfter fields as specified by [RFC 5280], Sect. 4.1.

The device shall not mark the uploaded certificate as trusted.

If the device does not have not enough storage capacity for storing the certificate to be uploaded, the maximum number of certificates reached fault shall be produced and no certificate shall be uploaded.

If the device does not have not enough storage capacity for storing the key pair that eventually has to be created, the device shall generate a maximum number of keys reached fault. Furthermore the device shall not generate a key pair and no certificate shall be stored.

If the command was successful, the device returns the ID of the uploaded certificate and the ID of the key pair that contains the public key in the certificate.

Table 15: Upload Certificate command

UploadCertificate		Access Class: WRITE_SYSTEM
Message name	Description	
UploadCertificateRequest	upload a DEF tas:Base64Di xs:string Alia xs:string Key	
UploadCertificateResponse	uploaded cer contains the p	e contains the ID of the successfully tificate and the ID of the key pair that public key in the certificate. EID CertificateID [1][1] EVID [1][1]
Fault codes	Description	
env:Receiver ter:Action ter:MaximumNumberOfCertificatesReached	store the cert	oes not have enough storage space to ifficate to be created.
env:Receiver ter:Action ter:MaximumNumberOfKeysReached		does not have enough storage space to pair that has to be generated.
env:Sender ter:InvalidArgVal ter:BadCertificate	The supplied the device.	certificate file cannot be processed by
env:Receiver ter:Action ter:NoMatchingPrivateKey		does not contain a key pair with a private ches the public key in the uploaded
env:Sender ter:InvalidArgVal ter:UnsupportedPublicKeyAlgorithm		ey algorithm of the public key in the not supported by the device.
env:Sender ter:InvalidArgVal ter:UnsupportedSignatureAlgorithm	The specified the device.	d signature algorithm is not supported by
env:Sender ter:InvalidArgVal ter:InvalidKeyStatus	The key with inappropriate	the requested KeyID has an status.

5.2.6.3.4 Upload Certificate with Private Key in PKCS#12

This operation uploads a certification path consisting of X.509 certificates as specified by [RFC 5280] in DER encoding along with a private key to a device's keystore. Certificates and private key are supplied in the form of a PKCS#12 file as specified in [PKCS#12].

The device shall support PKCS#12 files that contain the following safe bags:

- one or more instances of CertBag [PKCS#12, Sect. 4.2.3]
- either exactly one instance of KeyBag [PKCS#12, Sect. 4.3.1] or exactly one instance of PKCS8ShroudedKeyBag [PKCS#12, Sect. 4.2.2].

If the IgnoreAdditionalCertificates parameter has the value *true*, the device shall behave as if the client had supplied only the first CertBag in the sequence of CertBag instances.

The device shall support PKCS#12 passphrase integrity mode for integrity protection of the PKCS#12 PFX as specified in [PKCS#12, Sect. 4]. The device shall support PKCS8ShroudedKeyBags that are encrypted with the same passphrase as the CertBag instances.

If an integrity passphrase ID is supplied, the device shall use the corresponding passphrase in the keystore to check the integrity of the supplied PKCS#12 PFX. If an integrity passphrase ID is supplied, but the supplied PKCS#12 PFX has no integrity protection, the device shall produce a BadPKCS12File fault and shall not store the uploaded certificates nor the uploaded key pair in the keystore.

If an encryption passphrase ID is supplied, the device shall use the corresponding passphrase in the keystore to decrypt the PKCS8ShroudedKeyBag and the CertBag instances.

If an EncryptionPassphraseID is supplied, but a CertBag is not encrypted, the device shall ignore the supplied EncryptionPassphraseID when processing this CertBag. If an EncryptionPassphraseID is supplied, but a KeyBag is provided instead of a PKCS8ShroudedKeyBag, the device shall ignore the supplied EncryptionPassphraseID when processing the KeyBag.

If a passphrase is supplied, the device shall ignore an eventually supplied integrity passphrase ID and an eventually supplied encryption passphrase ID, and the device shall use the supplied passphrase to check the integrity of the PKCS#12 PFX and to decrypt the PKCS8ShroudedKeyBag and the CertBag instances. If a passphrase is supplied, but the supplied PKCS#12 PFX has no integrity protection, the device shall not check the integrity of the PKCS#12 PFX. If a passphrase is supplied, but a CertBag is not encrypted, the device shall ignore the supplied passphrase when processing this CertBag. If a passphrase is supplied, but a KeyBag is supplied instead of a PKCS8ShroudedKeyBag, the device shall ignore the supplied passphrase when processing the KeyBag.

If decryption of either the PKCS8ShroudedKeyBag or an encrypted CertBag failed, the device shall produce a DecryptionFailed fault and shall not store the uploaded certificates nor key pair in the keystore.

If the signature algorithm of a supplied certificate is not supported by the device, the device shall produce an UnsupportedSignatureAlgorithm fault and shall not upload a certificate nor key pair.

If the supplied key pair cannot be processed by the device, the device shall produce an UnsupportedPublicKeyAlgorithm fault and shall not store the uploaded key pair nor the uploaded certificates in the keystore.

Certificates are uniquely identified using certificate IDs. The device shall store the uploaded certificates in the keystore and generate a new certificate ID for each of the uploaded certificates.

Certification paths are uniquely identified using certification path IDs. The device shall create a certification path from the uploaded certificates. In this certification path, the certificates shall appear in the same order as in the PKCS#12 file. The device shall generate a new certification path ID for the created certification path and assign the eventually supplied CertificationPathAlias to the created certification path.

The signature of each certificate in the sequence of uploaded certificates except for the last one shall be verifiable with the public key contained in the next certificate in the sequence. If there is a certificate in the request other than the last certificate for which the signature cannot be verified with the public key in the next certificate, the device shall produce an invalid certification path fault and shall not store the uploaded certificates nor uploaded private key in the keystore.

If the device cannot process one of the uploaded certificates, it shall produce a BadCertificate fault and neither store the uploaded certificates nor private key in the keystore. The BadCertificate fault shall not be produced based on the mere fact that the device's current

time lies outside the interval defined by the notBefore and notAfter fields as specified by [RFC 5280], Sect. 4.1.

The device shall not mark the uploaded certificates as trusted.

The uploaded certificates have to be linked to key pairs in the keystore. Key pairs are uniquely identified using key IDs.

If a key pair exists in the keystore with the public key equal to the public key in a certificate in the request, the device shall link the uploaded certificate to the key pair in the keystore by adding a reference from the certificate to the key pair. If the key pair in the keystore does not contain a private key and the private key contained in the KeyBag or PKCS8ShroudedKeyBag that matches the public key in the key pair, the device shall add the private key contained in the KeyBag or PKCS8ShroudedKeyBag to the key pair.

If no key pair exists in the keystore with the public key equal to the public key in a certificate in the request, the device shall create a new key pair with status ok, externally generated attribute set to *true*, and the public and private keys from the request, and shall link this key pair to the uploaded certificate by adding a reference from the certificate to the key pair.

If a new key pair is created for the uploaded private key, the device shall assign the supplied KeyAlias to it. Otherwise, the device shall ignore an eventually supplied KeyAlias.

How the link between an uploaded certificate and a key pair is established is illustrated in Figure 3.

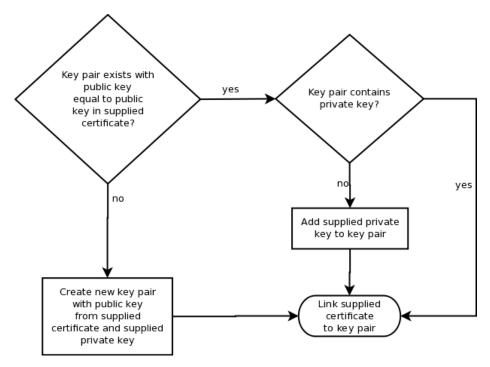


Figure 3 Link establishment between certificates and key pair for Upload Certificate with Private Key in PKCS#12

If the key pair that a certificate shall be linked to does not have status *ok*, the device shall produce an invalid key status fault and shall not store the uploaded certificates nor the uploaded key pair in the keystore.

If the device does not have not enough storage capacity for storing the certificates to be uploaded, the device shall produce a maximum number of certificates reached fault and shall not store the uploaded certificates nor the uploaded key pair in the keystore.

If the device does not have not enough storage capacity for storing the key pair that eventually has to be created, the device shall generate a maximum number of keys reached

fault. Furthermore the device shall not store a key pair and shall not store the uploaded certificates in the keystore.

If the device does not have enough storage capacity for storing the certification path to be created, the device shall produce a maximum number of certification paths reached fault and shall not store the uploaded certificates nor the uploaded key pair in the keystore.

If no passphrase exists under the ID specified by IntegrityPassphraseID, the device shall produce an invalid passphrase ID fault and shall not store the uploaded certificates nor the uploaded key pair in the keystore.

If no passphrase exists under the ID specified by EncryptionPassphraseID, the device shall produce an invalid passphrase ID fault and shall not store the uploaded certificates nor the uploaded key pair in the keystore.

If the supplied PKCS#12 data structure cannot be processed by the device, the device shall produce a BadPKCS12File fault and shall not store the uploaded certificates nor the uploaded key pair in the keystore.

If the public key in the first uploaded certificate does not match the uploaded private key, the device shall produce a PublicPrivateKeyMismatch fault and shall not store the uploaded certificates nor the uploaded key pair in the keystore.

If the command was successful, the device shall return the ID of the created certification path and the ID of the key pair that contains the public key in the certificate.

Table 16: UploadCertificateWithPrivateKeyInPKCS12 command

UploadCertificateWithPrivateKeyInPKCS12		Access Class: WRITE_SYSTEM
Message name	Description	
UploadCertificateWithPrivateKeyIn PKCS12Request	of DER-encoded certification a PKCS#12 data and xs:Base64DERencoded xs:string CertificationPaxs:string KeyAlias [0][1] xs:boolean IgnoreAddit tas:PassphraseID Integrit	ASN1Value CertWithPrivateKey [1][1] athAlias [0][1] ionalCertificates[0][1] rityPassphraseID [0][1] vptionPassphraseID [0][1]
UploadCertificateWithPrivateKeyIn PKCS12Response	This message contains the ID of the successfully uploaded certificate and the ID of the key pair that contains the public key in the certificate. tas:CertificationPathID CertificationPathID [1][1] tas:KeyID KeyID [1][1]	
Fault codes	Description	
env:Receiver ter:Action ter:MaximumNumberOfCertificates Reached	The device does not have enough storage space to store the certificate to be uploaded.	
env:Receiver ter:Action ter:MaximumNumberOfKeysReach ed	The device does not have enough storage space to store the key pair that has to be generated.	

env:Receiver ter:Action ter:MaximumNumberOfCertification PathsReached	The device does not have enough storage space to store the certification path to be uploaded.
env:Sender ter: InvalidArgVal ter:PassphraseID	No passphrase is stored under the requested PassphraseID.
env:Sender ter:InvalidArgVal ter:DecryptionFailed	The given data could not be decrypted.
env:Sender ter:InvalidArgVal ter:BadCertificate	The supplied certificate file cannot be processed by the device.
env:Sender ter:InvalidArgVal ter:UnsupportedPublicKeyAlgorith m	The public key algorithm of the public key in the certificate is not supported by the device.
env:Sender ter:InvalidArgVal ter:UnsupportedSignatureAlgorithm	The signature algorithm that the signature of the supplied certificate is based on is not supported by the device.
env:Sender ter:InvalidArgVal ter:InvalidKeyStatus	The key with the requested KeyID has an inappropriate status.
env:Sender ter:InvalidArgVal ter:BadPKCS12File	The PKCS#12 data structure cannot be processed by the device.
env:Sender ter:InvalidArgVal ter:PublicPrivateKeyMismatch	The supplied private key does not match the supplied public key.
env:Sender ter: InvalidArgVal ter:InvalidCertificationPath	At least one certificate in the certification path is not correctly signed with the public key in the next certificate in the path.

5.2.6.3.5 Get Certificate

This operation returns a specific certificate from the device's keystore.

Certificates are uniquely identified using certificate IDs. If no certificate is stored under the requested certificate ID in the keystore, an InvalidArgVal fault is produced.

The certificate shall be returned in DER encoding.

It shall be noted that this command does not return the private key that is associated with the public key in the certificate.

Table 17: GetCertificate command

GetCertificate		Access Class: READ_SYSTEM_SECRET	
Message name	Description		
GetCertificateRequest	from the keystor	ontains a request for the device to return a certificate e. CertificateID[1][1]	
GetCertificateResponse	the keystore und	This message contains in DER encoding the certificate that is stored in the keystore under the given ID. tas:X509Certificate Certificate[1][1]	

Fault codes	Description
env:Sender ter:InvalidArgVal ter:CertificateID	No certificate is stored under the requested CertificateID.

5.2.6.3.6 Get All Certificates

This operation returns all certificates that are stored in the device's keystore.

This operation may be used, e.g., if a client lost track of which certificates are present on the device.

The certificates shall be returned in DER encoding.

If no certificate is stored in the device's keystore, an empty list is returned.

Table 18: GetAllCertificates command

GetAllCertificates		Access Class: READ_SYSTEM_SECRET
Message name	Description	
GetAllCertificatesRequest	This message contains a request for the device to return all certificates from the keystore. This is an empty message.	
GetAllCertificatesResponse	This message contains in DER encoding all certificates in the keystore and their certificate IDs. tas:X509Certificate Certificate [0][unbounded]	
Fault codes	Description	
	No command-specific fault codes.	

5.2.6.3.7 Delete Certificate

This operation deletes a certificate from the device's keystore.

The operation shall not delete the public key that is contained in the certificate from the keystore.

Certificates are uniquely identified using certificate IDs. If no certificate is stored under the requested certificate ID in the keystore, an InvalidArgVal fault is produced. If there is a certificate under the requested certificate ID stored in the keystore and the certificate could not be deleted, a CertificateDeletion fault is produced.

If a reference exists for the specified certificate, the certificate shall not be deleted and the corresponding fault shall be produced.

After a certificate has been successfully deleted, the device may assign its former ID to other certificates.

Table 19: DeleteCertificate command

DeleteCertificate		Access Class: UNRECOVERABLE
Message name	Description	
DeleteCertificateRequest	This message contains a request for the device to delete a certificate from the keystore. tas:CertificateID CertificateID[1][1]	
DeleteCertificateResponse	This is an empty message.	
Fault codes	Description	
env:Receiver ter:Action ter:CertificateDeletionFailed	Deleting the certificate with the requested CertificateID failed.	
env:Sender ter:InvalidArgVal ter:CertificateID	No certificate is stored under the requested CertificateID.	
env:Sender ter:InvalidArgVal ter:ReferenceExists	A reference exists for the specified certificate.	

5.2.6.3.8 Create Certification Path

This operation creates a sequence of certificates that may be used, e.g., for certification path validation or for TLS server authentication.

Certification paths are uniquely identified using certification path IDs. Certificates are uniquely identified using certificate IDs. A certification path contains a sequence of certificate IDs.

If there is a certificate ID in the sequence of supplied certificate IDs for which no certificate exists in the device's keystore, the corresponding fault shall be produced and no certification path shall be created.

The signature of each certificate in the certification path except for the last one shall be verifiable with the public key contained in the next certificate in the path. If there is a certificate ID in the request other than the last ID for which the corresponding certificate cannot be verified with the public key in the certificate identified by the next certificate ID, an InvalidCertificateChain fault shall be produced and no certification path shall be created.

Table 20: CreateCertificationPath command

CreateCertificationPath		Access Class: WRITE_SYSTEM
Message name	Description	on
CreateCertificationPathRequest	create a	ssage contains a request for the device to certification path. ficateIDs CertificateIDs[1][1] Alias [0][1]
CreateCertificationPathResponse	generate	ssage contains the ID of the newly ed certification path. ficationPathID CertificationPathID [1][1]
Fault codes	Description	on

env:Receiver ter:Action ter:MaximumNumberOfCertificationPathsReached	The maximum number of certification paths that may be assigned to the TLS server simultaneously is reached.
env:Sender ter:InvalidArgVal ter:CertificateID	No certificate is stored under the requested CertificateID.
env:Sender ter:InvalidArgVal ter:InvalidCertificationPath	At least one certificate in the certification path is not correctly signed with the public key in the next certificate in the path.
env:Receiver ter:Action ter:CertificationPathCreationFailed	Creating the certification path failed.

5.2.6.3.9 Get Certification Path

This operation returns a specific certification path from the device's keystore.

Certification paths are uniquely identified using certification path IDs. If no certification path is stored under the requested ID in the keystore, an InvalidArgVal fault is produced.

Table 21: GetCertificationPath command

GetCertificationPath		Access Class: READ_SYSTEM_SECRET
Message name	Description	
GetCertificationPathRequest	This message contains a request for the device to return a certification path from the keystore. tas:CertificationPathID [1][1]	
GetCertificationPathResponse	This message contains the certification path that is stored under the given ID in the keystore. tas:CertificationPath CertificationPath[1][1]	
Fault codes	Description	
env:Sender ter:InvalidArgVal ter:CertificationPathID	No certification path ID.	path is stored under the requested certification

5.2.6.3.10 Get All Certification Paths

This operation returns the IDs of all certification paths that are stored in the device's keystore.

This operation may be used, e.g., if a client lost track of which certificates are present on the device.

If no certification path is stored on the device, an empty list is returned.

Table 22: GetAllCertificationPaths command

GetAllCertificationPaths	Access Class: READ_SYSTEM_SECRET
Message name	Description
GetAllCertificationPathsRequest	This message contains a request for the device to return the IDs of all certification paths in the keystore. This is an empty message.
GetAllCertificationPathsResponse	This message contains the IDs of all certification paths in the keystore. tas:CertificationPathID CertificationPathID [0][unbounded]
Fault codes	Description
	No command-specific fault codes.

5.2.6.3.11 Delete Certification Path

This operation deletes a certification path from the device's keystore.

This operation shall not delete the certificates that are referenced by the certification path.

Certification paths are uniquely identified using certification path IDs. If no certification path is stored under the requested certification path ID in the keystore, an InvalidArgVal fault is produced. If there is a certification path under the requested certification path ID stored in the keystore and the certification path could not be deleted, a CertificationPathDeletion fault is produced.

If a reference exists for the specified certification path, the certification path shall not be deleted and the corresponding fault shall be produced.

After a certification path is successfully deleted, the device may assign its former ID to other certification paths.

Table 23: DeleteCertificationPath command

DeleteCertificationPath		Access Class: UNRECOVERABLE
Message name	Description	
DeleteCertificationPathRequest	certification path.	ns a request for the device to delete a D CertificationPathID[1][1]
DeleteCertificationPathRespons e	This message is empty.	
Fault codes	Description	
env:Receiver ter:Action ter:CertificationPathDeletionFail ed	Deleting the certificat failed.	tion path with the requested certification path ID
env:Sender ter:InvalidArgVal ter:CertificationPathID	No certification path i ID.	is stored under the requested certification path

env:Sender	A reference exists for the object that is to be deleted.
ter:InvalidArgVal	
ter:ReferenceExists	

5.2.6.4 CRL Management

5.2.6.4.1 Upload Certificate Revocation List

This operation uploads a certificate revocation list (CRL) as specified in [RFC 5280] to the keystore on the device.

If the device does not have enough storage space to store the CRL to be uploaded, the device shall produce a MaximumNumberOfCRLsReached fault and shall not store the supplied CRL.

If the device is not able to process the supplied CRL, the device shall produce a BadCRL fault and shall not store the supplied CRL.

If the device does not support the signature algorithm that was used to sign the supplied CRL, the device shall produce an UnsupportedSignatureAlgorithm fault and shall not store the supplied CRL.

Table 24: UploadCRL command

UploadCRL		Access Class: WRITE_SYSTEM
Message name Description		
UploadCRLRequest	CRL.	codedASN1Value Crl [1][1]
UploadCRLResponse	This message conta CRL. tas:CRLID CrIID [1]	ains the ID of the successfully uploaded
Fault codes	Description	
env:Receiver ter:Action ter:MaximumNumberOfCRLsReached	The device does no CRL to be uploaded	ot have enough storage space to store the d.
env:Sender ter:InvalidArgVal ter:BadCRL	The supplied CRL of	cannot be processed by the device.
env:Sender ter:InvalidArgVal ter:UnsupportedSignatureAlgorithm	The specified signa device.	ture algorithm is not supported by the

5.2.6.4.2 Get Certificate Revocation List

This operation returns a specific certificate revocation list (CRL) from the keystore on the device.

Certification revocation lists are uniquely identified using CRLIDs. If no CRL is stored under the requested CRLID, the device shall produce a CRLID fault.

Table 25: GetCRL command

GetCRL	Access Class: DEAD SYSTEM SECRET	
GetCKL	Access Class: READ_SYSTEM_SECRET	
Message name	Description	
· ·	This message contains a request for the device to return a CRL from the keystore. tas:CRLID CrIID [1][1]	
·	This message contains the CRL that is stored under the given ID in the keystore. tas:CRL Crl [1][1]	
Fault codes	Description	
env:Sender ter:InvalidArgVal ter:CRLID	No CRL is stored under the requested CRL ID.	

5.2.6.4.3 Get All Certificate Revocation Lists

This operation returns all certificate revocation lists (CRLs) that are stored in the keystore on the device.

If no certificate revocation list is stored in the device's keystore, an empty list is returned.

Table 26: GetAllCRLs command

GetAIICRLs		Access Class: READ_SYSTEM_SECRET
Message name	Description	
GetAllCRLsRequest	CRLs in	ssage contains a request for the device to return all the keystore. In empty message.
GetAllCRLsResponse	This message contains all CRLs in the keystore. tas:CRL Crl [0][unbounded]	
Fault codes	Description	
	No command-specific fault codes.	

5.2.6.4.4 Delete Certificate Revocation List

This operation deletes a certificate revocation list (CRL) from the keystore on the device.

Certification revocation lists are uniquely identified using CRLIDs. If no CRL is stored under the requested CRLID, the device shall produce a CRLID fault.

If a reference exists for the specified CRL, the device shall produce a ReferenceExists fault and shall not delete the CRL.

After a CRL has been successfully deleted, a device may assign its former ID to other CRLs.

Table 27: DeleteCRL command

DeleteCRL		Access Class: UNRECOVERABLE
Message name	Description	
DeleteCRLRequest	This message conta CRL from the keyst tas:CRLID CrIID [1]	
DeleteCRLResponse	This is an empty message.	
Fault codes	Description	
env:Sender ter:InvalidArgVal ter:CRLID	No CRL is stored u	nder the requested CRL ID.
env:Sender ter:InvalidArgVal ter:ReferenceExists	A reference exists f	for the object that is to be deleted.

5.2.6.5 Certification Path Validation Policy Management

5.2.6.5.1 Create Certification Path Validation Policy

This operation creates a certification path validation policy.

Certification path validation policies are uniquely identified using certification path validation policy IDs. The device shall generate a new certification path validation policy ID for the created certification path validation policy.

For the certification path validation parameters that are not represented in the certPathValidationParameters data type, the device shall use the default values specified in Sect. 3.

If the device does not have enough storage capacity for storing the certification path validation policy to be created, the device shall produce a maximum number of certification path validation policies reached fault and shall not create a certification path validation policy.

If there is at least one trust anchor certificate ID in the request for which there exists no certificate in the device's keystore, the device shall produce a CertificateID fault and shall not create a certification path validation policy.

If the device cannot process the supplied certification path validation parameters, the device shall produce a CertPathValidationParameters fault and shall not create a certification path validation policy.

Table 28: CreateCertPathValidationPolicy command

CreateCertPathValidationPolicy		Access Class: WRITE_SYSTEM
Message name	Description	
CreateCertPathValidation PolicyRequest	This message contains a request for the device to create a certification path validation policy. xs:string Alias [0][1] tas:CertPathValidationParameters Parameters [1][1] tas:TrustAnchor TrustAnchor [1][unbounded]	
CreateCertPathValidation PolicyResponse	This message contains the ID of to validation policy. tas:CertPathValidationPolicyID Ce	he successfully created certification path
Fault codes	Description	
env:Receiver ter:Action ter:MaximumNumberOfC ertPathValidationPolicies Reached	The device does not have enough validation policy to be created.	storage to store the certification path
env:Sender ter:InvalidArgVal ter:CertificateID	No certificate is stored under the r	requested CertificateID.
env:Sender ter:InvalidArgVal ter:CertPathValidationPar ameters	The specified certification path val	lidation parameters are invalid.

5.2.6.5.2 Get Certification Path Validation Policy

This operation returns a certification path validation policy from the keystore on the device.

Certification path validation policies are uniquely identified using certification path validation policy IDs. If no certification path validation policy is stored under the requested certification path validation policy ID, the device shall produce a CertPathValidationPolicyID fault.

Table 29: GetCertPathValidationPolicy command

GetCertPathValidationPolicy		Access Class: READ_SYSTEM_SECRET
Message name	Description	
GetCertPathValidationPolicyRe quest	This message contains a request for the device to return a certification path validation policy from the keystore. tas:CertPathValidationPolicyID CertPathValidationPolicyID [1][1]	
GetCertPathValidationPolicyRe sponse	This message contains the certification path validation policiy that is stored in the keystore under the given ID. tas:CertPathValidationPolicy [1][1]	
Fault codes	Description	
env:Sender ter:InvalidArgVal ter:CertPathValidationPolicyID	No certification path validation policy is stored under the requested certification path validation policy ID.	

5.2.6.5.3 Get All Certification Path Validation Policies

This operation returns all certification path validation policies that are stored in the keystore on the device.

If no certification path validation policy is stored in the device's keystore, an empty list is returned.

Table 30: GetAllCertPathValidationPolicies command

GetAllCertPathValida	ntionPolicies	Access Class: READ_SYSTEM_SECRET
Message name	Description	
GetAllCertPathValidati onPoliciesRequest	This message contains validation policies in the This is an empty mess	
GetAllCertPathValidati onPoliciesResponse		s all certification path validation policies in the keystore. Policy CertPathValidationPolicy [0][unbounded]
Fault codes	Description	
	No command-specific	fault codes.

5.2.6.5.4 Delete Certification Path Validation Policy

This operation deletes a certification path validation policy from the keystore on the device.

Certification path validation policies are uniquely identified using certification path validation policy IDs. If no certification path validation policy is stored under the requested certification path validation policy ID, the device shall produce an CertPathValidationPolicyID fault.

If a reference exists for the requested certification path validation policy, the device shall produce a ReferenceExists fault and shall not delete the certification path validation policy.

After the certification path validation policy has been deleted, the device may assign its former ID to other certification path validation policies.

Table 31: DeleteCertPathValidationPolicy command

DeleteCertPathValidationPolicy		Access Class: UNRECOVERABLE
Message name	Description	
DeleteCertPathValidationPolicyRequest	This message contains a request for the device to delete a certification path validation policy from the keystore. tas:CertPathValidationPolicyID CertPathValidationPolicyID [1][1]	
DeleteCertPathValidationPolicyResponse	This is an empty	r message.
Fault codes	Description	
env:Sender ter:InvalidArgVal		path validation policy is stored under the cation path validation policy ID.

ter:CertPathValidationPolicyID	
env:Sender ter:InvalidArgVal ter:ReferenceExists	A reference exists for the object that is to be deleted.

5.3 TLS Server

5.3.1 Elements of the TLS Server

The TLS server security feature implements a TLS server as specified in [RFC 2246] and subsequent specifications.

This specification defines how to manage the associations between certification paths and the TLS server. All other TLS server configuration actions are outside the scope of this specification. In particular, enabling and disabling the TLS server on the device shall be performed using the device management service specified in the [ONVIF Core Specification].

5.3.2 TLS Server Operations

5.3.2.1 Add Server Certificate Assignment

This operation assigns a key pair and certificate along with a certification path (certificate chain) to the TLS server on the device. The TLS server shall use this information for key exchange during the TLS handshake, particularly for constructing server certificate messages as specified in [RFC 4346, RFC 2246].

Certification paths are identified by their certification path IDs in the keystore. The first certificate in the certification path shall be the TLS server certificate.

Since each certificate has exactly one associated key pair, a reference to the key pair that is associated with the server certificate is not supplied explicitly. Devices shall obtain the private key or results of operations under the private key by suitable internal interaction with the keystore.

If a device chooses to perform a TLS key exchange based on the supplied certification path, it shall use the key pair that is associated with the server certificate for key exchange and transmit the certification path to TLS clients as-is, i.e., the device shall not check conformance of the certification path to [RFC 4346, RFC 2246].

In order to use the server certificate during the TLS handshake, the corresponding private key is required. Therefore, if the key pair that is associated with the server certificate, i.e., the first certificate in the certification path, does not have an associated private key, the NoPrivateKey fault is produced and the certification path is not associated with the TLS server.

A TLS server may present different certification paths to different clients during the TLS handshake instead of presenting the same certification path to all clients. Therefore more than one certification path may be assigned to the TLS server. If the maximum number of certification paths that may be assigned to the TLS server simultaneously is reached, the device shall generate a MaximumNumberOfTLSCertificationPathsReached fault and the requested certification path shall not be assigned to the TLS server.

If the certification path identified by the supplied certification path ID is already assigned to the TLS server, this command shall have no effect.

Table 32: AddServerCertificateAssignment command

AddServerCertificateAssignment		Access Class:WRITE_SYSTEM
Message name	Description	
AddServerCertificateAssignm entRequest	This message contains a request for the device to assign a certificate along with a certification path to the TLS server. tas:CertificationPathID[1][1]	
AddServerCertificateAssignm entResponse	This is an empty message.	
Fault codes	Description	
env:Sender ter:InvalidArgVal ter:CertificationPathID	No certification path is stored in th certification path ID.	e keystore under the given
env:Sender ter:InvalidArgVal ter:NoPrivateKey	The key pair that is associated with chain does not have an associated	h the first certificate in the certificate diprivate key.
env: Receiver ter: Action ter:MaximumNumberOfTLSC ertificationPathsReached	The maximum number of certificat the TLS server simultaneously is r	, ,

5.3.2.2 Remove Server Certificate Assignment

This operation removes a key pair and certificate assignment (including certification path) to the TLS server on the device.

Certification paths are identified using certification path IDs. If the supplied certification path ID is not associated with the TLS server, an InvalidArgVal fault is produced.

If the TLS server on the device is enabled, the device shall produce a ReferenceExists fault and shall not remove the server certificate assignment.

Table 33: RemoveServerCertificateAssignment command

RemoveServerCertificateAssignment		Access Class:WRITE_SYSTEM
Message name	Description	
RemoveServerCertificateAssi gnmentRequest	This message contains a request for the device to remove a TLS server certificate assignment along with a corresponding certification path from the TLS server. tas:CertificationPathID CertificationPathID[1][1]	
RemoveServerCertificateAssi gnmentResponse	This is an empty message.	
Fault codes	Description	
env:Sender ter:InvalidArgVal ter:OldCertificationPathID	No certification path under the give with the TLS server.	en certification path ID is associated
env:Sender ter:InvalidArgVal ter:ReferenceExists	A reference exists for the object th	at is to be deleted.

5.3.2.3 Replace Server Certificate Assignment

This operation replaces an existing key pair and certificate assignment to the TLS server on the device by a new key pair and certificate assignment (including certification paths).

After the replacement, the TLS server shall use the new certificate and certification path exactly in those cases in which it would have used the old certificate and certification path. Therefore, especially in the case that several server certificates are assigned to the TLS server, clients that wish to replace an old certificate assignment by a new assignment should use this operation instead of a combination of the Add TLS Server Certificate Assignment and the Remove TLS Server Certificate Assignment operations.

Certification paths are identified using certification path IDs. If the supplied old certification path ID is not associated with the TLS server, or no certification path exists under the new certification path ID, the corresponding InvalidArgVal faults are produced and the associations are unchanged.

The first certificate in the new certification path shall be the TLS server certificate.

Since each certificate has exactly one associated key pair, a reference to the key pair that is associated with the new server certificate is not supplied explicitly. Devices shall obtain the private key or results of operations under the private key by suitable internal interaction with the keystore.

If a device chooses to perform a TLS key exchange based on the new certification path, it shall use the key pair that is associated with the server certificate for key exchange and transmit the certification path to TLS clients as-is, i.e., the device shall not check conformance of the certification path to [RFC 4346, RFC 2246].

In order to use the server certificate during the TLS handshake, the corresponding private key is required. Therefore, if the key pair that is associated with the server certificate, i.e., the first certificate in the certification path, does not have an associated private key, the NoPrivateKey fault is produced and the certification path is not associated with the TLS server.

Table 34: ReplaceServerCertificateAssignment command

ReplaceServerCertificateAssignment		Access Class:WRITE_SYSTEM
Message name	Description	
ReplaceServerCertificateAssi gnmentRequest	This message contains a request is server certificate assignment to the certificate assignment. tas:CertificationPathID OldCertificates:CertificationPathID NewCertificationPathID New	e TLS server by a new key pair and cationPathID[1][1]
ReplaceServerCertificateAssi gnmentResponse	This is an empty message.	
Fault codes	Description	
env:Sender ter:InvalidArgVal ter:OldCertificationPathID	No certification path under the give with the TLS server.	en certification path ID is associated
env:Sender ter:InvalidArgVal ter:NewCertificationPathID	No certification path is stored in th certification path ID.	e keystore under the given
env:Sender ter:InvalidArgVal ter:NoPrivateKey	The key pair that is associated with chain does not have an associated	h the first certificate in the certificate d private key.

5.3.2.4 Get Assigned Server Certificates

This operation returns the IDs of all certification paths that are assigned to the TLS server on the device.

This operation may be used, e.g., if a client lost track of the certification path assignments on the device.

If no certification path is assigned to the TLS server, an empty list is returned.

Table 35: GetAssignedServerCertificates command

GetAssignedServerCertificates		Access Class: READ_SYSTEM_SECRET
Message name	Description	
GetAssignedServerCertificates Request	This message contains a request for the device to return the IDs of all certification paths that are assigned to the TLS server on the device. This is an empty message.	
GetAssignedServerCertificates Response	This message contains the IDs of all certification paths that are assigned to the TLS server on the device. tas:CertificationPathID [0][unbounded]	
Fault codes	Description	
	No command-s	pecific fault codes.

5.3.2.5 Set Client Authentication Required

This operation activates or deactivates TLS client authentication for the TLS server on the device.

The TLS server on the device shall require client authentication if and only if clientAuthenticationRequired is set to *true*.

If TLS client authentication is requested to be enabled and no certification path validation policy is assigned to the TLS server, the device shall return an EnablingClientAuthenticationFailed fault and shall not enable TLS client authentication.

The device shall execute this command regardless of the TLS enabled/disabled state configured in the [ONVIF Device Management Service].

Table 36: SetClientAuthenticationRequired command

SetClientAuthenticationRequired		Access Class: WRITE_SYSTEM
Message name	Description	
SetClientAuthenticationR equiredRequest	This message contains a request for the device to activate or deactivate TLS client authentication. xs:boolean clientAuthenticationRequired [1][1]	
SetClientAuthenticationR equiredResponse	This is an empty message.	
Fault codes	Description	

env:Receiver	The device does not support TLS client authentication, or TLS client
ter:ActionNotSupported	authentication is not configured appropriately.
ter:EnablingClientAuthent	
icationFailed	

5.3.2.6 Get Client Authentication Required

This operation returns whether TLS client authentication is active.

Table 37: GetClientAuthenticationRequired command

GetClientAuthenticationRequired		Access Class: READ_SYSTEM
Message name	Description	
GetClientAuthenticationR equiredRequest	This message contains a request for the device to return whether TLS client authentication is active. This is an empty message.	
GetClientAuthenticationR equiredResponse	This message contains whether T xs:boolean clientAuthentication	
Fault codes	Description	
	No command-specific faults.	

5.3.2.7 Add Certification Path Validation Policy Assignment

This operation assigns a certification path validation policy to the TLS server on the device. The TLS server shall enforce the policy when authenticating TLS clients and consider a client authentic if and only if the algorithm defined in Sect. 4.2.2 returns *valid*.

If no certification path validation policy is stored under the requested CertPathValidationPolicyID, the device shall produce a CertPathValidationPolicyID fault.

A TLS server may use different certification path validation policies to authenticate clients. Therefore more than one certification path validation policy may be assigned to the TLS server. If the maximum number of certification path validation policies that may be assigned to the TLS server simultaneously is reached, the device shall produce a MaximumNumberOfTLSCertPathValidationPoliciesReached fault and shall not assign the requested certification path validation policy to the TLS server.

Table 38: AddCertPathValidationPolicyAssignment command

AddCertPathValidationPolicyAssignment		Access Class: WRITE_SYSTEM
Message name	Description	
AddCertPathValidationPo licyAssignmentRequest	This message contains a request for the device to add a certification path validation policy assignment to the TLS server. tas:CertPathValidationPolicyID [1][1]	
AddCertPathValidationPo licyAssignmentResponse	This is an empty message.	
Fault codes	Description	

env:Sender ter:InvalidArgVal ter:CertPathValidationPoli cyID	No certification path validation policy is stored under the requested CertPathValidationPolicyID.
env:Receiver ter:Action ter:MaximumNumberOfT LSCertPathValidationPoli ciesReached	The maximum number of certification path validation policies that may be assigned to the TLS server simultaneously is reached.

5.3.2.8 Remove Certification Path Validation Policy Assignment

This operation removes a certification path validation policy assignment from the TLS server on the device.

If the certification path validation policy identified by the requested CertPathValidationPolicyID is not associated to the TLS server, the device shall produce a CertPathValidationPolicyID fault.

Table 39: RemoveCertPathValidationPolicyAssignment command

RemoveCertPathValidationPolicyAssignment		Access Class: WRITE_SYSTEM
Message name	Description	
RemoveCertPathValidatio nPolicyAssignmentReque st	This message contains a request for the device to remove a certification path validation policy assignment from the TLS server. tas:CertPathValidationPolicyID CertPathValidationPolicyID [1][1]	
RemoveCertPathValidatio nPolicyAssignmentRespo nse	This is an empty message.	
Fault codes	Description	
env:Sender ter:InvalidArgVal ter:CertPathValidationPoli cyID	No certification path validation pol CertPathValidationPolicyID.	icy is stored under the requested

5.3.2.9 Replace Certification Path Validation Policy Assignment

This operation replaces a certification path validation policy assignment to the TLS server on the device with another certification path validation policy assignment.

- If the certification path validation policy identified by the requested OldCertPathValidationPolicyID is not associated to the TLS server, the device shall produce an OldCertPathValidationPolicyID fault and shall not associate the certification path validation policy identified by the NewCertPathValidationPolicyID to the TLS server.
- If no certification path validation policy exists under the requested NewCertPathValidationPolicyID in the device's keystore, the device shall produce a NewCertPathValidationPolicyID fault and shall not remove the association of the old certification path validation policy to the TLS server.

Table 40: ReplaceCertPathValidationPolicyAssignment command

ReplaceCertPathValidationPolicyAssignment		Access Class: WRITE_SYSTEM
Message name	Description	
ReplaceCertPathValidatio nPolicyAssignmentReque st	This message contains a request for the device to replace a certification path validation policy assignment to the TLS server with another certification path validation policy assignment. tas:CertPathValidationPolicyID OldCertPathValidationPolicyID [1][1] tas:CertPathValidationPolicyID NewCertPathValidationPolicyID [1][1]	
ReplaceCertPathValidatio nPolicyAssignmentResponse	This is an empty message.	
Fault codes	Description	
env:Sender ter:InvalidArgVal ter:OldCertPathValidation PolicyID	No certification path validation pol OldCertPathValidationPolicyID is a	,
env:Sender ter:InvalidArgVal ter:NewCertPathValidatio nPolicyID	No certification path validation pol NewCertPathValidationPolicyID is	

5.3.2.10 Get Assigned Certification Path Validation Policies

This operation returns the IDs of all certification path validation policies that are assigned to the TLS server on the device.

Table 41: GetAssignedCertPathValidationPolicies command

GetAssignedCertF	PathValidationPolicies	Access Class: READ_SYSTEM_SECRET
Message name	Description	
GetAssignedCertP athValidationPolici esRequest	This message contains a request for the device to return the IDs of all certification path validation policies that are assigned to the TLS server. This is an empty message.	
GetAssignedCertP athValidationPolici esResponse	This message contains the IDs of all certification path validation policies that are assigned to the TLS server. tas:CertPathValidationPolicyID CertPathValidationPolicyID [0][unbounded]	
Fault codes	Description	
	No command-specific fault coo	des.

5.4 Capabilities

5.4.1 Advanced Security Service Capabilities

The capabilities reflect optional functions and functionality of the different features in the advanced security service. The service capabilities consist of keystore capabilities and TLS server capabilities. The information is static and does not change during device operation.

A device shall support this command.

Table 42: GetServiceCapabilitites command

GetServiceCapabilities		Access Class: PRE_AUTH
Message name	Description	
GetServiceCapabilitiesReque st	This is an empty message.	
GetServiceCapabilitiesRespo nse	The capability response message contains the requested service capabilities using a hierarchical XML capability structure. tas:Capabilities Capabilities [1][1]	
Fault codes	Description	
	No command-specific fault codes.	

5.4.2 Keystore Capabilities

The keystore capabilities reflect optional functions and functionality of the keystore on a device. The following capabilites are available:

Table 43: Keystore Capabilities

Capability Name	Capability Semantics
MaximumNumberOfPassphrases	Indicates the maximum number of passphrases that the device is able to store simultaneously.
MaximumNumberOfKeys	Indicates the maximum number of keys that the device is able store simultaneously.
MaximumNumberOfCertificates	Indicates the maximum number of certificates that the device is able to store simultaneously.
MaximumNumberOfCertificationPaths	Indicates the maximum number of certificate paths that the device is able to store simultaneously.
RSAKeyPairGeneration	Indicates support for on-board RSA key pair generation.
RSAKeyLengths	Indicates which RSA key lengths are supported by the device.
PKCS8RSAKeyPairUpload	Indicates support for uploading an RSA key pair in a PKCS#8 data structure.
PKCS12CertificateWithRSAPrivateKeyUpload	Indicates support for uploading a certificate along with an RSA private

	key in a PKCS#12 data structure.
PKCS10ExternalCertificationWithRSA	Indicates support for creating PKCS#10 requests for RSA keys and uploading the certificate obtained from a CA.
SelfSignedCertificateCreationWithRSA	Indicates support for creating self-signed certificates for RSA keys.
SignatureAlgorithms	Indicates which signature algorithms are supported by the device.
PasswordBasedEncryptionAlgorithms	Indicates which password-based encryption algorithms are supported by the device.
PasswordBasedMACAlgorithms	Indicates which password-based MAC algorithms are supported by the device.
X.509Versions	Indicates which X.509 versions are supported by the device. ² X.509 versions shall be encoded as version numbers, e.g., 1, 2, 3.
MaximumNumberOfCRLs	Indicates the maximum number of CRLs that the device is able to store simultaneously.
MaximumNumberOfCertificationPathValidationPolicies	Indicates the maximum number of certification path validation policies that the device is able to store simultaneously.
EnforceTLSWebClientAuthExtKeyUsage	Indicates whether a device supports checking for the TLS WWW client auth extended key usage extension while validating certification paths.

5.4.3 TLS Server Capabilities

The TLS server capabilities reflect optional functions and functionality of the TLS server. The information is static and does not change during device operation. The following capabilites are available:

Table 44: TLS Server Capabilities

TLSServerSupported	Indicates which TLS server versions are supported by the
	device. Server versions shall be
	encoded as version numbers,

 $^{^2}$ If a device supports X.509v3 certificates, this fact shall also be signalled by this capability.

	e.g., 1.0, 1.1., 1.2.
MaximumNumberOfTLSCertificationPaths	Indicates the maximum number of certification paths that may be assigned to the TLS server simultaneously.
TLSClientAuthSupported	Indicates whether the device supports TLS client authentication as defined in this specification.
MaximumNumberOfTLSCertificationPathValidationPolicies	Indicates the maximum number of certification path validation policies that may be assigned to the TLS server simultaneously

5.4.4 Capability-implied Requirements

Table 45 summarizes for each capability the minimum requirements that a device signaling this capability shall satisfy; it should not be seen as a recommendation.

Table 45: Requirements implied by Capabilities

Capability	Implied Requirements		
MaximumNumberOfPassphr ases	If greater than zero, the following commands shall be supported: • UploadPassphrase		
	GetAllPassphrases		
	DeletePassphrase		
	If greater than zero, the device shall support passphrases that consist of characters from the ASCII character set and that have a length of up to 40 characters.		
MaximumNumberOfKeys	If greater than zero, then the following commands shall be supported:		
	GetKeyStatus		
	GetAllKeys		
	• DeleteKey		
MaximumNumberOfCertifica tes	If greater than zero, then MaximumNumberOfKeys>0 shall hold.		
MaximumNumberOfCertifica tionPaths	If greater than zero, MaximumNumberOfCertificates>=2 shall hold.		
RSAKeyPairGeneration	If true, the following commands shall be supported:		
	CreateRSAKeyPair		
	If true, the list of supported RSA key lengths as indicated by the RSAKeyLenghts capability shall not be empty.		
	If true, MaximumNumberOfKeys>0 shall hold.		
PKCS8RSAKeyPairUpload	If true, the following commands shall be supported:		
	UploadKeyPairInPKCS8		
	If true, MaximumNumberOfPassphrases >0 shall hold.		
	If true, MaximumNumberOfKeys > 0 shall hold.		
	If true, the list of supported RSA key lengths as indicated by the RSAKeyLenghts capability shall not be empty.		
	If true, the list of supported password-based encryption algorithms as indicated by the PasswordBasedEncryptionAlgorithms capability shall contain at		

	Locat the algorithm showlith SHAAs de KovTriple DES CDC		
	least the algorithm pbeWithSHAAnd3-KeyTripleDES-CBC.		
PKCS12CertificateWithRSA	If true, the following commands shall be supported:		
PrivateKeyUpload	UploadCertificateWithPrivateKeyInPKCS12		
	GetCertificate		
	GetAllCertificates		
	DeleteCertificate		
	GetCertificationPath		
	GetAllCertificationPaths		
	DeleteCertificationPath		
	If true, MaximumNumberOfPassphrases >0 shall hold.		
	If true, MaximumNumberOfKeys >=2 shall hold.		
	If true, MaximumNumberOfCertificates >=2 shall hold.		
	If true, MaximumNumberOfCertificattionPaths >0 shall hold.		
	If true, the list of supported RSA key lengths as indicated by the RSAKeyLenghts capability shall not be empty.		
	If true, the list of supported password-based encryption algorithms as indicated by the PasswordBasedEncryptionAlgorithms capability shall contain at least the algorithm pbeWithSHAAnd3-KeyTripleDES-CBC.		
	If true, the list of supported password-based MAC algorithms as indicated by the PasswordBasedMACAlgorithms capability shall contain at least the algorithm hmacWithSHA256.		
	If true, the list of supported X.509 versions as indicated by the X.509Versions capability shall contain at least the value 3.		
	If true, the list of supported signature algorithms as indicated by the SignatureAlgorithms capability shall contain at least the algorithms sha1-WithRSAEncryption and sha256WithRSAEncryption.		
PKCS10ExternalCertificationWithRSA	If true, the following operations shall be supported:		
NVIUNKSA	 RSA key pair generation as signaled by the RSAKeyPairGeneration capability or RSA key pair upload as signaled by the PKCS8RSAKeyPairUpload capability or RSA key pair upload as signaled by the PKCS12CertificateWithRSAPrivateKeyUpload capability 		
	Creating a CSR with the CreatePKCS10CSR command.		
	GetCertificate		
	GetAllCertificates		

	D. I. C. 197	
	DeleteCertificate	
	 Uploading the certificate created for the CSR as well as the certificate of the created certificate's signer with the UploadCertificate command. 	
	If true, MaximumNumberOfCertificates>=2 and MaximumNumberOfCertificationPaths>0 shall hold.	
	If true, MaximumNumberOfKeys>=2 shall hold.	
	If true, the list of supported signature algorithms as indicated by the SignatureAlgorithms capability shall contain at least the algorithms sha1-WithRSAEncryption and sha256WithRSAEncryption.	
SelfSignedCertificateCreati	If true, the following commands shall be supported:	
onWithRSA	CreateSelfSignedCertificate	
	GetCertificate	
	GetAllCertificates	
	DeleteCertificate	
	If true, the following operations shall be supported:	
	 RSA key pair generation as signaled by the RSAKeyPairGeneration capability or RSA key pair upload as signaled by the PKCS8RSAKeyPairUpload capability or RSA key pair upload as signaled by the PKCS12CertificateWithRSAPrivateKeyUpload capability 	
	If true, MaximumNumberOfCertificates> 0 shall hold.	
	If true, the list of supported signature algorithms as indicated by the SignatureAlgorithms capability shall contain at least the algorithms sha1-WithRSAEncryption and sha256WithRSAEncryption.	
TLSServerSupported	If not empty, the value 1.0 shall be contained in the list of supported TLS versions.	
	If not empty, PKCS10ExternalCertificationWithRSA shall be true or SelfSignedCertificateCreationWithRSA shall be true.	
	If not empty, the following commands shall be supported:	
	CreateCertificationPath	
	GetCertificationPath	
	GetAllCertificationPaths	
	DeleteCertificationPath	
	AddServerCertificateAssignment	
	RemoveServerCertificateAssignment	

GetAssignedServerCertificates If not empty, MaximumNumberOfCertificationPaths>=2 and MaximumNumberOfTLSCertificationPaths>0 shall hold. TLSServerSupported and PKCS10ExternalCertificationPaths>0 shall hold. TLSServerSupported is non-empty and PKCS10ExternalCertificationWithRSA is true, MaximumNumberOfCertificationPaths If TLSServerSupported is non-empty and PKCS10ExternalCertificationWithRSA is true, MaximumNumberOfCertificationPaths>0 inflationPaths If greater than zero, MaximumNumberOfCertificationPaths>0 inhall hold. X.509Versions If X.509V3 is supported, the device shall support the distinguished name attribute types country, organization, organizational unit, distinguished name qualifier, state or province name, common name, and serial number. MaximumNumberOfCRLs If greater than zero, then the following commands shall be supported • UploadCRL • GetCRL • GetAllCRLs • DeleteCRL MaximumNumberOfCertificationPathsValidationPolicy • GetCertPathValidationPolicy • GetCertPathValidationPolicy If greater than zero, then the following command shall be supported • CreateCertPathValidationPolicy • GetCertPathValidationPolicy • GetAllCertPathValidationPolicy If greater than zero, better than zero, then the following command shall be supported • CreateCertPathValidationPolicy • GetCertPathValidationPolicy • GetCertPathValidationPolicy • GetCertPathValidationPolicy If greater than zero, then the following command shall be true. TLSClientAuthSupported If true, the following commands shall be supported • SetClientAuthenticationRequired • SetClientAuthenticationRequired • AddCertPathValidationPolicyAssignment • ReplaceCertPathValidationPolicyAssignment • ReplaceCertPathValidationPolicyAssignment		ReplaceServerCertificateAssignment	
If not empty, MaximumNumberOfCertificationPaths>=2 and MaximumNumberOfTLSCertificationPaths>0 shall hold. TLSServerSupported and PKCS10ExternalCertification PKCS10ExternalCertificationWithRSA is true, MaximumNumberOfCertificationWithRSA is true, MaximumNumberOfTLSCert If greater than zero, MaximumNumberOfCertificationPaths>0 shall hold. X.509Versions		GetAssignedServerCertificates	
MaximumNumberOfTLSCertificationPaths>0 shall hold. TLSServerSupported and PKCS10ExternalCertification PKCS10ExternalCertificationWithRSA is true, MaximumNumberOfTLSCert ificationPaths MaximumNumberOfTLSCert ificationPaths of shall hold. X.509Versions If greater than zero, MaximumNumberOfCertificationPaths>0 shall hold. X.509Versions If X.509V3 is supported, the device shall support the distinguished name attribute types country, organization, organizational unit, distinguished name qualifier, state or province name, common name, and serial number. MaximumNumberOfCRLs If greater than zero, then the following commands shall be supported • UploadCRL • GetCRL • GetAllCRLs • DeleteCRL MaximumNumberOfCertificationPolicies If greater than zero, then the following command shall be supported • CreateCertPathValidationPolicy • GetCertPathValidationPolicy • GetCertPathValidationPolicy • GetCertPathValidationPolicy • GetAllCertPathValidationPolicy The greater than zero, then the following command shall be supported • CreateCertPathValidationPolicy • GetCertPathValidationPolicy • GetCertPathValidationPolicy • GetCertPathValidationPolicy • GetCertPathValidationPolicy • GetCertPathValidationPolicy • SetSignedCertificateCreationWithRSA shall be true. TLSClientAuthSupported • SetClientAuthenticationRequired • SetClientAuthenticationRequired • AddCertPathValidationPolicyAssignment • RemoveCertPathValidationPolicyAssignment			
PKCS10ExternalCertification NWithRSA MaximumNumberOfTLSCert If greater than zero, MaximumNumberOfCertificationPaths>0 shall hold. X.509Versions If X.509v3 is supported, the device shall support the distinguished name attribute types country, organization, organizational unit, distinguished name qualifier, state or province name, common name, and serial number. MaximumNumberOfCerts If greater than zero, then the following commands shall be supported • UploadCRL • GetCRL • GetAllCRLs • DeleteCRL MaximumNumberOfCertifica tionPathValidationPolicies If greater than zero, then the following command shall be supported • CreateCertPathValidationPolicy • GetCertPathValidationPolicy • GetAllCertPathValidationPolicy • GetAllCertPathValidationPolicy If greater than zero, then the following command shall be supported • CreateCertPathValidationPolicy • GetCertPathValidationPolicy • GetAllCertPathValidationPolicy If greater than zero, then the following command shall be supported • CreateCertPathValidationPolicy • GetCertPathValidationPolicy • GetCertPathValidationPolicy If greater than zero, then the following command shall be supported • CreateCertPathValidationPolicy • GetCertPathValidationPolicy • GetClientAuthSupported If greater than zero, then the following command shall be supported • CreateCertPathValidationPolicy • GetClientAuthenticationRequired • SetClientAuthenticationRequired • AddCertPathValidationPolicyAssignment • RemoveCertPathValidationPolicyAssignment			
ificationPaths shall hold. X.509Versions If X.509v3 is supported, the device shall support the distinguished name attribute types country, organization organizational unit, distinguished name qualifier, state or province name, common name, and serial number. MaximumNumberOfCRLs If greater than zero, then the following commands shall be supported • UploadCRL • GetCRL • GetAllCRLs • DeleteCRL MaximumNumberOfCertifica tionPathValidationPolicies • CreateCertPathValidationPolicy • GetCertPathValidationPolicy • GetAllCertPathValidationPolicy • GetAllCertPathValidationPolicy If greater than zero, present than zero, be supported • CreateCertPathValidationPolicy • GetAllCertPathValidationPolicy If greater than zero, present than zero, then the following command shall be supported than zero, present than zero, present than zero, then the following command shall be supported to the distribution shall be true. TLSClientAuthSupported than zero, then the following commands shall be supported to the distribution sha	PKCS10ExternalCertificatio	PKCS10ExternalCertificationWithRSA is true,	
distinguished name attribute types country, organization, organizational unit, distinguished name qualifier, state or province name, common name, and serial number. MaximumNumberOfCRLs If greater than zero, then the following commands shall be supported • UploadCRL • GetCRL • GetCRL • GetAllCRLs • DeleteCRL MaximumNumberOfCertifica tionPathValidationPolicies If greater than zero, then the following command shall be supported • CreateCertPathValidationPolicy • GetCertPathValidationPolicy • GetCertPathValidationPolicy • GetAllCertPathValidationPolicy If greater than zero, then the following command shall be supported • CreateCertPathValidationPolicy • GetCertPathValidationPolicy • GetCertPathValidationPolicy If greater than zero, proceed than zero		•	
supported • UploadCRL • GetCRL • GetCRL • GetAllCRLs • DeleteCRL MaximumNumberOfCertifica tionPathValidationPolicies • CreateCertPathValidationPolicy • GetCertPathValidationPolicies • DeleteCrtPathValidationPolicies • DeleteCertPathValidationPolicy • GetAllCertPathValidationPolicy • GetAllCertPathValidationPolicy If greater than zero, PKCS12CertificateWithRSAPrivateKeyUpload, PKCS12CertificateWithRSAPrivateKeyUpload, PKCS10ExternalCertificationWithRSA or SelfSignedCertificateCreationWithRSA shall be true. TLSClientAuthSupported If true, the following commands shall be supported • SetClientAuthenticationRequired • GetClientAuthenticationRequired • AddCertPathValidationPolicyAssignment • RemoveCertPathValidationPolicyAssignment	X.509Versions	distinguished name attribute types country, organization, organizational unit, distinguished name qualifier, state or	
GetCRL GetAllCRLs DeleteCRL MaximumNumberOfCertifica tionPathValidationPolicies If greater than zero, then the following command shall be supported CreateCertPathValidationPolicy GetCertPathValidationPolicy GetAllCertPathValidationPolicy GetAllCertPathValidationPolicy If greater than zero, PKCS12CertificateWithRSAPrivateKeyUpload, PKCS10ExternalCertificationWithRSA or SelfSignedCertificateCreationWithRSA shall be true. TLSClientAuthSupported If true, the following commands shall be supported SetClientAuthenticationRequired GetClientAuthenticationRequired AddCertPathValidationPolicyAssignment RemoveCertPathValidationPolicyAssignment	MaximumNumberOfCRLs		
GetAllCRLs DeleteCRL MaximumNumberOfCertifica tionPathValidationPolicies If greater than zero, then the following command shall be supported CreateCertPathValidationPolicy GetCertPathValidationPolicy GetAllCertPathValidationPolicies DeleteCertPathValidationPolicy If greater than zero, PKCS12CertificateWithRSAPrivateKeyUpload, PKCS10ExternalCertificationWithRSA or SelfSignedCertificateCreationWithRSA shall be true. TLSClientAuthSupported If true, the following commands shall be supported SetClientAuthenticationRequired GetClientAuthenticationRequired AddCertPathValidationPolicyAssignment RemoveCertPathValidationPolicyAssignment		UploadCRL	
MaximumNumberOfCertifica tionPathValidationPolicies If greater than zero, then the following command shall be supported • CreateCertPathValidationPolicy • GetCertPathValidationPolicies • DeleteCertPathValidationPolicies • DeleteCertPathValidationPolicy If greater than zero, PKCS12CertificateWithRSAPrivateKeyUpload, PKCS10ExternalCertificationWithRSA or SelfSignedCertificateCreationWithRSA shall be true. TLSClientAuthSupported If true, the following commands shall be supported • SetClientAuthenticationRequired • GetClientAuthenticationRequired • AddCertPathValidationPolicyAssignment • RemoveCertPathValidationPolicyAssignment		GetCRL	
MaximumNumberOfCertifica tionPathValidationPolicies If greater than zero, then the following command shall be supported • CreateCertPathValidationPolicy • GetCertPathValidationPolicies • DeleteCertPathValidationPolicies • DeleteCertPathValidationPolicy If greater than zero, PKCS12CertificateWithRSAPrivateKeyUpload, PKCS10ExternalCertificationWithRSA or SelfSignedCertificateCreationWithRSA shall be true. TLSClientAuthSupported If true, the following commands shall be supported • SetClientAuthenticationRequired • GetClientAuthenticationRequired • AddCertPathValidationPolicyAssignment • RemoveCertPathValidationPolicyAssignment		GetAllCRLs	
MaximumNumberOfCertifica tionPathValidationPolicies If greater than zero, then the following command shall be supported • CreateCertPathValidationPolicy • GetCertPathValidationPolicies • DeleteCertPathValidationPolicies • DeleteCertPathValidationPolicy If greater than zero, PKCS12CertificateWithRSAPrivateKeyUpload, PKCS10ExternalCertificationWithRSA or SelfSignedCertificateCreationWithRSA shall be true. TLSClientAuthSupported If true, the following commands shall be supported • SetClientAuthenticationRequired • GetClientAuthenticationRequired • AddCertPathValidationPolicyAssignment • RemoveCertPathValidationPolicyAssignment			
tionPathValidationPolicies supported CreateCertPathValidationPolicy GetCertPathValidationPolicies DeleteCertPathValidationPolicies DeleteCertPathValidationPolicy If greater than zero, PKCS12CertificateWithRSAPrivateKeyUpload, PKCS10ExternalCertificationWithRSA or SelfSignedCertificateCreationWithRSA shall be true. TLSClientAuthSupported If true, the following commands shall be supported SetClientAuthenticationRequired GetClientAuthenticationRequired AddCertPathValidationPolicyAssignment RemoveCertPathValidationPolicyAssignment			
GetCertPathValidationPolicy GetAllCertPathValidationPolicies DeleteCertPathValidationPolicy If greater than zero, PKCS12CertificateWithRSAPrivateKeyUpload, PKCS10ExternalCertificationWithRSA or SelfSignedCertificateCreationWithRSA shall be true. TLSClientAuthSupported If true, the following commands shall be supported SetClientAuthenticationRequired GetClientAuthenticationRequired AddCertPathValidationPolicyAssignment RemoveCertPathValidationPolicyAssignment			
GetAllCertPathValidationPolicies DeleteCertPathValidationPolicy If greater than zero, PKCS12CertificateWithRSAPrivateKeyUpload, PKCS10ExternalCertificationWithRSA or SelfSignedCertificateCreationWithRSA shall be true. TLSClientAuthSupported If true, the following commands shall be supported SetClientAuthenticationRequired GetClientAuthenticationRequired AddCertPathValidationPolicyAssignment RemoveCertPathValidationPolicyAssignment		CreateCertPathValidationPolicy	
DeleteCertPathValidationPolicy If greater than zero, PKCS12CertificateWithRSAPrivateKeyUpload, PKCS10ExternalCertificationWithRSA or SelfSignedCertificateCreationWithRSA shall be true. TLSClientAuthSupported If true, the following commands shall be supported • SetClientAuthenticationRequired • GetClientAuthenticationRequired • AddCertPathValidationPolicyAssignment • RemoveCertPathValidationPolicyAssignment		GetCertPathValidationPolicy	
If greater than zero, PKCS12CertificateWithRSAPrivateKeyUpload, PKCS10ExternalCertificationWithRSA or SelfSignedCertificateCreationWithRSA shall be true. TLSClientAuthSupported If true, the following commands shall be supported • SetClientAuthenticationRequired • GetClientAuthenticationRequired • AddCertPathValidationPolicyAssignment • RemoveCertPathValidationPolicyAssignment		GetAllCertPathValidationPolicies	
PKCS12CertificateWithRSAPrivateKeyUpload, PKCS10ExternalCertificationWithRSA or SelfSignedCertificateCreationWithRSA shall be true. TLSClientAuthSupported If true, the following commands shall be supported • SetClientAuthenticationRequired • GetClientAuthenticationRequired • AddCertPathValidationPolicyAssignment • RemoveCertPathValidationPolicyAssignment		 DeleteCertPathValidationPolicy 	
 SetClientAuthenticationRequired GetClientAuthenticationRequired AddCertPathValidationPolicyAssignment RemoveCertPathValidationPolicyAssignment 		PKCS12CertificateWithRSAPrivateKeyUpload, PKCS10ExternalCertificationWithRSA or	
 GetClientAuthenticationRequired AddCertPathValidationPolicyAssignment RemoveCertPathValidationPolicyAssignment 	TLSClientAuthSupported	If true, the following commands shall be supported	
AddCertPathValidationPolicyAssignment RemoveCertPathValidationPolicyAssignment		SetClientAuthenticationRequired	
RemoveCertPathValidationPolicyAssignment		GetClientAuthenticationRequired	
		AddCertPathValidationPolicyAssignment	
		RemoveCertPathValidationPolicyAssignment	
		, ,	
GetAssignedCertPathValidationPolicies			

	If true, TLSServerSupported shall not be empty.	
	If true, MaximumNumberOfCertificationPathValidationPolicies>=2 and MaximumNumberOfTLSCertificationPathValidationPolicies>0 shall hold.	
	If true, MaximumNumberOfCRLs>0 shall hold.	
	If true, the device shall support	
	 validating certification paths containing X.509v3 certificates that are signed with signatures of type sha1- WithRSAEncryption or with sha256WithRSAEncryption 	
	 processing X.509 CRLs that are compliant to the CRL profile defined in [RFC 5280], Sect. 5 and that 	
	o are signed with signatures of type sha1- WithRSAEncryption or sha256WithRSAEncryption and	
	 are complete direct CRLs as defined in [RFC 5280] that that are signed with the same signature key as the signature key that the CA uses to sign issued certificates 	
MaximumNumberOfTLSCert ificationPathValidationPolici es	If greater than zero, MaximumNumberOfCertificationPathValidationPolicies >0 shall hold.	

5.5 Events

5.5.1 Key Status

A device that indicates support for key handling via the MaximumNumberOfKeys capability shall provide information about key status changes through key status events.

A device shall include an OldStatus value unless NewStatus is generating.

5.6 Service specific data types

The service specific data types are defined in advancedsecurity.wsdl.

5.7 Service specific fault codes

The table below lists the advanced security service specific fault codes. Additionally, each command can also generate a generic fault as defined in the [ONVIF Core specification].

Table 46: Advanced security service specific fault codes

env:Sender ter:InvalidArgVal ter:KeyID mot appropriate	Fault Code	Parent Subcode	Fault Reason	Description
ter:KeyID appropriate ter:InvalidArgVal ter:InvalidKeyType env:Receiver env:Receiver env:Receiver env:Sender ter:Action ter:KeyDeletionFailed env:Sender ter:Action ter:CSRCreationFailed env:Sender ter:InvalidArgVal ter:InvalidArgVal ter:InvalidArgVal env:Sender env:Sender env:Sender env:Sender env:Sender env:Sender ter:InvalidArgVal ter:InvalidAttribute env:Sender ter:InvalidArgVal ter:InvalidAttribute env:Receiver ter:Action ter:CertificateCreationFailed env:Receiver ter:Action ter:CertificateCreationFailed env:Receiver ter:Action ter:CertificateCreationFailed ter:InvalidArgVal ter:InvalidAr		Subcode		
env:Sender ter:InvalidArgVal ter:InvalidArgVal ter:InvalidKeyType ter:Action ter:CSRCreationFailed ter:InvalidArgVal ter:Action ter:CertificateCreationFailed ter:Action ter:CertificateCreationFailed ter:Action ter:CertificateCreationFailed ter:InvalidArgVal ter:Action ter:Ac	env:Sender	ter:InvalidArgVal	KeyID not	No key is stored under the
ter:InvalidKeyType env:Receiver env:Receiver env:Receiver env:Sender env:Receiver ter:Action ter:CortificateCreationFailed env:Receiver env:Sender env:Receiver env:Sender env:Receiver ter:Action ter:CortificateCreationFailed env:Sender env:Sender env:Sender env:Sender env:Receiver ter:Action ter:CortificateCreationFailed env:Receiver ter:Action ter:MaximumNumberOfCertificateSreached env:Sender ter:InvalidArgVal ter:InvalidArgVal ter:InvalidArgVal ter:InvalidArgVal ter:InvalidArgVal ter:InvalidArgVal ter:NaximumNumberOfCertificateSreached env:Sender ter:Sender ter:Sender ter:Sender ter:Sender ter:Sender ter:Sender ter:Sender ter:Action ter:CortificateCreationFailed ter:InvalidArgVal ter:Inv		ter:KeyID		requested KeyID.
ter:InvalidKeyType env:Receiver ter:Action ter:KeyDeletionFailed env:Receiver ter:Action ter:CSRCreationFailed env:Sender env:Sender env:Sender env:Sender ter:InvalidArgVal ter:InvalidArgival ter:InvalidArgVal ter:InvalidArgival	env:Sender	_	Kev type invalid	
ter:KeyDeletionFailed failed. env:Receiver ter:Action ter:CSRCreationFailed ter:CSRCreationFailed conv:Sender ter:InvalidArgVal ter:InvalidDateTime ter:Action ter:CertificateCreationFailed ter:CertificateCreationFailed ter:MaximumNumberOfCertificateSeached ter:MaximumNumberOfCertificateSeached ter:InvalidArgVal ter:InvalidArgVal ter:InvalidArgVal ter:Action ter:CertificateCreationFailed ter:MaximumNumberOfCertificateSeached ter:InvalidArgVal ter:InvalidArgVal ter:InvalidArgVal ter:MaximumNumberOfCertificateSeached ter:MaximumNumberOfCertificateSeached ter:InvalidArgVal ter:InvalidArgVal ter:InvalidArgVal ter:InvalidArgVal ter:InvalidArgVal ter:InvalidArgVal ter:InvalidArgVal ter:InvalidArgVal ter:MaximumNumberOfCertificateSeached ter:MaximumNumberOfCertificateSeached ter:InvalidArgVal ter:Inv		ter:InvalidKeyType	.,,,,	of an invalid type.
ter:KeyDeletionFailed failed. requested keyID failed. env:Receiver ter:CSRCreationFailed CSR env:Sender ter:InvalidArgVal ter:UnsupportedSignatureAlgo rithm not supported signature algorithm not supported by the device. env:Sender ter:InvalidArgVal ter:InvalidDateTime ter:CertificateCreationFailed ter:MaximumNumberOfCertificatesReached ter:MaximumNumberOfCertificates reached ter:InvalidArgVal ter:InvalidArgVal ter:InvalidArgVal ter:InvalidArgVal ter:InvalidArgVal ter:InvalidArgVal ter:InvalidArgVal ter:MaximumNumberOfCertificates reached ter:MaximumNumberOfCertificates reached ter:MaximumNumberOfCertificates reached ter:InvalidArgVal ter:InvalidArgV	env:Receiver		Deletion of a key	
ter:CSRCreationFailed Env:Sender ter:InvalidArgVal ter:UnsupportedSignatureAlgo rithm env:Sender ter:InvalidArgVal ter:In		ter:KeyDeletionFailed		requested KeyID failed.
ter:CSRCreationFailed CSR PRCS#10 certification request failed. env:Sender ter:InvalidArgVal ter:UnsupportedSignatureAlgorithm not supported algorithm is not supported by the device. env:Sender ter:InvalidArgVal ter:KeySignatureAlgorithmMis match ter:InvalidArgVal ter:InvalidDateTime ter:Action ter:CertificateCreationFailed ter:MaximumNumberOfCertificateSeached ter:InvalidArgVal ter:In	env:Receiver		Failure to create a	
ter:UnsupportedSignatureAlgorithm not supported rithm ter:InvalidArgVal ter:InvalidDateTime ter:Action ter:CertificateCreationFailed ter:GertificateCreationFailed ter:InvalidArgVal ter:InvalidArgVal ter:InvalidArgVal ter:InvalidArgVal ter:Action ter:GertificateCreationFailed ter:Action ter:MaximumNumberOfCertific catesReached ter:UnsupportedX509Version ter:UnsupportedX509Version ter:Sender ter:InvalidArgVal ter:InvalidArgVal ter:X509VersionExtensionsMismatch Extensions not supported Extensions not supported visupported v		ter:CSRCreationFailed		
ter:UnsupportedSignatureAlgorithm ter:KeySignatureAlgorithmMismatch env:Sender ter:InvalidArgVal ter:InvalidDateTime env:Receiver ter:Action ter:CertificateCreationFailed ter:MaximumNumberOfCertific catesReached ter:UnsupportedX509Version env:Sender ter:InvalidArgVal ter:InvalidArgVal ter:InvalidArgVal ter:Action ter:CertificateCreationFailed ter:InvalidArgVal ter:InvalidArgVal ter:InvalidArgVal ter:InvalidArgVal ter:Sender ter:InvalidArgVal ter:Invali	env:Sender		Signature algorithm	
ter:KeySignatureAlgorithmMis match env:Sender ter:InvalidArgVal ter:InvalidKeyStatus env:Sender ter:InvalidArgVal ter:InvalidDateTime env:Receiver ter:Action ter:CertificateCreationFailed ter:MaximumNumberOfCertificateSeached ter:InvalidArgVal ter:InvalidArgVal ter:MaximumNumberOfCertificates reached ter:Sender ter:InvalidArgVal ter:InvalidArgVal ter:InvalidArgVal ter:MaximumNumberOfCertificates reached ter:Sender ter:InvalidArgVal ter:X509VersionExtensionsMismatch Extensions not supported The request contains extensions not supported by the A:509 version soupported by the X:509 version specified in the request.				
ter:KeySignatureAlgorithmMis match env:Sender ter:InvalidArgVal ter:InvalidKeyStatus KeyStatus invalid ter:InvalidKeyStatus KeyStatus invalid The key with the requested KeyID has an inappropriate status. Subject invalid The specified subject is invalid or incomplete. env:Sender ter:InvalidArgVal ter:InvalidArgVal ter:InvalidArgVal ter:InvalidArgVal ter:InvalidArgVal ter:InvalidDateTime env:Receiver ter:Action ter:CertificateCreationFailed ter:MaximumNumberOfCertificateSeached ter:UnsupportedX509Version env:Sender ter:InvalidArgVal ter:InvalidArgVal ter:InvalidArgVal ter:Sender ter:Sender ter:Sender ter:InvalidArgVal ter:	env:Sender		Mismatch of key and	
ter:InvalidKeyStatus ter:InvalidArgVal ter:InvalidDateTime env:Receiver ter:Action ter:CertificateCreationFailed ter:MaximumNumberOfCertificateSeached ter:InvalidArgVal ter:InvalidArgVal ter:MaximumNumberOfCertificates reached ter:Sender ter:InvalidArgVal ter:InvalidArgVal ter:InvalidArgVal ter:InvalidArgVal ter:InvalidArgVal ter:Sender ter:InvalidArgVal ter:Inval		, ,		
ter:InvalidKeyStatus env:Sender ter:InvalidArgVal ter:InvalidSubject env:Sender ter:InvalidArgVal ter:InvalidArgVal ter:InvalidArgVal ter:InvalidArgVal ter:InvalidArgVal ter:InvalidArgVal ter:InvalidDateTime env:Receiver env:Receiver ter:Action ter:CertificateCreationFailed ter:MaximumNumberOfCertificateSender ter:Sender ter:InvalidArgVal ter:UnsupportedX509Version ter:InvalidArgVal ter:InvalidArgVal ter:Sender ter:Sender ter:InvalidArgVal ter:InvalidArgVal ter:Sender ter:InvalidArgVal ter:InvalidArgVal ter:UnsupportedX509Version ter:InvalidArgVal t	env:Sender		KevStatus invalid	
ter:InvalidSubject env:Sender ter:InvalidArgVal ter:InvalidArgVal ter:InvalidArgVal env:Sender ter:InvalidArgVal ter:InvalidArgVal ter:InvalidDateTime env:Receiver ter:Action ter:CertificateCreationFailed ter:MaximumNumberOfCertificateSeached ter:UnsupportedX509Version env:Sender ter:InvalidArgVal ter:InvalidArgVal ter:NavimumNumberOfCertificates reached ter:UnsupportedX509Version ter:X509VersionExtensionsMismatch subject invalid invalid or incomplete. The specified attribute is invalid or incomplete. The specified dateTime is invalid. The generation of a certificate failed. The device does not have enough storage space to store the certificate to be created. The specified X.509 version is not supported by the device. The request contains extensions that are not supported by the X.509 version specified in the request.		•		status.
env:Sender ter:InvalidArgVal ter:InvalidArgVal ter:InvalidArgVal ter:InvalidArgVal ter:InvalidArgVal ter:InvalidDateTime ter:CertificateCreationFailed ter:MaximumNumberOfCertificateSeached ter:UnsupportedX509Version ter:Unsupported ter:Nospecified attribute is invalid invalid. The specified ateTime is invalid. The specified dateTime is invalid. Certificate creation failed. The generation of a certificate failed. The generation of a certificate failed. The device does not have enough storage space to store the certificate to be created. The specified X:509 version is not supported by the device. Extensions not supported by the device. The request contains extensions that are not supported by the X:509 version specified in the request.	env:Sender		Subject invalid	
ter:InvalidAttribute invalid invalid or incomplete. env:Sender ter:InvalidArgVal ter:InvalidDateTime invalid ter:InvalidDateTime invalid ter:InvalidDateTime invalid ter:CertificateCreationFailed ter:CertificateCreationFailed ter:MaximumNumberOfCertificateSreached ter:UnsupportedX509Version ter:UnsupportedX509Version ter:X509VersionExtensionsMismatch Attribute invalid invalid invalid or incomplete. The specified dateTime is invalid. Certificate creation failed. The generation of a certificate failed. The device does not have enough storage space to store the certificate to be created. The specified X.509 version is not supported by the device. The specified X.509 version is not supported by the device. The request contains extensions that are not supported by the X.509 version specified in the request.	0	-		·
env:Sender ter:InvalidArgVal ter:InvalidDateTime ter:CertificateCreationFailed ter:CertificateCreationFailed ter:MaximumNumberOfCertificateSeached ter:UnsupportedX509Version ter:Centificate Seached ter:Nation ter:UnsupportedX509Version ter:Centificate Seached ter:Nation ter:UnsupportedX509Version ter:Nation ter:Nation ter:UnsupportedX509Version ter:Nation ter:UnsupportedX509Version ter:UnsupportedX509Version ter:Nation ter:Nation ter:UnsupportedX509Version ter:Nation ter:UnsupportedX509Version ter:Nation ter:Nat	env:Sender	ū	Attribute invalid	
ter:InvalidDateTime ter:Action ter:CertificateCreationFailed env:Receiver ter:Action ter:Action ter:Action ter:Action ter:Action ter:MaximumNumberOfCertificateSReached ter:InvalidArgVal ter:UnsupportedX509Version ter:InvalidArgVal ter:Sender ter:InvalidArgVal ter:InvalidArgVal ter:Sender ter:InvalidArgVal ter:Sender ter:InvalidArgVal ter:Sender ter:InvalidArgVal ter:VnsupportedX509Version ter:InvalidArgVal ter:NogoversionExtensionsMismatch ter:Mosoversion invalid Certificate creation failed. Maximum number of certificate version store the certificate to be created. The specified X.509 version is not supported by the device. The request contains extensions that are not supported by the X.509 version specified in the request.	any:Sandar			•
env:Receiver ter:Action Certificate creation failed. The generation of a certificate failed. env:Receiver ter:Action Maximum number of certificates reached The device does not have enough storage space to store the certificate to be created. ter:Sender ter:InvalidArgVal X509 version not supported The specified X.509 version is not supported by the device. env:Sender ter:InvalidArgVal Extensions not supported The request contains extensions that are not supported by the X.509 version specified in the request.	env.Sender		dateTime invalid	
ter:CertificateCreationFailed failed. env:Receiver ter:Action ter:MaximumNumberOfCertificates reached ter:InvalidArgVal ter:UnsupportedX509Version ter:Nsender ter:Nsender ter:Nsender ter:Nsender ter:InvalidArgVal ter:UnsupportedX509Version ter:Nsender ter:N	env:Receiver		0 1111 1	The generation of a certificate
ter:MaximumNumberOfCertificates reached ter:MaximumNumberOfCertificates reached ter:Sender ter:InvalidArgVal ter:UnsupportedX509Version ter:InvalidArgVal ter:InvalidArgVal ter:X509VersionExtensionsMismatch ter:X509VersionExtensionsMismatch ter:Maximum number of certificates reached store the certificate to be created. The specified X.509 version is not supported by the device. The request contains extensions that are not supported by the X.509 version specified in the request.				
ter:MaximumNumberOfCertificates reached certificates reached storage space to store the certificate to be created. ter:Sender ter:InvalidArgVal ter:UnsupportedX509Version ter:UnsupportedX509Version ter:Nosender ter:InvalidArgVal ter:X509VersionExtensionsMi smatch ter:X509VersionExtensionsMi smatch ter:X509VersionExtensionsMi smatch ter:X509VersionExtensionsMi smatch ter:X509VersionExtensionsMi supported ter:	env:Receiver	ter:Action	Maximum number of	The device does not have
ter:Sender ter:InvalidArgVal				store the certificate to be
ter:UnsupportedX509Version supported not supported by the device. env:Sender ter:InvalidArgVal Extensions not supported supported supported supported supported by the device.	ter:Sender	ter:InvalidArgVal	V500 vorsion not	0.00000
ter:X509VersionExtensionsMi smatch Extensions not supported extensions that are not supported by the X.509 version specified in the request.		ASUS VEISION NOT		
ter:X509VersionExtensionsMi supported supported by the X.509 version specified in the request.	env:Sender	ter:InvalidArgVal	Extensions not	The request contains
				supported by the X.509 version specified in the
env:Receiver ter:Action Maximum number of The Reystore does not have	env:Receiver	ter:Action	Maximum sumbar of	The keystore does not have

	ter: MaximumNumberOfKeysRea ched	keys reached	enough storage space to store the key pair that has to be generated.
env:Sender	ter:InvalidArgVal ter:BadCertificate	Certificate bad	The supplied certificate cannot be processed by the device.
env:Sender	ter:InvalidArgVal ter:UnsupportedPublicKeyAlg orithm	Public key algorithm not supported	The public key algorithm of the public key in the certificate is not supported by the device.
env:Receiver	ter:Action ter:NoMatchingPrivateKey	Matching private key not found.	The keystore does not contain a key pair with a private key that matches the public key in the uploaded certificate.
env:Sender	ter:InvalidArgVal ter:CertificateID	CertificateID not appropriate	No certificate is stored under the requested CertificateID.
env:Receiver	ter:Action ter:CertificateDeletionFailed	Deletion of a certificate failed.	Deleting the certificate with the requested CertificateID failed.
env:Sender	ter:InvalidArgVal ter:ReferenceExists	ReferenceExists	A reference exists for the object that is to be deleted.
env:Sender	ter:InvalidArgVal ter:InvalidCertificationPath	CertificationPath invalid	At least one certificate in the certification path is not correctly signed with the public key in the next certificate in the path.
env:Receiver	ter:Action ter:CertificationPathCreationF ailed	Certification path creation failed.	Creating the certification path failed.
env:Sender	ter:InvalidArgVal ter:CertificationPathID	Certification Path ID invalid	No certification path is stored under the requested certification path ID.
env:Receiver	ter:Action ter:CertificationPathDeletionF ailed	Certification path deletion failed	Deleting the certification path with the requested certification path ID failed.
env:Sender	ter:InvalidArgVal ter:NoPrivateKey	The key pair does not contain a private key.	The key pair that is associated with the first certificate in the certificate chain does not have an associated private key.
env:Receiver	ter:Action ter:MaximumNumberOfCertifi cationPathsReached	Maximum number of certification paths received.	The maximum number of certification paths that may be assigned to the TLS server simultaneously is reached.
env:Sender	ter:InvalidArgVal ter:OldCertificationPathID	Invalid old certification path ID	No certification path under the given old certification path ID is associated with the TLS server.
env:Sender	ter:InvalidArgVal ter:NewCertificationPathID	Invalid new certification path ID	No certification path is stored in the keystore under the given certification path ID.
env:Receiver	ter:Action ter: MaximumNumberOfTLSCertifi cationPathsReached	Maximum number of TLS certification paths reached	The maximum number of certification paths that may be assigned to the TLS server simultaneously is reached.

env:Sender	ter:InvalidArgVal		No passphrase is stored
3111.0011001	ter:PassphraseID	PassphraseID not appropriate	under the requested
	tom doopmacers		PassphraseID.
env:Sender	ter:InvalidArgVal	Invalid PKCS#8 File	The PKCS#8 data structure
	ter:BadPKCS8File		cannot be processed by the device.
env:Sender	ter:InvalidArgVal	Decryption failed	The given data could not be
	ter:DecryptionFailed	71	decrypted.
env:Sender	ter:InvalidArgVal	Public and private	The supplied private key does
	ter:PublicPrivateKeyMismatch	key do not match	not match the supplied public key.
env:Sender	ter:InvalidArgVal	Invalid PKCS#12 File	The PKCS#12 data structure
	ter:BadPKCS12File		cannot be processed by the device.
env:Receiver	ter:Action	Key length not	The specified key length is not
	ter:KeyLength	supported.	supported by the device.
env:Receiver	ter:Action	Maximum number of	The device does not have
	ter:MaximumNumberOfCRLs Reached	CRLs reached	enough storage space to store the CRL to be uploaded.
env:Sender	ter:InvalidArgVal	CPI had	The supplied CRL cannot
	ter:BadCRL	CRL bad	be processed by the device.
env:Sender	ter:InvalidArgVal	CRL ID not	No CDL is stored under the
	ter:CRLID	appropriate	No CRL is stored under the requested CRL ID.
env:Receiver	ter:Action	Maximum number of	The device does not have
	ter:MaximumNumberOfCertP athValidationPoliciesReached	certification path validation policies reached	enough storage space to store the certification path validation policy to be created.
env:Sender	ter:InvalidArgVal	Bad certification path	The specified certification
	ter:CertPathValidationParame ters	validation parameters	path validation parameters are invalid.
env:Sender	ter:InvalidArgVal	Certification path	No certification path validation
	ter:CertPathValidationPolicyID	validation policy ID not appropriate	policy is stored under the requested certification path validation policy ID.
env:Receiver	ter:ActionNotSupported	Enabling client	The device does not support
	ter:EnablingClientAuthenticati onFailed	authentication failed.	TLS client authentication, or TLS client authentication is not configured appropriately.
env:Receiver	ter:Action	Maximum number of	The maximum number of
	ter:MaxinumNumberOfTLSCe rtPathValidationPoliciesReach ed TLS certification path validation policies reached.	TLS certification path validation policies	certification path validation policies that may be assigned to the TLS server simultaneously is reached.
env:Sender	ter:InvalidArgVal	Invalid old	No certification path validation
-	ter:OldCertPathValidationPolicyID	/alidationPoli certification path validation policy ID	policy under the given OldCertPathValidationPolicyl D is associated with the TLS server.

env:Sender	ter:InvalidArgVal	Invalid new	No certification path validation
	ter:NewCertPathValidationPolicyID	certification path validation policy ID	policy under the given NewCertPathValidationPolicyl D is stored in the device's keystore.

6 Security Considerations

This section is informative.

- Faults and their types shall not disclose sensitive information to an attacker that he could not obtain otherwise.
- For interoperability reasons, sha1WithRSAEncryption as specified in [RFC3279] is mandated as default signature algorithm. However, since the security of the SHA-1 algorithm is under question, this specification mandates that a signature algorithm based on SHA-256, particularly sha256WithRSAEncryption as specified in [RFC 4055], be supported in addition.
- Operations with arguments that need protection against eavesdropping or manipulation shall only be executed over sufficiently protected communication channels.
- It is good practice not to use the same key for different purposes. In order to prevent the device from using the same key for different purposes unnoticedly, this specification mandates that all keys in the keystore be distinct.
- Private keys must be protected against disclosure to unauthorized parties. If a private
 key is uploaded in an encrypted PKCS#8 or PKCS#12 structure, the passphrase that
 is used to encrypt the structure must be uploaded to the device over a communication
 channel that is protected against eavesdropping in order to preserve the confidentiality
 of the private key. Moreover, the confidentiality of the uploaded private key depends
 on the strength of the encryption passphrase. It is therefore strongly recommended to
 use random passwords with sufficient length.
- In general, externally generated keys must be regarded less trustworthy than keys that
 are generated by the device because the probability of being disclosed to an attacker
 is higher for an externally generated key than for an internally generated key. A client
 may determine whether a key was generated by the device from the
 externallyGenerated attribute of the key.
- While new specifications should be based on [PKCS#5 v2.0] or higher, adoption of this standard is still limited. Therefore, this specification intends to balance security and interoperability by mandating cryptographic algorithms based on [PKCS#5 v1.5] as interoperability baseline while strongly encouraging the use of [PKCS#5 v2.0] or higher. Future versions of this specification or specifications referring to this specification may mandate additional cryptographic algorithms.
- Although PKCS#8 [RFC 5208] is widely used for exchanging cryptographic keys, this
 specification is based on the successor standard [RFC 5958], particularly in order to
 incorporate both private key and public key in the same data structure.
- The default certification path validation policy is designed as a permissive interoperability baseline based on the certification path validation algorithm defined in [RFC 5280].
- CRLs can be expected to be available from virtually any CA as a source of revocation information. The benefit of OCSP [RFC 6960] as a means to obtain revocation information is increasingly under question, since a man-in-the-middle attacker blocking OCSP traffic combined with a permissive validator that silently accepts certificates for

which no revocation is available limits the effective security gain of using OCSP. Therefore, this specification mandates support for CRLs as interoperability baseline and leaves other revocation information sources to future versions.

- Devices may be required to use different trust anchors for different security features. Therefore, trust in a certificate is indicated as part of a certification path validation policy rather than globally, e.g., with an attribute of the X509Certificate data type.
- [RFC 5280], Sect. 6.1.4 (k) mandates that every certificate in a certification path except for the end entity certificate must be verified to be a CA certificate. For X.509 version 3 certificates, this is verified through the CA attribute in the basic constraints extension. For X.509 version 1 and 2 certificates, this information must be supplied by out-of-band mechanisms. Within the scope of this specification, the only means to obtain this information is the trust anchor information contained in the certification path validation algorithm. Therefore, the default certification path validation policy mandates that the certification path validation algorithm defined in Sect. 4.2.4 consider all certificates that are not marked as trust anchor as non-CA certificates.

7 Design Rationale

This section is informative.

7.1 General Design Goals

The Advanced Security Service is designed for modularity and extensibility. Therefore, each security feature is encapsulated in a separate port type within the service. Later revisions of this specification may add port types to enhance the Advanced Security Service by additional security features.

Within a security feature, capabilities indicate support for sub-features and configuration options. Later revisions of this specification may add additional sub-features to existing features and identify them by additional capabilities.

Port types and capabilities enable devices to support well-defined subsets of this specification and to communicate this information to clients effectively.

7.2 Keystore

The keystore design assumes that passphrases are chosen by clients. Therefore, an operation for retrieving passphrases from a device is deliberately omitted. If client loses a previously uploaded passphrase, the client should create a new passphrase, upload the new passphrase to the device, and delete the old passphrase from the device.

This specification deliberately deviates from the terminology in PKCS#8 and PKCS#12 by using the term 'passphrase' instead of 'password' in order to avoid confusion with the password that is assigned to ONVIF device users and the corresponding API in the ONVIF Device Management Service.

The keystore design is based on the rationale that an RSA key pair is a special type of key pair and a key pair is a special type of key. Therefore, key-related operations in the keystore deliberately refer to the most generic possible type in this hierarchy. For example, the DeleteKey operation (see Sect. 5.2.6.2.6) refers to a key instead of a key pair or even an RSAKeyPair because it is applicable to all keys. On the other hand, the GetPrivateKeyStatus command refers to a key pair instead of a key, since this command is not meaningful for a key that is not a key pair, e.g., a symmetric key.

While this revision of the keystore specification only supports RSA key pairs as key pairs, later revisions of this specification may add other types of key pairs or symmetric keys as special types of keys.

Some interactions with the keystore, e.g., retrieving the private key for a public key that is contained in a certificate, are required device-internally, but need not be accessible to clients

and may even, as in the above example, imply a security risk when made available outside the device. Such operations are therefore deliberately omitted from this specification.

The certificate-based client authentication specification intends to balance security concerns, interoperability, and implementation effort in order to facilitate adoption. Therefore, the certification path validation algorithm defined in [RFC 5280] serves as interoperability baseline. The parameter values in the default certification path validation policy have been selected such that widely used implementations of the certification path validation algorithm can be used in their default configurations as much as permitted by the objective to provide an acceptable security baseline.

At the same time, more fine grained customization of the default certification path validation behavior in future versions of this specification is enabled by an extensible CertValidationPolicyParameters data type and capabilities that indicate which configuration options a device supports. As an example, checking for the TLS WWW client authentication key usage extension in client certificates is included in this specification, which can be implemented with moderate effort on the device side (e.g., with the OpenSSL option –purpose sslclient). Customization options for other parameters of the certification path validation algorithm are deliberately left to future versions of this specification in order to limit the required initial implementation effort.

In order to facilitate future extensions of this specification, the number of certification path validation policies that may be assigned to the TLS server simultaneously is not limited, but the certification path validation behavior is unspecified if more than one policy is assigned to the TLS server at the same time. Therefore, devices implementing this specification should limit the number of simultaneously assigned policies to one.

7.3 TLS Server

This revision of the Advanced Security Service Specification allows to manage assignments of certification paths to the TLS server on a device. It is permitted that a TLS server presents different certification paths to different clients, therefore more than one certification path may be assigned simultaneously to the TLS server to use as a server certificate.

All other configuration of the TLS server on a device is outside the scope of this specification revision and may be addressed by later revisions of this document.

Annex A. Revision History

Rev.	Date	Editor	Changes
1.0	Aug - 2013	Dirk Stegemann	Initial version
1.0.1	Dec - 2013	Michio Hirai, Dirk Stegemann	Change Request 1219, 1220 1222, 1267, 1271, 1272, 1277
1.0.2	June - 2014	Dirk Stegemann, Stefan Andersson	Change Request 1268, 1276, 1349, 1350, 1351, 1352, 1376, 1377, 1378, 1379, 1380, 1381, 1382, 1390
1.1	Dec - 2014	Dirk Stegemann	Change Request 1528, 1529, 1530, 1531, 1532, 1533, 1534, 1535, 1536, 1543, 1554
1.2	Jun - 2015	Dirk Stegemann	Change Request 1552, 1555, 1565, 1580, 1583, 1590, 1615, 1616, 1617, 1618, 1619 Added certificate-based client authentication